Mi'kmaq Office Furniture - ergoCentric SA Seating Price List

PSIB Supply Arrangement SA# E60PQ-120001-/060/PQ





General Inquiries:

Terry Hickey

1-877-933-8566 ext. 3

info@mikmaqofficefurniture.ca

Website: www.mikmaqofficefurniture.ca

Supplier's Official Language: English

Payment by Visa or Mastercard: Accepted

Supplier's Work Coverage: National



Table of Contents

Off	entric Hybrid™ and airCentric™ 2 and 2S warrantyfice lifetime warranty ecialty seating warranty	6
	ow to use this price book	
ergo	oCentric office seating	
l air air ge eC Sat	entric Hybrid™ Series Upholstered Backrest (Accent, Office Task, Boardroom, Counter Height). All Mesh (Office Task, Boardroom). Upholstered Seat (Accent, Office Task, Boardroom, Counter Height)2 Guest Chair2 Centric™ 2 Series (Office Task, Boardroom)3 Centric™ Stacker3 coCentric™ Series (Office Task, Stacker)3 Entric™ Executive Series (Office Task, Plus Size, Heavy Duty)4 ffron Series (Office Task)5 yCentric™ Series (Office Task)5 oCentric™ Mesh Series (Office Task)6	19 23 29 1 7 39 7 2 8
erg	goForce™ Series (Office Task, Plus Size)	8
240	Centric™ Series (24 Hour Multi Tilt)	4
he	ealthCentric™ stacker Series7	6

ArmsHeight Adjustable89Height & Swivel Adjustable91Height & Lateral93Height, Lateral & Swivel93Non-Adjustable94Arm Pad options95Arm Brackets styles96Options97Casters and Glides100Seating dimensions101Fabric Grades & Upholstery102Customer's own materials103Parts104

tCentric Hybrid[™] and airCentric[™] 2 & 2S warranty

12 years, 3 shifts, labour included

Our warranty covers everything – including casters, pneumatic cylinders, arms, foam and all moving mechanisms.

At ergoCentric, we are committed to improving the health and productivity of your valued employees at the lowest total cost of ownership.

All tCentric Hybrid, airCentric 2 and airCentric 2S seating are backed by our 12 year, 3 shift warranty, except as limited or described below.

ergoCentric materials

10 years

ergoCentric Approved fabrics (exceptions covered under 12-year warranty include: tCentric Hybrid mesh.)

Other manufacturers' products

ergoCentric does not warrant customer's own fabrics but will pass through to the original purchaser any warranty supplied by the fabric manufacturers to the extent possible.



Provisions that apply to all tCentric Hybrid, airCentric 2 and airCentric 2S seating and services:

ergoCentric warrants the tCentric Hybrid Multi Tilt and Synchro Glide, the airCentric 2 Multi Tilt and Synchro Glide and the airCentric 2S Multi Tilt and Synchro Glide seating systems to be free from defects in material and workmanship, regardless of the number of shifts during which the products are used, for the warranty periods specified above for users weighing up to 350 pounds and 24/7 use. All other mechanism are warranted 280 pounds and 24/7 use.

During the applicable warranty period, ergoCentric, as its sole obligation, will repair or replace (at its option) any product, part, or component covered by this warranty and sold after the effective date of this warranty, which fails under normal use as a result of a defect in material or workmanship. ergoCentric will repair or replace the aforementioned product, part, or component with a comparable product, part, or component.

This warranty extends only to the original purchasers who acquire new product from ergoCentric, its subsidiaries, or its authorized resellers. Any product, part, or component must have been used according to ergoCentric's published instructions and installed and maintained by an ergoCentric factory-trained technician or an authorized ergoCentric dealer installer. If these requirements are met, warranty coverage will be extended. Any misuse, abuse, or modification to the original product voids the warranty. ergoCentric does not warrant the performance of the product when used in combination with other than original ergoCentric product.

Limited warranty only covers ergoCentric provided products, components, and related repair work performed by ergoCentric authorized dealers.

The warranty period starts from the date of purchase.

This document inclusively describes all of the warranties given and remedies available with respect to the company's products and services. ergoCentric and its subsidiaries disclaim any other warranty whether express or implied, statutory or otherwise,



in relation to the products.

ergoCentric does not warrant:

- changes in surface finishes, including colourfastness, due to aging, exposure to light or direct sunlight
- marks, scars, or wrinkles occurring naturally in leather
- failure resulting from normal wear and tear
- pilling of textiles
- matching of colours, grains, or textures of natural materials
- colourfastness or the matching of colours of textiles or surface finishes, including an exact match to cuttings, samples, or swatch cards
- damage or marking of materials or abrading of textiles over time caused by sharp or foreign objects
- discolouration of textiles and surface materials due to soiling, stains, or dye transfer from clothing, including denim

ergoCentric tests Customer's Own Material (COM) and other customer-supplied items for manufacturing quality only and does not provide any warranty with regard to these materials.

ergoCentric does not warrant products that are exposed to extreme environmental conditions or that have been subject to improper storage.

To the extent allowed by law, any implied warranties, including any warranty of merchantability or fitness for a particular purpose, are disclaimed and to the extent they are legally required, are limited in duration to the duration of this written warranty.

ergoCentric shall not be liable for loss of time, inconvenience, commercial loss, or incidental or consequential damages.

Applies in US only: Some states do not allow limitations on how long an implied warranty lasts or do not allow the exclusion or limitation of incidental or consequential damages, so the limitations or exclusions in the two preceding paragraphs may not apply. This warranty gives the purchaser specific legal rights; however, the purchaser may also have other rights that may vary from state to state.

Applies outside US: Except as stated above, ergoCentric will not be liable for any loss or damage (including costs) however caused, whether direct or consequential, incurred or suffered by the purchaser or any third party in respect of the products, but nothing contained herein will or will be considered to exclude or restrict any liability on ergoCentric's part for death or personal injury resulting from negligence.



Office lifetime warranty

ergoCentric Seating Systems hereby warrants all of its Office & Specialty Seating products (see separate tCentric Hybrid™, airCentric™ 2 and airCentric 2S warranty) against defects and functional failure of materials including the pneumatic lift, for as long as the chair is in use by the original purchaser, with the following exceptions: the Mechanisms, arms, foam and fabrics part of the ergoCentric Approved fabrics program are warranted for ten years from the date of purchase. The iCentric™ Mesh backrest structure and iCentric Mesh upholstery, CORE vinyl, Spirit Millennium vinyl, Canter EPU, Beeline EPU and Frixion healthcare upholstery material are warranted for five years from the date of purchase. These warranties shall not apply to any products which must be replaced because of normal wear and tear, negligence, abuse or accident, shipping damage, or product use other than in accordance with written instructions and warnings, ergoCentric makes no warranty that any of its products are suitable for any particular purpose and makes no other warranties, expressed or implied, other than those set forth herein. In no event shall ergoCentric be liable in either tort or contract for any loss or direct, special, incidental, consequential or exemplary damages.

This warranty is based on an eight hour work day only for users weighing up to 300 lbs (136 kgs) for the following series: geoCentric™, myCentric™, eCentric Executive, ergoForce™, iCentric Stacker and for users weighing up to 280 lbs (127 kgs) for the following series: Saffron R, Saffron, ecoCentric™ Mesh, ecoCentric, iCentric, iCentric Mesh, Upholstered and 3-in-1 Sit Stands, the ergoCentric Sit Stand, Starbase, and Scooter Stool.

Plus Size, Heavy Duty, 24 Hour Seating, Bariatric

The mechanisms, arms, foam and fabric are warranted for five years from the date of purchase. The Plus Size seating warranty is valid for users weighing up to 350 lbs. The eCentric Executive Heavy Duty seating warranty is valid for users weighing up to 400 lbs. For all 24 Hour seating, the warranty is valid for continuous use multi-shift operations for users weighing up to 300 lbs. The Bariatric Task chair warranty is valid for users weighing up to 500 lbs. The Bariatric Guest Chairs are warranted up to the following weights: 21" (350 lbs), 24" (450 lbs), 30" (750 lbs).

Warranty claims

ergoCentric will repair or replace any product or materials, covered by this warranty, found to be defective or inferior within the warranted period. This warranty includes the cost of labor and shipping. Claims are to be made directly to ergoCentric or to the authorized dealer from whom the chairs were purchased. Product or materials for which a claim has been made, must be made available for inspection by an authorized ergoCentric representative.

Limit of warranty

These manufacturer's warranties shall be valid only during the term of these warranties; and while the products herein warranted are in the possession of the original purchaser. The original purchaser shall mean the party which first purchased the products for its own use whether from ergoCentric or an authorized ergoCentric dealer.

OFFICE SEATING

LIFETIME*

- · Original purchaser
- Defects and functional failure of materials up to a weight of 300 lbs for the following series: geoCentric, myCentric, eCentric Executive, ergoForce, iCentric Stacker
- Defects and functional failure of materials up to a weight of 280 lbs for the following series: Saffron R, Saffron, ecoCentric, ecoCentric Mesh, ecoCentric II, ecoCentric III, iCentric Mesh, Upholstered and 3-in-1 Sit Stands and Scooter

10 YEARS*

Mechanisms, arms, foam, ergoCentric Approved fabrics

5 YEARS*

- Plus Size seating up to a weight of 350 lbs
- 24 Hour seating for multi-shift workers up to a weight of 300 lbs
- eCentric Executive Heavy Duty seating up to a weight of 400 lbs
- Bariatric Task Chair up to a weight of 500 lbs
- Bariatric Guest Chairs are warranted up to the following weights: 21" (350 lbs), 24" (450 lbs), 30" (750 lbs).
- Bariatric Heavy Duty Stools are warranted up to the following weights: 350 (350 lbs) and 500 (500 lbs)
- iCentric Mesh backrest structure and iCentric Mesh upholstery, CORE vinyl, Spirit Millennium vinyl, Canter EPU, Beeline EPU and Frixion healthcare fabric.

*Includes labor costs

Specialty seating warranty

Specialty Seating Limited Warranty

ergoCentric Seating Systems hereby warrants all of its industrial seating products against defects and functional failure of materials, for five years from the date of purchase. These warranties shall not apply to any products, which must be replaced because of normal wear and tear, negligence, abuse or accident, shipping damage, or product use other than in accordance with written instructions and warnings, ergoCentric makes no warranty that any of its products are suitable for any particular purpose and makes no other warranties, expressed or implied, other than those set forth herein. In no event shall ergoCentric be liable in either tort or contract for any loss or direct, special, incidental, consequential or exemplary damages. This warranty is based on an eight hour work day for users weighing up to 280 lbs.

Warranty claims

ergoCentric will repair or replace any product or materials, covered by this warranty, found to be defective or inferior within the warranted period. This warranty includes the cost of labor and shipping. Claims are to be made directly to ergoCentric or to the authorized dealer from whom the chairs were purchased. Product or materials for which a claim has been made, must be made available for inspection by an authorized ergoCentric representative.

Limit of warranty

These manufacturer's warranties shall be valid only during the term of these warranties; and while the products herein warranted are in the possession of the original purchaser. The original purchaser shall mean the party which first purchased the products for its own use whether from ergoCentric or an authorized ergoCentric dealer.

Cleanroom Seating Lifetime Limited Warranty

ergoCentric® Seating Systems hereby warrants all of its Cleanroom seating products against defects and functional failure of materials, for as long as the chair is in use by the original purchaser, with the following exceptions: the mechanisms, arms, foam and fabric including vinyl, are warranted for five years from the date of purchase. These warranties shall not apply to any products which must be replaced because of normal wear and tear, negligence, abuse or accident, shipping damage, or product use other than in accordance with written instructions and warnings. ergoCentric makes no warranty that any of its products are suitable for any particular purpose and makes no other warranties, expressed or implied, other than those set forth herein. In no event shall ergoCentric be liable in either tort or contract for any loss or direct, special, incidental, consequential or exemplary damages. This warranty is based on an eight hour work day only for users weighing up to 280 lbs.

FACTORY/INDUSTRIAL

5 YEARS*

- · Original purchaser
- Defects and functional failure of materials up to a weight of 280 lbs
- · Mechanisms, arms, foam

10 YEARS*

- · Ergo F and Ergo 2F
- IC Plus: Cracking, punctures and tears and use of Rescue, Virox 5, Cavicide, Wex-Cide and bleach cleaning agents when

in accordance with the cleaning agents' labeled instructions.

CLEANROOM/LABORATORY

5 YEARS*

- Original purchaser
- Defects and functional failure of materials up to a weight of 280 lbs
- Mechanisms, arms, foam, fabric, vinyl, PVC-free (vinyl-like) upholstery (with the exception of Silica upholstery)

*Includes labour costs



How to use this price book

The following page is a typical example of the seating specifications you will find throughout this price book. In the top header bar of each table, you will find the chair model code. In this example, the *geoCentric Multi Tilt Series* is illustrated.

TABLE	DESCRIPTION
1 List Price	List prices for fabric, leather, and COM grades are listed.
2 Standard Specifications	Standard features are listed. The dot (•) symbol indicates that feature is available for the respective chair model.
3 Options	 Options are listed by category (e.g., seat) for each chair model. A The upcharge column lists the additional list prices for each available option. "N/C" indicates No Charge B Columns with a model code heading (geo-MB-MT, geo-TB-MT, geo-XTB-MT) indicate if the option is available for the respective chair model. The dot (•) symbol means the option is available. "N/A" indicates the option is not available. "incl." means the option is already included as part of the chair model's standard features.
4 Arm Options	Shows the most popular arm options for the chair model. Arm option specifications and additional arm options are available on pages 105-110.

For this example, the geo-MB-MT model has been chosen and the selected options highlighted. This specific chair is upholstered in Open House Onyx, a Grade 1 fabric chosen from a sample fabric card. The 4" Adjustable T-Arm with Oval Tube arm pads, has been selected from page 106.

		LIST PRICE	
Model	geo-MB-MT		
Grade 1 Textile	Open House Onyx	\$1,264	02
Energy Absorbant Memory Foam Seat	EA	\$92	3
80 mm Pneumatic Lift	80mm	N/C	A B
Dual Wheel Urethane Casters	UC	\$54	AU
4" Adjustable T-Arm	4ATAOT	\$317	4
Total List Price		\$1,727	

This chair is a: geo-MB-MT-OpenHouseOnyx-EA-80mm-UC-4ATAOT



geoCentric™

Multi Tilt Series









Standard on vinyl and PVC Free (vinyl like) upholsteries. Ideal for extra durability and cleanability.

RECOMMENDED ARMS



4" Adjustable T-Arm 4ATAOT \$317







4" Adjustable Swivel Arm SWV \$476

For specifications, illustrations and additional arm options, see pages 105-110.

SEAT SIZE OPTIONS

Extra Small XSS \$92 (17 ½"w x 15 ½"d)

Small SS N/C

(18 ½"w x 17"d)

Plus Size PS \$92 (22"w x 19"d)

Extra Long XLS \$92 (20"w x 21"d)

Extra Deep XPS \$92 (22"w x 21"d)

For graded in upholstery choices see page 118.

		D-G	D-C	J.H.
щ	List Price	geo-MB-MT	geo-TB-MT	geo-XTB-MT
PRICE	Grade 1/COM (yd)	\$1,264 (1 1/2)	\$1,295 (2)	\$1,422 (2)
	Grade 2	\$1,289	\$1,325	\$1,457
LIST	Grade 3	\$1,314	\$1,355	\$1,492
	Grade 4	\$1,339	\$1,385	\$1,527
	Grade 5	\$1,364	\$1,415	\$1,562
	Leather Match	\$1,609	\$1,670	\$1,832
Ľ	Leather	\$1,834	\$1,900	\$2,072
	Back Cap Standard with Vinyl, PVC-free (vinyl-like) Unholsteries	(\$17)	N/A	N/A

	pholsteries	(\$17)	N/A	N/A
∽ Back	krest	geo-MB-MT	geo-TB-MT	geo-XTB-MT
	" Patented back height	•	•	•
	djustment system ully upholstered dual curve backrest	17"w x 19"h	17"w x 21"h	19"w x 25"h
Seat	<i>,</i> ,		•	
	Dual density molded olyurethane foam	•	•	•
STANDARD SP In Billing Billi	ight ply hardwood seat structure	• 4011.1	•	•
Y Ta	ailored upholstery on seat pan*	20"w x 19"d	20"w x 19"d	20"w x 19"d
<u> Mul</u>	ti Tilt Mechanism			
{	nfinite lock free float	•	•	•
F B	ack angle adjustment	•	•	•
	djustable spring tension nfinite forward tilt lock out	•		•
• 2	½" Depth adjustable seat slider	•	•	•
2 Pnei	umatic Lift (seat height)			
• 12	25 mmLT pneumatic lift (16" - 20 ½")	•	•	•
Base	e			
• 20	6" Glass reinforced nylon mid-profile base	•	•	•
	Dual wheel nylon casters 2	•	•	•
Mea	asurements			
• B	oxed weight/size	49 lbs/6.7 cu.ft	52 lbs/10 ¾ cu.ft	56 lbs/11.7 cu.ft

	eat		Upcharge	geo-MB-MT	geo-TB-MT	geo-XTB-MT
	Energy absorbant memory foam 3	EA	\$92	•	•	•
OPTI	Triple density foam (adds ¼" to seat width & depth)	TDF	\$76	•	•	•
٠	Non-tailored seat pan	NTS	N/C	•	•	•
В	ase/Glides/Casters					
•	26" Polished aluminum mid-profile base	PMB	\$198	•	•	•
·	Silver accent casters	CAC	\$113	•	•	•
Ŀ	Dual wheel urethane casters	UC	\$54	•	•	•
•	Single wheel nylon casters	SW	\$74	•	•	•
•	Single wheel urethane casters	SWU	\$82	•	•	•
•	2 ¼" Glides	2G	N/C	•	•	•
L	ifts (seat height)					
•	70 mm pneumatic lift (15 ½" - 18 ¼")	70MM	N/C	•	•	•
Ŀ	80 mm pneumatic lift (16 ¼" - 19 ¼")	80MM	N/C	•	•	•
•	100 mm pneumatic lift (16 ¾" - 20 ¾")	100MM	N/C	•	•	•
•	140 mm pneumatic lift (18" - 23 ¼")	140MM	N/C	•	•	•
A	dditional Options					
•	Air lumbar	AL	\$189	•	•	•
•	Air thoracic ▲	AT	\$222	•	•	•
•	Air thoracic and air lumbar ▲	ATL	\$370	N/A	•	•
•	Adjustable headrest *	AHR	\$466	•	•	•
•	Thoracic back support	THB	\$92	•	•	•
•	Back cap - fabric	PBCMBF	N/C	•	N/A	N/A
•	Neck support	NNS	\$92	N/A	N/A	N/A
•	24 Hour Multi Tilt Mechanism **	24MT	\$387	•	•	•

- ▲ Air Thoracic option is unavailable with the pull through design on the geoCentric Extra High Back.
- ** Warranted for 24 hour use up to a weight of 300 lbs.
- Standard on fabric upholstery. Only available on vinyl upholstery by request with a \$23 upcharge.
- * Uses the fabric Nytek in black. Vinyl upholstery is not permitted...





OFFICE SEATING

The first mesh office chair that can be called ergoCentric.

The tCentric Hybrid with Airless Cushion Technology[®] combines the best attributes of the leading mesh chair with the industry leading benefits of ergoCentric's fully ergonomic upholstered chairs.

You no longer have to choose between the sleek appearance and breathability of a mesh chair and great ergonomics.

Now you can simply choose the tCentric Hybrid.



tCentric Hybrid with Airless Cushion Technology™



Optional Upholstered Seat

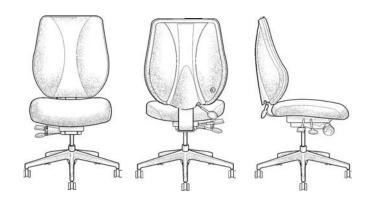


tCentric Hybrid with Upholstered Backrest and Seat



tCentric Hybrid™ Upholstered Backrest

Accent Series





tCentric Armrest Height & Lateral Adjustable (Midnight Black) TCL \$509

tCentric Armrest Height & Swivel Adjustable (Midnight Black) TC360 \$509

tCentric Armrest Height, Lateral & Swivel (Midnight Black) TCL360 \$549

For specifications and *illustrations of the tCentric* armrests, see pages 105-110.

Extra Small XSS \$92 (17 ½"w x 15 ½"d)

Small SS N/C

(18 ½"w x 17"d)

Plus Size PS \$92

(22"w x 19"d)

Extra Long XLS \$92 (20"w x 21"d)

Extra Deep XPS \$92 (22"w x 21"d)

For graded in upholstery choices see page 116.

		Midnight Black
щ	List price	t-MBUP-ACCENT
PRICE	Grade 1/COM (yd)	\$1,142 (1)
	Grade 2	\$1,157
IST	• Grade 3	\$1,172
	Grade 4	\$1,187
	Grade 5	\$1,202
	Leather	\$1,537

Backrest	
Front upholstered dual curve backrest	19" w x 25"h
5" Patented back height adjustment system	•
Solid Back Cap (Midnight Black)	•
Air Lumbar (pump)	•
Seat	
Dual density molded polyurethane foam	•
Eight ply hardwood seat structure	•
 Tailored upholstery on seat pan⁴ 	20"w x 19"d
Accent Mechanism (Midnight Black)	
Infinite lock free float	•
Seat height	•
Adjustable spring tension	•
Pneumatic Lift (seat height)	
• 125 mmLT pneumatic lift (15 ½" - 20")	•
Base	
26" Glass reinforced nylon mid profile base	•
• 5 Dual wheel nylon casters 2	•
Measurements	
Boxed weight/size	56 lbs/11.7 cu.ft

S	Seat		Upcharge
O	Energy absorbant memory foam	EA	\$92
Ĕ	Triple density foam (adds ¼" to seat width & depth)	TDF	\$76
9	Non-tailored seat pan	NTS	N/C
	Base / Glides / Casters		
	26" Polished aluminum mid-profile base	PMB	\$198
	Silver accent casters	CAC	\$113
	Dual wheel urethane casters 2	UC2	\$54
	Lifts (seat height)		
	• 70 mm pneumatic lift (15" - 17 ¾")	70MM	N/C
	• 80 mm pneumatic lift (15 ¾" - 18 ¾")	80MM	N/C
	• 100 mm pneumatic lift (16 ¼" - 20 ¼")	100MM	N/C
	• 125 mm pneumatic lift (16 ¾" - 21 ¼")	125MM	N/C
	• 140 mm pneumatic lift (17 ½" - 22 ¾")	140MM	N/C
	• 100 mm chrome pneumatic lift (16 ¼" - 20 ¼")	100MMCH	\$40
	• 125 mm chrome pneumatic lift (16 ¾" - 21 ¼")	125MMCH	\$40
	• 140 mm chrome pneumatic lift (17 ½" - 22 ¾")	140MMCH	\$40
	Additional Options (upholstered in Nytek)		
	Tailored adjustable headrest (Midnight Black)	AHR	\$466

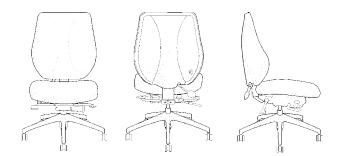
[•] Standard on fabric upholstery. Only available on vinyl upholstery by request with a \$23 upcharge.



^{*} Black framed chairs use the fabric Nytek in black. Vinyl upholstery is not permitted.

tCentric Hybrid™ Upholstered Backrest

Synchro Glide Series





tCentric Arm	tCentric Armrest		
Height & Lateral Adjustable			
Midnight Black TCL \$509	Light Grey TCLG \$524		
Height & Swivel Adjustable			
Midnight Light Grey			

TC360 \$509 \$526 Height, Lateral & Swivel Adjustable

Midnight **Light Grey** Black TCL360G TCL360 \$565 \$549

For specifications and illustrations of the tCentric armrests, see pages 105-110.

Extra Small XSS \$92 (17 ½"w x 15 ½"d)

Small SS N/C

(18 ½"w x 17"d) Plus Size PS \$92

(22"w x 19"d)

Extra Long XLS \$92 (20"w x 21"d)

Extra Deep XPS \$92 (22"w x 21"d)

For graded in upholstery choices see page 116.

		Midnight Black	Light Grey
Щ	List Price	t-MBUP-SG	t-LGUP-SGG
PRIC	Grade 1/COM (yd)	\$1,455 (1)	\$1,504 (1)
	Grade 2	\$1,470	\$1,519
LIST	Grade 3	\$1,485	\$1,534
	Grade 4	\$1,500	\$1,549
	Grade 5	\$1,515	\$1,564
	Leather	\$1,850	\$1,899

Backrest	Midnight Black	Light Grey
Front upholstered dual curve backrest	19" w x 25"h	19" w x 25"h
5" Patented back height adjustment system	•	•
Solid Back Cap	•	•
Air Lumbar (pump)	•	•
Seat		
Dual density molded polyurethane foam		•
Eight ply hardwood seat structure		•
 Tailored upholstery on seat pan* 	20"w	x 19"d
Synchro Glide Mechanism		
Seat tilt lock out	•	•
Free float	•	•
Independent back angle adjustment	•	•
Synchro 2:1 ratio	•	•
Adjustable spring tension	•	•
• 2 ½" Depth adjustable seat slider	•	•
Pneumatic Lift (seat height)		
• 125 mmLT pneumatic lift (17" - 21 ½")	•	•
Base		
26" Glass reinforced nylon mid profile base	•	•
• 5 Dual wheel nylon casters 2	•	•
Measurements		
Boxed weight/size	56 lbs/1	1.7 cu.ft

<u>v</u> 5	Seat		Upcharge	Midnight Black	Light Grey		
No .	Energy Absorbant Memory Foam	EA	\$92	•	•		
Ě	Triple Density Foam (adds ¼" to seat width & depth)	TDF	\$76	•	•		
Ö	Non-tailored seat pan	NTS	N/C	•	•		
E	Base / Glides / Casters						
•	26" Polished aluminum mid-profile base	PMB	\$198	•	•		
•	Silver accent casters	CAC	\$113	•	•		
•	Dual wheel urethane casters 2		\$54	UC2	GUC2		
L	Lifts (seat height)						
•	70 mm pneumatic lift (16 ½" - 19 ¼")		N/C	70MM	G70MM		
•	80 mm pneumatic lift (17 ¼" - 20 ¼")		N/C	80MM	G80MM		
•	100 mm pneumatic lift (17 ¾" - 21 ¾")		N/C	100MM	G100MM		
ŀ	125 mm pneumatic lift (18 ¼" - 22 ¾")		N/C	125MM	G125MM		
	140 mm pneumatic lift (19" - 24 ¼")		N/C	140MM	G140MM		
·	100 mm chrome pneumatic lift (17 ¾" - 21 ¾")	100MMCH	\$40	•	•		
•	125 mm chrome pneumatic lift (18 ¼" - 22 ¾")	125MMCH	\$40	•	•		
	140 mm chrome pneumatic lift (19" - 24 ¼")	140MMCH	\$40	•	•		
A	Additional Options (upholstered in Nytek)						
•	Midnight Black Tailored adjustable headrest*		\$466	AHR	N/A		
•	Light Grey Tailored adjustable headrest*		\$506	N/A	AHRG		

- * Standard on fabric upholstery. Only available on vinyl upholstery by request with a \$23 upcharge.
- * Black framed chairs use the fabric Nytek in black. Grey framed chairs use Nytek in light grey. Vinyl upholstery is not permitted.



tCentric Hybrid[™] Upholstered Backrest

Multi Tilt Series





tCentric Armrest				
Height & Lateral Adjustable				
Midnight	Light Grey			
Black	TCLG \$524			
TCL \$509				

Height & Swivel Adjustable

Midnight	
Black	
TC360 \$509	

Light Grey TC360G \$526

Height, Lateral & Swivel Adjustable

Midnight	Light Grey		
Black	TCL360G \$565		
TC1 360 \$5/19			

For specifications and illustrations of the tCentric armrests, see pages 105-110.

Extra Small XSS \$92 (17 ½"w x 15 ½"d)

Small SS N/C

(18 ½"w x 17"d)

Plus Size PS \$92 (22"w x 19"d)

Extra Long XLS \$92 (20"w x 21"d)

Extra Deep XPS \$92 (22"w x 21"d)

For graded in upholstery choices see page 116.

		Midnight Black	Light Grey
щ	List Price	t-MBUP-MT	t-LGUP-MTG
PRIC	Grade 1/COM (yd)	\$1,343 (1)	\$1,394 (1)
	Grade 2	\$1,358	\$1,409
LIST	• Grade 3	\$1,373	\$1,424
	Grade 4	\$1,388	\$1,439
	• Grade 5	\$1,403	\$1,454
	Leather	\$1,738	\$1,789

Backrest	Midnight Black	Light Grey			
Front upholstered dual curve backrest	19" w x 25"h	19" w x 25"h			
5" Patented back height adjustment system	•	•			
Solid Back Cap	•	•			
Air Lumbar (pump)	•	•			
Seat					
Dual density molded polyurethane foam Eight ply hardwood seat structure		•			
Tailored upholstery on seat pan	20"w	x 19"d			
Multi Tilt Mechanism					
Infinite lock free float	•	•			
Back angle adjustment	•	•			
Adjustable spring tension	•	•			
Infinite forward tilt lock out	•	•			
• 2 ½" Depth adjustable seat slider	•	•			
Pneumatic Lift (seat height)					
• 125 mmLT pneumatic lift (16" - 20 ½")	•	•			
Base					
26" Glass reinforced nylon mid profile base	•	•			
5 Dual wheel nylon casters 2	•	•			
Measurements					
Boxed weight/size	56 lbs/	′11.7 cu.ft			

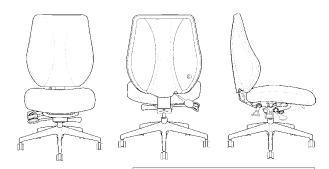
Seat		Upcharge	Midnight Black	Light Grey		
Energy Absorbant Memory Foam	EA	\$92	•	•		
Triple Density Foam (adds ¼" to seat width & depth)	TDF	\$76	•	•		
Non-tailored seat pan	NTS	N/C	•	•		
Base / Glides / Casters						
26" Polished aluminum mid-profile base	PMB	\$198	•	•		
Silver accent casters	CAC	\$113	•	•		
Dual wheel urethane casters 2		\$54	UC2	GUC2		
Lifts (seat height)						
• 70 mm pneumatic lift (15 ½" - 18 ¼")		N/C	70MM	G70MM		
• 80 mm pneumatic lift (16 ¼" - 19 ¼")		N/C	80MM	G80MM		
• 100 mm pneumatic lift (16 ¾" - 20 ¾")		N/C	100MM	G100MM		
• 125 mm pneumatic lift (17 1/4" - 21 3/4")		N/C	125MM	G125MM		
• 140 mm pneumatic lift (18" - 23 1/4")		N/C	140MM	G140MM		
• 100 mm chrome pneumatic lift (16 ¾" - 20 ¾")	100MMCH	\$40	•	•		
• 125 mm chrome pneumatic lift (17 ¼" - 21 ¾")	125MMCH	\$40	•	•		
• 140 mm chrome pneumatic lift (18" - 23 1/4")	140MMCH	\$40	•	•		
Additional Options (upholstered in Nytek)						
Midnight Black Tailored adjustable headrest*		\$466	AHR	N/A		
Light Grey Tailored adjustable headrest*		\$506	N/A	AHRG		

- * Standard on fabric upholstery. Only available on vinyl upholstery by request with a \$23 upcharge.
- * Black framed chairs use the fabric Nytek in black. Grey framed chairs use Nytek in light grey. Vinyl upholstery is not permitted.



tCentric Hybrid™ Upholstered Backrest

Knee Tilt Series





tCentric Armrest Height & Lateral Adjustable (Midnight Black)

TCL \$509

tCentric Armrest Height & Swivel Adjustable (Midnight Black)

TC360 \$509

tCentric Armrest Height, Lateral & Swivel (Midnight Black)

TCL360 \$549

For specifications and illustrations of the tCentric armrests, see pages 105-110.

Extra Small XSS \$92 (17 ½"w x 15 ½"d)

Small SS N/C

(18 ½"w x 17"d)

Plus Size PS \$92

(22"w x 19"d)

Extra Long XLS \$92 (20"w x 21"d)

Extra Deep XPS \$92

(22"w x 21"d)

For graded in upholstery choices see page 116.

		Midnight Black
щ	List Price	t-MBUP-KT
PRIC	Grade 1/COM (yd)	\$1,455 (1)
<u>a</u>	Grade 2	\$1,470
LIST	Grade 3	\$1,485
	Grade 4	\$1,500
	Grade 5	\$1,515
	Leather	\$1,850

2	Backrest				
NO N	Front upholstered dual curve backrest	19" w x 25"h			
CATIC	5" Patented back height adjustment system	•			
ა	Solid Back Cap (Midnight Black)	•			
프	Air Lumbar (pump)	•			
SPECIFI	Seat				
S	Dual density molded polyurethane foam	•			
9	Eight ply hardwood seat structure	•			
AR	• Tailored upholstery on seat pan•	20"w x 19"d			
STANDARD	Knee Tilt Mechanism				
₫	Infinite lock free float	•			
is	Back angle adjustment	•			
	Adjustable spring tension	•			
	• 2 ½" Depth adjustable seat slider	•			
	Pneumatic Lift (seat height)				
	• 125 mmLT midnight black pneumatic lift (16 ½" - 21")	•			
	Base				
	Midnight Black 26" Glass reinforced nylon mid profile base	•			
	5 Dual wheel nylon casters 2	•			
	Measurements				
	Boxed weight/size	56 lbs/11.7 cu.ft			

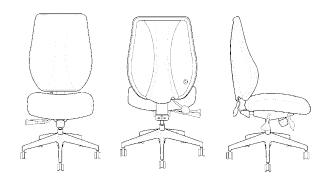
Seat		Upcharge
Energy Absorbant Memory Foam	EA	\$92
Triple Density Foam (adds ¼" to seat width & depth)	TDF	\$76
Non-tailored seat pan	NTS	N/C
Base/Glides/Casters		
26" Polished aluminum mid-profile base	PMB	\$198
Silver accent casters	CAC	\$113
Dual wheel urethane casters 2	UC2	\$54
Lifts (seat height)		
• 125 mm pneumatic lift (17 ³ / ₄ " – 22 ¹ / ₄ ")	125MM	N/C
• 140 mm pneumatic lift (18 ¾" - 23 ¾")	140MM	N/C
• 125 mm chrome pneumatic lift (17 3/4" – 22 1/4")	125MMCH	\$40
• 140 mm chrome pneumatic lift (18 ¾" - 23 ¾")	140MMCH	\$40
Additional Options (upholstered in Nytek)		
Midnight Black Tailored adjustable headrest	AHR	\$466

[•] Standard on fabric upholstery. Only available on vinyl upholstery by request with a \$23 upcharge.



tCentric Hybrid™ Upholstered Backrest

Boardroom Series





tCentric Armr	est			
Height & Lateral Adjustable				
Midnight Black TCL \$509	Light Grey TCLG \$524			
Height & Swivel Adjustable				
Midnight Black Light Grey TC360 \$509 TC360G \$526				
Height, Lateral & Swivel Adjustable				
Midnight Black TCL360 \$549	Light Grey TCL360G \$565			

For specifications and illustrations of the tCentric armrests, see pages 105-110.

CE A	 -/-	OBTI		
N - 7 4		OPTI	— 11XI	124

Extra Small XSS \$92 (17 ½"w x 15 ½"d)

Small SS N/C (18 ½"w x 17"d)

Plus Size PS \$92 (22"w x 19"d)

Extra Long XLS \$92

(20"w x 21"d) Extra Deep XPS \$92

(22"w x 21"d)

For graded in upholstery choices see page 116.

		Midnight Black	Light Grey
Щ	List Price	t-MBUP-BR	t-LGUP BRG
RICI	Grade 1/COM (yd)	\$1,081 (1)	\$1,122 (1)
<u>a</u>	Grade 2	\$1,096	\$1,137
LIST	• Grade 3	\$1,111	\$1,152
	Grade 4	\$1,126	\$1,167
	Grade 5	\$1,141	\$1,182
	Leather	\$1,476	\$1,517

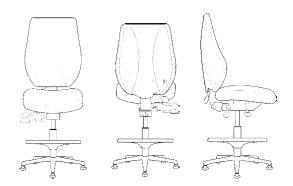
Backrest	Midnight Black	Light Grey	
Front upholstered dual curve backrest	19" w x 25"h	19" w x 25"h	
5" Patented back height adjustment system	•	•	
Solid Back Cap	•	•	
Air Lumbar (pump)	•	•	
Seat			
Dual density molded polyurethane foam		•	
Eight ply hardwood seat structure		•	
 Tailored upholstery on seat pan[◆] 	20"w x 19"d		
Boardroom Mechanism			
Single lock free float	•	•	
Seat height	•	•	
Adjustable spring tension	•	•	
Pneumatic Lift (seat height)	·		
• 125 mm pneumatic lift (16 ¼" - 20 ¾")	•	•	
Base			
26" Glass reinforced nylon mid profile base	•	•	
• 5 Dual wheel nylon casters 2	•	•	
Measurements			
Boxed weight/size	56 lbs	/11.7 cu.ft	

	Seat		Upcharge	Midnight Black	Light Grey
NO	Energy Absorbant Memory Foam	EA	\$92	•	•
Ě	 Triple Density Foam (adds ¼" to seat width & depth) 	TDF	\$76	•	•
OP	Non-tailored seat pan	NTS	N/C	•	•
	Base / Glides / Casters				
	26" Polished aluminum mid-profile base	PMB	\$198	•	•
	Silver accent casters	CAC	\$113	•	•
	Dual wheel urethane casters 2		\$54	UC2	GUC2
	Lifts (seat height)				
	• 140 mm pneumatic lift (17" - 22 ¼")		N/C	140MM	G140MM
	• 125 mm chrome pneumatic lift (16 ½" - 20 ¾")	125MMCH	\$40	•	•
	• 140 mm chrome pneumatic lift (17" - 22 ¼")	140MMCH	\$40	•	•
	Additional Options (upholstered in Nytek)				
	Midnight Black Tailored adjustable headrest*		\$466	AHR	N/A
	Light Grey Tailored adjustable headrest*		\$506	N/A	AHRG

- Standard on fabric upholstery. Only available on vinyl upholstery by request with a \$23 upcharge.
- * Black framed chairs use the fabric Nytek in black. Grey framed chairs use Nytek in light grey. Vinyl upholstery is not permitted.



Upholstered Backrest Counter Height Series



RECOMMENDED ARMS



tCentric Armr	tCentric Armrest			
Height & Latera	Height & Lateral Adjustable			
Midnight Black TCL \$509	Light Grey TCLG \$524			
Height & Swive	Height & Swivel Adjustable			
Midnight Black TC360 \$509	Light Grey TC360G \$526			
Height, Lateral & Swivel Adjustable				
Midnight Black TCL360 \$549	Light Grey TCL360G \$565			

For specifications and illustrations of the tCentric armrests, see pages 105-110.

SEAT SIZE OPTIONS

Extra Small XSS \$92 (17 ½"w x 15 ½"d)

Small SS N/C

(18 ½"w x 17"d)

Plus Size PS \$92 (22"w x 19"d)

Extra Long XLS \$92 (20"w x 21"d)

Extra Deep XPS \$92 (22"w x 21"d)

For graded in upholstery choices see page 116.

		Midnight Black	Light Grey
CE	List Price	t-MBUP-CH	t-LGUP-CHG
PRIC	Grade 1/COM (yd)	\$1,366 (1)	\$1,415 (1)
교	Grade 2	\$1,381	\$1,430
IST	• Grade 3	\$1,396	\$1,445
	Grade 4	\$1,411	\$1,460
	• Grade 5	\$1,426	\$1,475
	Leather	\$1,761	\$1,810

Backrest	Midnight Black	Light Grey
Front upholstered dual curve backrest	19" w x 25"h	19" w x 25"h
5" Patented back height adjustment system	•	•
Solid Back Cap	•	•
Air Lumbar (pump)	•	•
Seat		
Dual density molded polyurethane foam		•
Eight ply hardwood seat structure		•
 Tailored upholstery on seat pan 	20"w	x 19"d
Counter Height Mechanism		
Independent back angle adjustment	•	•
Fixed seat	•	•
Seat height	•	•
Pneumatic Lift		
• 200 mm pneumatic lift (23" - 29 ½")	•	•
Base		
26" Glass reinforced nylon mid profile base	•	•
 20" diameter aluminum, height adjustable footring; 1 ¾" foot platform 	•	•
• 2 1/4" Glides	•	•
Measurements		
Boxed weight/size	56 lbs/	6.7 cu.ft

Seat		Upcharge	Midnight Black	Light Grey
Energy Absorbant Memory Foam	EA	\$92	•	•
Triple Density Foam (adds ¼" to seat width & depth)	TDF	\$76	•	•
Non-tailored seat pan	NTS	N/C	•	•
Base/Glides/Casters				
Lock-on urethane casters	LON	\$188	•	•
Lock-off urethane casters	LOF	\$89	•	•
Dual wheel nylon casters 2		N/C	NC2	GNC2
Dual wheel urethane casters 2		\$54	UC2	GUC2
Single wheel nylon casters	SW	\$74	•	•
Single wheel urethane casters	SWU	\$82	•	•
Lifts (seat height)				
• 157 mm pneumatic lift (18 ¼" - 23 ¾")		N/C	157MM	G157MM
• 267 mm pneumatic lift (24 ¼" - 34 ¼")		\$8	267MM	G267MM
Mechanisms				
Modified Multi Tilt Mechanism	MT	\$171		
(Seat slider, height and back angle adjustment only)	IVII	\$17.1	•	
Dedicated Task 2 Mechanism	DT2	N/C	•	•
Additional Options (upholstered in Nytek)				
Midnight Black Tailored adjustable headrest*		\$466	AHR	N/A
Light Grey Tailored adjustable headrest*		\$506	N/A	AHRG

[•] Standard on fabric upholstery. Only available on vinyl upholstery by request with a \$23 upcharge.



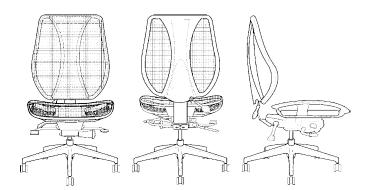
^{*} Black framed chairs use the fabric Nytek in black. Grey framed chairs use Nytek in light grey. Vinyl upholstery is not permitted.



tCentric Hybrid[™] All Mesh Synchro Glide Series



Shown with optional tCentric Lumbar Support



		Midnight Black	Light Grey
Ļ	List Price	t-MBMESH-SG	t-LGMESH-SGG
Jidd Eji i	• All Mesh	\$1,788	\$1,829

Backrest	Midnight Black	Light Grey
Dual curve mesh backrest (19" w x 25"h	•	•
5" Patented back height adjustment system	•	•
Seat		
• Mesh seat with 30% glass filled Nylon frame (21"w x 18 ½"d)	•	•
Airless Cushion Technology	•	•
Synchro Glide Mechanism		
Seat tilt lock out	•	•
Free float	•	•
Independent back angle adjustment	•	•
Synchro 2:1 ratio	•	•
Adjustable spring tension	•	•
• 1¾" Depth adjustable seat slider	•	•
Pneumatic Lift (seat height)		
• 125 mmLT pneumatic lift (17 ¼" - 21 ¾")	•	•
Base		
26" Glass reinforced nylon mid profile base	•	•
5 Dual wheel nylon casters 2	•	•
Measurements		
Boxed weight/size	46.4 lbs/	11.7 cu.ft

2	Base / Glides / Casters		Upcharge	Midnight Black	Light Grey
ONS	26" Polished aluminum mid-profile base	PMB	\$198	•	•
	Silver accent casters	CAC	\$113	•	•
OP	Dual wheel urethane casters 2		\$54	UC2	GUC2
	Lifts (seat height)				
	• 70 mm pneumatic lift (16 ¼" - 19")		N/C	70MM	G70MM
	• 80 mm pneumatic lift (17" - 20")		N/C	80MM	G80MM
	• 100 mm pneumatic lift (17 ½" - 21 ½")		N/C	100MM	G100MM
	• 125 mm pneumatic lift (18" - 22 ½")		N/C	125MM	G125MM
	• 140 mm pneumatic lift (19 ¼" - 24 ½")		N/C	140MM	G140MM
	• 100 mm chrome pneumatic lift (17 ½" - 21 ½")	100MMCH	\$40	•	•
	• 125 mm chrome pneumatic lift (18" - 22 ½")	125MMCH	\$40	•	•
	• 140 mm chrome pneumatic lift (19 ¼" - 24 ½")	140MMCH	\$40	•	•
	Additional Options (upholstered in Nytek)				
	tCentric Lumbar support (12"w x 6"h)*		\$135	TLS	TLSG
	tCentric Air Lumbar 1 (hand pump)*		\$277	TLSAL	TLSALG
	tCentric Air Lumbar 2 (built-in)*		\$277	TALSC	TALSCG
	Midnight Black Tailored adjustable headrest*		\$466	AHR	N/A
	Light Grey Tailored adjustable headrest*		\$506	N/A	AHRG

Note: Mixing of Midnight Black and Light Grey components is not an option.



tCentric Armrest

The All Mesh tCentric Hybrid can only use the tCentric Armrests.

Height & Lateral Adjustable				
Midnight Black TCL \$509	Light Grey TCLG \$524			
Height & Swivel Adjustable				
Midnight Black TC360 \$509	Light Grey TC360G \$526			
Height, Lateral & Swivel Adjustable				
Midnight Black TCL360 \$549	Light Grey TCL360G \$565			

For specifications and illustrations of the tCentric armrests, see pages 105-110.

Small Mesh Seat [MB]

(20"w x 16 ½"d) TMBMSS N/C

Extra Long Mesh Seat [MB]

(21"w x 211/2"d) TMBMXLS \$66

Small Mesh Seat [LG]

(20"w x 16 ½"d) TLGMSS N/C

Extra Long Mesh Seat [LG]

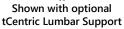
(21"w x 211/2"d) TLGMXLS \$105



^{*} Black framed chairs use the fabric Nytek in black. Grey framed chairs use Nytek in light grey. Vinyl upholstery is not permitted.

tCentric Hybrid™ All Mesh Boardroom Series







The All Mesh tCentric Hybrid can only use the tCentric Armrests.

tCentric Armrest			
Height & Latera	Height & Lateral Adjustable		
Midnight Black TCL \$509	Light Grey TCLG \$524		
Height & Swivel Adjustable			
Midnight Black TC360 \$509	Light Grey TC360G \$526		
Height, Lateral & Swivel Adjustable			
Midnight Black TCL360 \$549	Light Grey TCL360G \$565		

For specifications and illustrations of the tCentric armrests, see pages 105-110.

SEAT SIZE OPTIONS

Small Mesh Seat [MB]

(20"w x 16 ½"d) TMBMSS N/C

Extra Long Mesh Seat [MB]

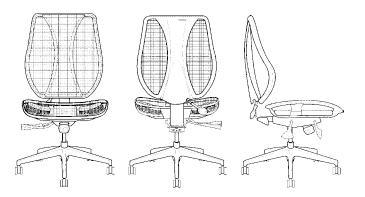
(21"w x 21½"d) TMBMXLS \$66

Small Mesh Seat [LG]

(20"w x 16 ½"d) TLGMSS N/C

Extra Long Mesh Seat [LG]

(21"w x 21½"d) TLGMXLS \$105



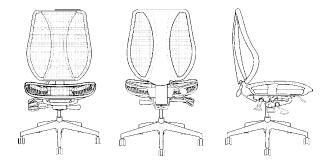
	Lucia:	Midnight Black	Light Grey
щ	List Price	t-MBMESH-BR	t-LGMESH-BRG
LIST PRIC	• All Mesh	\$1,401	\$1,450

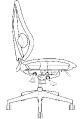
∨ Backrest	Midnight Black	Light Grey			
Dual curve mesh backrest (19" w x 25"h)	•	•			
• 5" Patented back height adjustment system	•	•			
Seat					
• Mesh seat with 30% glass filled nylon frame (21"w x 18 ½"d)	•	•			
Mesh seat with 30% glass filled nylon frame (21"w x 18 ½"d) Airless cushion technology Boardroom Mechanism	•	•			
	Boardroom Mechanism				
Single lock free float Seat bright	•	•			
• Seat height	•	•			
Adjustable spring tension	•	•			
Seat neight Adjustable spring tension					
• 125 mm pneumatic lift (16" - 20 ½")	•	•			
Base					
26" Glass reinforced nylon mid profile base	•	•			
5 Dual wheel nylon casters 2	•	•			
Measurements					
Boxed weight/size	46.4 lbs/	′11.7 cu.ft			

S	Base/Glides/Casters		Upcharge	Midnight Black	Light Grey		
OPTIONS	26" Polished aluminum mid-profile base	PMB	\$198	•	•		
	Silver accent casters	CAC	\$113	•	•		
9	Dual wheel urethane caster 2		\$54	UC2	GUC2		
	Lifts (seat height)						
	• 140 mm pneumatic lift (18" - 23 ¼")		N/C	140MM	G140MM		
	• 125 mm chrome pneumatic lift (16" - 20 ½")	125MMCH	\$40	•	•		
	• 140 mm chrome pneumatic lift (18" - 23 ¼")	140MMCH	\$40	•	•		
	Additional Options (upholstered in Nytek)						
	tCentric Lumbar support (12"w x 6"h)*		\$135	TLS	TLSG		
	tCentric Air Lumbar 1 (hand pump)*		\$277	TLSAL	TLSALG		
	tCentric Air Lumbar 2 (built-in)*		\$277	TALSC	TALSCG		
	Midnight Black Tailored adjustable headrest*		\$466	AHR	N/A		
	Light Grey Tailored adjustable headrest*		\$506	N/A	AHRG		

^{*} Black framed chairs use the fabric Nytek in black. Grey framed chairs use Nytek in light grey. Vinyl upholstery is not permitted.

All Mesh Knee Tilt Series





Shown with optional tCentric Lumbar Support

RECOMMENDED ARMS



tCentric Armrest Height & Lateral Adjustable (Midnight Black) TCL \$509

tCentric Armrest Height & Swivel Adjustable (Midnight Black) TC360 \$509

tCentric Armrest Height, Lateral & Swivel (Midnight Black) TCL360 \$549

For specifications and illustrations of the tCentric armrests, see pages 105-110.

SEAT SIZE OPTIONS

Small Mesh Seat [MB]

(20"w x 16 ½"d) TMBMSS N/C

Extra Long Mesh Seat [MB]

(21"w x 21½"d) TMBMXLS \$66

Small Mesh Seat [LG]

(20"w x 16 ½"d) TLGMSS N/C

Extra Long Mesh Seat [LG]

(21"w x 21½"d) TLGMXLS \$105

		Midnight Black
ж	List Price	t-MBMESH-KT
. PRIC		44700
LIST	All Mesh	\$1,788

Backrest		
Dual curve mesh backrest (19" w x 25"h)	•	
5" Patented back height adjustment system	•	
Seat		
• Mesh seat with 30% glass filled nylon frame (21"w x 18 ½"d)	•	
Airless cushion technology	•	
Knee Tilt Mechanism		
 Infinite lock free float Back angle adjustment Adjustable spring tension 2 ½" Depth adjustable seat slider 		
Pneumatic Lift (seat height)		
• 125 mmLT pneumatic lift (16 ¾" - 21 ¼")	•	
Base		
26" Glass reinforced nylon mid profile base	•	
• 5 Dual wheel nylon casters 2	•	
Measurements		
Boxed weight/size	56 lbs/11.7 cu.ft	

TIONS	Base / Glides / Casters		Upcharge
	26" Polished aluminum mid-profile base	PMB	\$198
	Silver accent casters	CAC	\$113
PP	Dual wheel urethane casters 2	UC2	\$54
	Lifts (seat height)		
	• 125 mm pneumatic lift (17 ½" - 22")	125MM	N/C
	• 140 mm pneumatic lift (18 ¾" - 24")	140MM	N/C
	• 125 mm chrome pneumatic lift (17 ½" - 22")	125MMCH	\$40
	• 140 mm chrome pneumatic lift (18 ¾" - 24")	140MMCH	\$40
	Additional Options (upholstered in Nytek)		
	tCentric Lumbar support (12"w x 6"h)*	TLS	\$135
	tCentric Air Lumbar 1 (hand pump)*	TLSAL	\$277
	tCentric Air Lumbar 2 (built-in)*	TALSC	\$277
	Midnight Black Tailored adjustable headrest	AHR	\$466





Foam and Fabric Seat Accent Series



Shown with optional tCentric Lumbar Support

RECOMMENDED ARMS



tCentric Armrest Height & Lateral Adjustable (Midnight Black) TCL \$509

tCentric Armrest Height & Swivel Adjustable (Midnight Black) TC360 \$509

tCentric Armrest Height, Lateral & Swivel (Midnight Black) TCL360 \$549

For specifications and illustrations of the tCentric armrests, see pages 105-110.

SEAT SIZE OPTIONS

Extra Small XSS \$92 (17 ½"w x 15 ½"d)

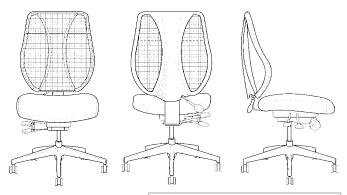
Small SS N/C (18 ½"w x 17"d)

Plus Size PS \$92 (22"w x 19"d)

Extra Long XLS \$92 (20"w x 21"d)

Extra Deep XPS \$92 (22"w x 21"d)

For graded in upholstery choices see page 116.



		Midnight Black
ш	List price	t-ACCENT
PRICE	Grade 1/COM (yd)	\$1,221 (1)
	Grade 2	\$1,233
LIST	Grade 3	\$1,245
	Grade 4	\$1,257
	Grade 5	\$1,269
	New! Nymatrix™ (Nymatrix is for use on the seat only).**	\$1,305
	Leather	\$1,500

Backrest (Midnight Black)		
Backrest (Midnight Black) • 5" Patented back height adjustment system	•	
Dual curve mesh backrest Seat	19" w x 25"h	
Seat		
Dual density molded polyurethane foam Eight ply hardwood seat structure Tailored upholstery on seat pan*	•	
Eight ply hardwood seat structure	•	
	20"w x 19"d	
Accent Mechanism (Midnight Black)		
Accent Mechanism (Midnight Black) Infinite lock free float Seat height Adjustes spring tension	•	
• Seat height	•	
Adjustable spring tension	•	
Pneumatic Lift (seat height)		
• 125 mmLT pneumatic lift (15 ½" - 20")	•	
Base		
26" Glass reinforced nylon mid profile base	•	
5 Dual wheel nylon casters 2	•	
Measurements		
Boxed weight/size	56 lbs/11.7 cu.ft	

2	eat		Upcharge			
ONS	Energy absorbant memory foam	EA	\$92			
OPTI(Triple density foam (adds ¼" to seat width & depth)	TDF	\$76			
Ö	Non-tailored seat pan	NTS	N/C			
	Base/Glides/Casters					
	26" Polished aluminum mid-profile base	PMB	\$198			
	Silver accent casters	CAC	\$113			
	Dual wheel urethane caster 2	UC2	\$54			
	Lifts (seat height)					
	• 70 mm pneumatic lift (15" - 17 ¾")	70MM	N/C			
	• 80 mm pneumatic lift (15 ¾" - 18 ¾")	80MM	N/C			
	• 100 mm pneumatic lift (16 ¼" - 20 ¼")	100MM	N/C			
	• 125 mm pneumatic lift (16 ¾" - 21")	125MM	N/C			
	• 140 mm pneumatic lift (17 ½" - 22 ¾")	140MM	N/C			
	• 100 mm chrome pneumatic lift (16 ¼" - 20 ¼")	100MMCH	\$40			
	• 125 mm chrome pneumatic lift (16 ¾" - 21")	125MMCH	\$40			
	• 140 mm chrome pneumatic lift (17 ½" - 22 ¾")	140MMCH	\$40			
	Additional Options (upholstered in Nytek)					
	tCentric Lumbar support (12"w x 6"h)*	TLS	\$135			
	tCentric Air Lumbar 1 (hand pump)*	TLSAL	\$277			
	tCentric Air Lumbar 2 (built-in)*	TALSC	\$277			
	Tailored adjustable headrest (Midnight Black) *	AHR	\$466			

^{**}Specifying Nymatrix on a seat with a different backrest upholstery is considered Combination Upholstery. To calculate the price of the chair, add the price for a full chair in the grade of the backrest material and a full chair in Nymatrix and divide by 2.



^{*} Standard on fabric upholstery. Only available on vinyl upholstery by request with a \$23 upcharge.

^{*} Black framed chairs use the fabric Nytek in black. Grey framed chairs use Nytek in light grey. Vinyl upholstery is not permitted.

Synchro Glide Series



Shown with optional tCentric Lumbar Support

RECOMMENDED ARMS



tCentric Armrest

Height & Late	ral Adjustable	
Midnight Black TCL \$509	Light Grey TCLG \$524	
Height & Swivel Adjustable		
Midnight Black TC360 \$509	Light Grey TC360G \$52	
Height, Lateral & Swivel Adjustable		

For specifications and *illustrations of the tCentric* armrests, see pages 105-110.

Light Grey TCL360G \$565

Midnight

Black TCL360 \$549

Extra Small XSS \$92 (17 ½"w x 15 ½"d) Small SS N/C (18 ½"w x 17"d)

Plus Size PS \$92 (22"w x 19"d)

Extra Long XLS \$92 (20"w x 21"d)

Extra Deep XPS \$92 (22"w x 21"d)

For graded in upholstery choices see page 116.



		Midnight Black	Light Grey
PRICE	List Price	t-SG	t-SGG
	Grade 1/COM (yd)	\$1,531 (1)	\$1,578 (1)
	Grade 2	\$1,543	\$1,590
LIST	Grade 3	\$1,555	\$1,602
	Grade 4	\$1,567	\$1,614
	Grade 5	\$1,579	\$1,626
	New! Nymatrix (Nymatrix is for use on the seat only).**	\$1,615	\$1,662
	Leather	\$1,810	\$1,857

	Leatrier	\$1,010	\$1,007	
<u> </u>	Backrest	Midnight Black	Light Grey	
ξ.	Dual curve mesh backrest (19" w x 25"h)	•	•	
	5" Patented back height adjustment system	•	•	
5	Seat			
	Dual density molded polyurethane foam		•	
4	Eight ply hárdwood seat structure		•	
5 .	Tailored upholstery on seat pan•	20"w	x 19"d	
9	Synchro Glide Mechanism			
1	Seat tilt lock out	•	•	
} .	Free float	•	•	
١ ٠	Independent back angle adjustment	•	•	
າ ເ	Synchro 2:1 ratio	•	•	
•	Adjustable spring tension	•	•	
Ŀ	2 ½" Depth adjustable seat slider	•	•	
	Pneumatic Lift (seat height)			
Ŀ	125 mmLT pneumatic lift (17" - 21 ½")	•	•	
	Base			
	26" Glass reinforced nylon mid profile base	•	•	
•	5 Dual wheel nylon casters 2	•	•	
•	Boxed weight/size	56 lbs/1	1.7 cu.ft	

2	Seat		Upcharge	Midnight Black	Light Grey		
ONS	Energy Absorbant Memory Foam	EA	\$92	•	•		
OPTI(Triple Density Foam (adds ¼" to seat width & depth)	TDF	\$76	•	•		
9	Non-tailored seat pan	NTS	N/C	•	•		
	Base/Glides/Casters						
	26" Polished aluminum mid-profile base	PMB	\$198	•	•		
	Silver accent casters	CAC	\$113	•	•		
	Dual wheel urethane casters 2		\$54	UC2	GUC2		
	Lifts (seat height)						
	• 70 mm pneumatic lift (16 ½" - 19 ¼")		N/C	70MM	G70MM		
	• 80 mm pneumatic lift (17 ¼" - 20 ¼")		N/C	80MM	G80MM		
	• 100 mm pneumatic lift (17 ¾" - 21 ¾")		N/C	100MM	G100MM		
	• 125 mm pneumatic lift (18 ¼" - 22 ¾")		N/C	125MM	G125MM		
	• 140 mm pneumatic lift (19" - 24 1/4")		N/C	140MM	G140MM		
	• 100 mm chrome pneumatic lift (17 ¾" - 21 ¾")	100MMCH	\$40	•	•		
	• 125 mm chrome pneumatic lift (18 ¼" - 22 ¾")	125MMCH	\$40	•	•		
	• 140 mm chrome pneumatic lift (19" - 24 1/4")	140MMCH	\$40	•	•		
	Additional Options (upholstered in Nytek)						
	tCentric Lumbar support (12"w x 6"h)*		\$135	TLS	TLSG		
	tCentric Air Lumbar 1 (hand pump)*		\$277	TLSAL	TLSALG		
	tCentric Air Lumbar 2 (built-in)*		\$277	TALSC	TALSCG		
	Midnight Black Tailored adjustable headrest*		\$466	AHR	N/A		
	Light Grey Tailored adjustable headrest*		\$506	N/A	AHRG		

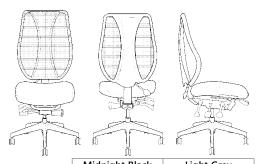
^{*} Black framed chairs use the fabric Nytek in black. Grey framed chairs use Nytek in light grey. Vinyl upholstery is not permitted.



^{**}Specifying Nymatrix on a seat with a different backrest upholstery is considered Combination Upholstery. To calculate the price of the chair, add the price for a full chair in the grade of the backrest material and a full chair in Nymatrix and divide by 2.

[•] Standard on fabric upholstery. Only available on vinyl upholstery by request with a \$23 upcharge.

Multi Tilt Series





Shown with optional tCentric Lumbar Support



tCentric Armrest					
Height & Lateral Adjustable					
Midnight Black TCL \$509	Light Grey TCLG \$524				
Height & Swive	Height & Swivel Adjustable				
Midnight Black TC360 \$509	Light Grey TC360G \$526				
Height, Lateral & Swivel Adjustable					
Midnight Black TCL360 \$549	Light Grey TCL360G \$565				

For specifications and illustrations of the tCentric armrests, see pages 105-110.

Extra Small XSS \$92

(17 ½"w x 15 ½"d)

Small SS N/C

(18 ½"w x 17"d)

Plus Size PS \$92

(22"w x 19"d)

Extra Long XLS \$92 (20"w x 21"d)

Extra Deep XPS \$92

(22"w x 21"d)

For graded in upholstery choices see page 116.

		Midnight Black	Light Grey
щ	List Price	t-MT	t-MTG
PRICE	Grade 1/COM (yd)	\$1,422 (1)	\$1,470 (1)
	Grade 2	\$1,434	\$1,482
5	Grade 3	\$1,446	\$1,494
	Grade 4	\$1,458	\$1,506
	Grade 5	\$1,470	\$1,518
	New! Nymatrix (Nymatrix is for use on the seat only).**	\$1,506	\$1,554
	Leather	\$1.701	\$1.749

Backrest	Midnight Black	Light Grey		
Dual curve mesh backrest (19" w x 25"h)	•	•		
5" Patented back height adjustment system	•	•		
Seat				
Dual density molded polyurethane foam		•		
Eight ply hardwood seat structure		•		
 Tailored upholstery on seat pan[◆] 	20"w	x 19"d		
Multi Tilt Mechanism				
Infinite lock free float	•	•		
Back angle adjustment	•	•		
Adjustable spring tension	•	•		
Infinite forward tilt lock out	•	•		
• 2 ½" Depth adjustable seat slider	•	•		
Pneumatic Lift (seat height)				
• 125 mmLT pneumatic lift (16" - 20 ½")	•	•		
Base				
26" Glass reinforced nylon mid profile base	•	•		
• 5 Dual wheel nylon casters 2	•	•		
Measurements				
Boxed weight/size	56 lbs/	11.7 cu.ft		

Seat		Upcharge	Midnight Black	Light Grey
Energy Absorbant Memory Foam	EA	\$92	•	•
 Triple Density Foam (adds ¼" to seat width & depth) 	TDF	\$76	•	•
Non-tailored seat pan	NTS	N/C	•	•
Base / Glides / Casters				
26" Polished aluminum mid-profile base	PMB	\$198	•	•
Silver accent casters	CAC	\$113	•	•
Dual wheel urethane casters 2		\$54	UC2	GUC2
Lifts (seat height)				
• 70 mm pneumatic lift (15 ½" - 18 ¼")		N/C	70MM	G70MM
• 80 mm pneumatic lift (16 ¼" - 19 ¼")		N/C	80MM	G80MM
• 100 mm pneumatic lift (16 ¾" - 20 ¾")		N/C	100MM	G100MM
• 125 mm pneumatic lift (17 ¼" - 21 ¾")		N/C	125MM	G125MM
• 140 mm pneumatic lift (18" - 23 ¼")		N/C	140MM	G140MM
 100 mm chrome pneumatic lift (16 ¾" - 20 ¾") 	100MMCH	\$40	•	•
• 125 mm chrome pneumatic lift (17 ¼" - 21 ¾")	125MMCH	\$40	•	•
 140 mm chrome pneumatic lift (18" - 23 ¼") 	140MMCH	\$40	•	•
Additional Options (upholstered in Nytek)				
 tCentric Lumbar support (12"w x 6"h)* 		\$135	TLS	TLSG
tCentric Air Lumbar 1 (hand pump)*		\$277	TLSAL	TLSALG
tCentric Air Lumbar 2 (built-in)*		\$277	TALSC	TALSCG
Midnight Black Tailored adjustable headrest*		\$466	AHR	N/A
Light Grey Tailored adjustable headrest*		\$506	N/A	AHRG



^{**}Specifying Nymatrix on a seat with a different backrest upholstery is considered Combination Upholstery. To calculate the price of the chair, add the price for a full chair in the grade of the backrest material and a full chair in Nymatrix and divide by 2.

[•] Standard on fabric upholstery. Only available on vinyl upholstery by request with a \$23 upcharge.

^{*} Black framed chairs use the fabric Nytek in black. Grey framed chairs use Nytek in light grey. Vinyl upholstery is not permitted.

Boardroom Series



Shown with optional tCentric Lumbar Support



The All Mesh tCentric Hybrid can only use the TC Armrests.

tCentric Armrest				
Height & Lateral Adjustable				
Midnight Black TCL \$509	Light Grey TCLG \$524			
Height & Swivel Adjustable				
Midnight Black Light Grey TC360 \$509 TC360G \$52				
Height, Lateral & Swivel Adjustable				
Midnight Black TCL360 \$549	Light Grey TCL360G \$565			

For specifications and illustrations of the tCentric armrests, see pages 105-110.

Extra Small XSS \$92 (17 ½"w x 15 ½"d)

Small SS N/C

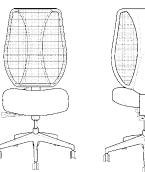
(18 ½"w x 17"d)

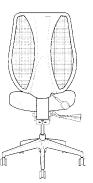
Plus Size PS \$92 (22"w x 19"d)

Extra Long XLS \$92 (20"w x 21"d)

Extra Deep XPS \$92 (22"w x 21"d)

For graded in upholstery choices see page 116.







t Price		
t File	t-BR	t-BRG
Grade 1/COM (yd)	\$1,143 (1)	\$1,198 (1)
Grade 2	\$1,155	\$1,210
Grade 3	\$1,167	\$1,222
Grade 4	\$1,179	\$1,234
Grade 5	\$1,191	\$1,246
New! Nymatrix (Nymatrix is for use on the seat only).**	\$1,227	\$1,282
Leather	\$1,422	\$1,477
	Grade 2 Grade 3 Grade 4 Grade 5 New! Nymatrix (Nymatrix is for use on the seat only).**	Grade 2 \$1,155 Grade 3 \$1,167 Grade 4 \$1,179 Grade 5 \$1,191 New! Nymatrix (Nymatrix is for use on the seat only).** \$1,227

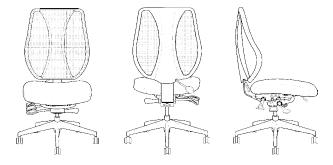
Backrest	Midnight Black	Light Grey			
Dual curve mesh backrest (19" w x 25"h)	•	•			
5" Patented back height adjustment system	•	•			
Seat	Seat				
Dual density molded polyurethane foam		•			
Eight ply hardwood seat structure		•			
Tailored upholstery on seat pan	20"w	x 19"d			
Boardroom Mechanism					
Single lock free float	•	•			
Seat height	•	•			
Adjustable spring tension	•	•			
Pneumatic Lift (seat height)					
• 125 mm pneumatic lift (16 ¼" - 20 ¾")	•	•			
Base					
26" Glass reinforced nylon mid profile base	•	•			
5 Dual wheel nylon casters 2	•	•			
Measurements	·				
Boxed weight/size	56 lbs/	11.7 cu.ft			

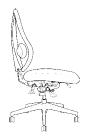
	Seat		Upcharge	Midnight Black	Light Grey
ş				Wildingiit Black	Light Grey
Ó	Energy Absorbant Memory Foam	EA	\$92	•	•
OPTIONS	 Triple Density Foam (adds ¼" to seat width & depth) 	TDF	\$76	•	•
Ö	Non-tailored seat pan	NTS	N/C	•	•
	Base / Glides / Casters				
	26" Polished aluminum mid-profile base	PMB	\$198	•	•
	Silver accent casters	CAC	\$113	•	•
	Dual wheel urethane caster 2		\$54	UC2	GUC2
	Lifts (seat height)				
	• 140 mm pneumatic lift (17" - 22 1/4")		N/C	140MM	G140MM
	• 140 mm chrome pneumatic lift (17" - 22 ¼")	140MMCH	\$40	•	•
	Additional Options (upholstered in Nytek)				
	tCentric Lumbar support (12"w x 6"h)*		\$135	TLS	TLSG
	tCentric Air Lumbar 1 (hand pump)*		\$277	TLSAL	TLSALG
	tCentric Air Lumbar 2 (built-in)*		\$277	TALSC	TALSCG
	Midnight Black Tailored adjustable headrest*		\$466	AHR	N/A
	Light Grey Tailored adjustable headrest*		\$506	N/A	AHRG

- **Specifying Nymatrix on a seat with a different backrest upholstery is considered Combination Upholstery. To calculate the price of the chair, add the price for a full chair in the grade of the backrest material and a full chair in Nymatrix and divide by 2.
- ullet Standard on fabric upholstery. Only available on vinyl upholstery by request with a \$23 upcharge.
- * Black framed chairs use the fabric Nytek in black. Grey framed chairs use Nytek in light grey. Vinyl upholstery is not permitted.



Knee Tilt Series





Shown with optional tCentric Lumbar Support



tCentric Armrest Height & Lateral Adjustable (Midnight Black) TCL \$509

tCentric Armrest Height & Swivel Adjustable (Midnight Black) TC360 \$509

tCentric Armrest Height, Lateral & Swivel (Midnight Black)

TCL360 \$549

For specifications and *illustrations of the tCentric* armrests, see pages 105-110.

Extra Small XSS \$92 (17 ½"w x 15 ½"d) Small SS N/C

(18 ½"w x 17"d)

Plus Size PS \$92 (22"w x 19"d)

Extra Long XLS \$92 (20"w x 21"d)

Extra Deep XPS \$92 (22"w x 21"d)

For graded in upholstery choices see page 116.

		Midnight Black
щ	List Price	t-KT
PRICE	Grade 1/COM (yd)	\$1,531 (1)
	Grade 2	\$1,543
LIST	Grade 3	\$1,555
	Grade 4	\$1,567
	Grade 5	\$1,579
	New! Nymatrix (Nymatrix is for use on the seat only).**	\$1,615
	Leather	\$1,810

Backrest		
Midnight Black Dual curve mesh backrest (19" w x 25"h)	•	
5" Patented back height adjustment system	•	
Seat '		
 Dual density molded polyurethane foam Eight ply hardwood seat structure Tailored upholstery on seat pan 	20"w x 19"d	
Knee Tilt Mechanism	20 W X 13 U	
 Infinite lock free float Back angle adjustment Adjustable spring tension 2 ½" Depth adjustable seat slider 	:	
Pneumatic Lift (seat height)		
• 125 mmLT midnight black pneumatic lift (16 ½" - 21")	•	
Base		
 Midnight Black 26" Glass reinforced nylon mid profile base 5 Dual wheel nylon casters 2 	•	
Measurements		
Boxed weight/size	56 lbs/11.7 cu.ft	

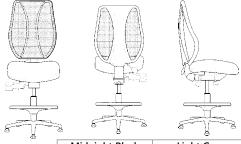
Seat		Upcharge
Energy Absorbant Memory Foam	EA	\$92
Triple Density Foam (adds ¼" to seat width & depth)	TDF	\$76
Non-tailored seat pan	NTS	N/C
Base / Glides / Casters		
26" Polished aluminum mid-profile base	PMB	\$198
Silver accent casters	CAC	\$113
Dual wheel urethane caster 2	UC2	\$54
Lifts (seat height)		
• 125 mm pneumatic lift (17 ¾" – 22 ¼")	125MM	N/C
• 140 mm pneumatic lift (18 ¾" - 23 ¾")	140MM	N/C
• 125 mm chrome pneumatic lift (17 ½" – 22")	125MMCH	\$40
• 140 mm chrome pneumatic lift (18 ¼" - 23 ½")	140MMCH	\$40
Additional Options (upholstered in Nytek)		
tCentric Lumbar support (12"w x 6"h)*	TLS	\$135
tCentric Air Lumbar 1 (hand pump)*	TLSAL	\$277
tCentric Air Lumbar 2 (built-in)*	TALSC	\$277
Midnight Black Tailored adjustable headrest*	AHR	\$466

^{**}Specifying Nymatrix on a seat with a different backrest upholstery is considered Combination Upholstery. To calculate the price of the chair, add the price for a full chair in the grade of the backrest material and a full chair in Nymatrix and divide by 2.



^{*} Standard on fabric upholstery. Only available on vinyl upholstery by request with a \$23 upcharge.

Foam and Fabric Seat Counter Height Series





Shown with optional tCentric Lumbar Support

RECOMMENDED ARMS



tCentric Armrest			
Height & Lateral Adjustable			
Midnight Black Light Grey TCL \$509 TCLG \$524			
Height & Swivel Adjustable			
Midnight Black TC360 \$509	Light Grey TC360G \$526		
Height, Lateral & Swivel			

Midnight Black	Light Grey
TCL360 \$549	TCL360G \$565

For specifications and illustrations of the tCentric armrests, see pages 105-110.

SEAT SIZE OPTIONS

Extra Small XSS \$92 (17 ½"w x 15 ½"d)

Small SS N/C (18 ½"w x 17"d)

Adjustable

Plus Size PS \$92 (22"w x 19"d)

Extra Long XLS \$92 (20"w x 21"d)

Extra Deep XPS \$92

(22"w x 21"d)

For graded in upholstery choices see page 116.

		Midnight Black	Light Grey
ų	List Price	t-CH	t-CHG
PPICE	Grade 1/COM (yd)	\$1,443 (1)	\$1,494 (1)
		\$1,455	\$1,506
7	Grade 3	\$1,467	\$1,518
	Grade 4	\$1,479	\$1,530
	Grade 5	\$1,491	\$1,542
	New! Nymatrix (Nymatrix is for use on the seat only).**	\$1,527	\$1,578
	Leather	\$1,722	\$1,773

Backrest	Midnight Black	Light Grey			
Dual curve mesh backrest (19" w x 25"h)	•	•			
5" Patented back height adjustment system	•	•			
Seat					
Dual density molded polyurethane foam	•	•			
Eight ply hardwood seat structure	•	•			
 Tailored upholstery on seat pan[◆] 	20"w x 19"d	20"w x 19"d			
Counter Height Mechanism					
Independent back angle adjustment	•	•			
Fixed seat	•	•			
Seat height	•	•			
Pneumatic Lift					
• 200 mm pneumatic lift (23" - 29 ½")	•	•			
Base					
26" Glass reinforced nylon mid profile base	•	•			
• 20" diameter aluminum, height adjustable footring; 1 ¾" foot platform	•	•			
• 2 ¼" Glides	•	•			
Measurements					
Boxed weight/size	56 lbs/6	.7 cu.ft			

S	Seat		Upcharge	Midnight Black	Light Grey
ONS	Energy Absorbant Memory Foam	EA	\$92	•	•
OPTI(Triple Density Foam (adds ¼" to seat width & depth)	TDF	\$76	•	•
Ö	Non-tailored seat pan	NTS	N/C	•	•
	Base / Glides / Casters				
	Lock-on urethane casters	LON	\$188	•	•
	Lock-off urethane casters	LOF	\$89	•	•
	Dual wheel nylon casters 2		N/C	NC2	GNC2
	Dual wheel urethane casters 2		\$54	UC2	GUC2
	Single wheel nylon casters	SW	\$74	•	•
	Single wheel urethane casters	SWU	\$89	•	•
	Lifts (seat height)				
	• 157 mm pneumatic lift (18 ¼" - 23 ¾")		N/C	157MM	G157MM
	• 267 mm pneumatic lift (24 ¼" - 34 ¼")		\$8	267MM	G267MM
	Mechanisms				
	Modified Multi Tilt Mechanism (Seat slider, height and back angle adjustment only)	MT	\$171	•	•
	Dedicated Task 2 Mechanism	DT2	N/C	•	•
	Additional Options (upholstered in Nytek)				
	tCentric Lumbar support (12"w x 6"h)*		\$135	TLS	TLSG
	tCentric Air Lumbar 1 (hand pump)*		\$277	TLSAL	TLSALG
	tCentric Air Lumbar 2 (built-in)*		\$277	TALSC	TALSCG
	Midnight Black Tailored adjustable headrest*		\$466	AHR	N/A
	Light Grey Tailored adjustable headrest*		\$506	N/A	AHRG

^{**}Specifying Nymatrix on a seat with a different backrest upholstery is considered Combination Upholstery. To calculate the price of the chair, add the price for a full chair in the grade of the backrest material and a full chair in Nymatrix and divide by 2.

^{*} Black framed chairs use the fabric Nytek in black. Grey framed chairs use Nytek in light grey. Vinyl upholstery is not permitted.



^{*} Standard on fabric upholstery. Only available on vinyl upholstery by request with a \$23 upcharge.

tCentric Hybrid[™]

Guest Chair

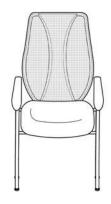
The tCentric Hybrid Guest Chair has the unmistakable backrest design and breathable comfort of the tCentric Hybrid high performance task chair. Incorporating the latest high-tech elastomeric mesh, the tCentric Hybrid's backrest is tensioned for optimal support.

The perfect companion for your tCentric Hybrid office chair.



$tCentric\ Hybrid^{{}^{\scriptscriptstyle{\mathsf{TM}}}}$

Guest Chair





LIST PRICE	List Price	t-GUESTMB (Midnight Black)
	Grade 1/COM (yd)	\$1,209
	Grade 2	\$1,221
	Grade 3	\$1,233
	Grade 4	\$1,245
	Grade 5	\$1,257
	Nymatrix (Nymatrix is for use on the seat only).**	\$1,293
	Leather	\$1,488

Backrest			
Elastomeric mesh	25"h x 19"w		
Height from seat: 25"	25 11 × 15 W		
Seat			
Dual density molded polyurethane foam			
Tailored upholstery on seat pan	19"w x 22"d		
Your choice of fabric, vinyl, or leather seat upholstery			
Seat Height: 18"			
Armrest			
Armrest clearance: 19 ¼"	2"w x 11 ½"d		
Armrest height: 8"			
Frame			
Welded steel tubular frame	•		
• 14 Gauge, %" steel tube frame	•		
Kick back legs for stability with durable custom glides	•		
Black textured semi-gloss powder coat paint	•		
Glass filled nylon arms	•		
Measurements			
Overall dimensions	23 ¾"w x 24"d x 41"h		



The new and improved

All the benefits of airflow and the proven ergonomic support of a foam and fabric offering, now with improved comfort and appearance. The airCentric 2 combines a sophisticated aesthetic with modular design, full adjustability and airflow comfort.



Synchro Glide Series

(Available in Midnight Black and Light Grey Frame)







RECOMMENDED ARMS



tCentric Armrest		
Height & Lateral Adjustable		
Midnight Black TCL \$509	Light Grey TCLG \$524	
Height & Swivel Adjustable		
Midnight Black TC360 \$509	Light Grey TC360G \$526	
Height, Lateral & Swivel Adjustable		
Midnight Black	Light Grey	
TCL360 \$549	TCL360G \$565	

Light Grey and Midnight Black options cannot be mixed. Additional arm options: 103-109.

SEAT OPTIONS

Extra Small XSS \$92 (17 ½"w x 15 ½"d)

Small SS N/C

(18 ½"w x 17"d)

Standard LS N/C

(20"w x 19"d)

Plus Size PS \$92

(22"w x 19"d)

Extra Long XLS \$92

(20"w x 21"d)

For graded in upholstery choices see page 116.

		Midnight Black	Light Grey
щ	List Price	air2-SG	air2-SGG
PRICE	Air Knit	\$1,455	\$1,504
	Grade 1/COM (yd)	\$1,455 (1 1/2)	\$1,504 (1 1/2)
LIST	Grade 2	\$1,470	\$1,519
	Grade 3	\$1,485	\$1,534
	Grade 4	\$1,500	\$1,549
	Grade 5	\$1,515	\$1,564
	Leather	\$1,850	\$1,899
	Perforated Leather	\$1,995	\$2,044
	Perforated Leather/Fabric	\$1,760	\$1,809

Backrest	Midnight Black	Light Grey			
Front upholstered dual curve backrest	19" w x 24"h	19" w x 24"h			
Proprietary airflow molded polyurethane foam and structure	•	•			
5" Patented back height adjustment system	•	•			
back cap with airflow vents	•	•			
Seat					
Dual density molded polyurethane foam	•				
Eight ply hardwood seat sturcture seat pan	20"w x	19"d			
Tailored upholstery on seat pan	•				
Synchro Glide Mechanism					
Seat tilt lock out	•	•			
Free float	•	•			
Independent back angle adjustment	•	•			
Synchro 2:1 ratio	•	•			
Adjustable spring tension	•	•			
• 2 ½" Depth adjustable seat slider	•	•			
Pneumatic Lift (seat height)					
• 125 mmLT pneumatic lift (17" - 21 ½")	•	•			
Base					
26" Glass reinforced nylon mid-profile base	•	•			
5 Dual wheel nylon casters 2	•	•			
Measurements					
Boxed weight/size	56 lbs/11.	7 cu.ft			

	Seat		Upcharge	Midnight Black	Light Grey	
NO.	Energy absorbant memory foam	EA	\$92	•	•	
Ē	Triple density foam (adds ¼" to seat width & depth)	TDF	\$76	•	•	
ō	Non-tailored seat pan	NTS	N/C	•	•	
	Base / Glides / Casters					
•	26" Glass Reinforced Nylon Base	26NB	(\$12)	•	•	
	26" Polished aluminum mid-profile base	PMB	\$198	•	•	
	Silver accent casters	CAC	\$113	•	•	
•	Dual wheel urethane casters 2		\$54	UC2	GUC2	
•	Single wheel nylon casters	SW	\$74	•	•	
•	Single wheel urethane casters	SWU	\$82	•	•	
·	2 ¼" Glides	2G	N/C	•	•	
Į.	Lifts (seat height)					
•	80 mm pneumatic lift (17 ¼" - 20 ¼")		N/C	80MM	G80MM	
•	100 mm pneumatic lift (17 ¾" - 21 ¾")		N/C	100MM	G100MM	
•	140 mm pneumatic lift (19" - 24 ¼")		N/C	140MM	G140MM	
/	Additional Options					
·	Air lumbar		\$189	AL	ALG	
	Air thoracic		\$222	AT	ATG	
•	Midnight Black tailored adjustable headrest*		\$466	AHR	N/A	
	Light Grey tailored adjustable headrest*		\$506	N/A	AHRG	

^{† 70}mm and 80mm lifts come with the 26" Glass reinforced nylon mid-profile base as standard.

^{*} Black framed chairs use the fabric Nytek in black. Grey framed chairs use Nytek in light grey. Vinyl upholstery is not permitted.



[•] Standard on fabric upholstery. Only available on vinyl upholstery by request with a \$23 upcharge.

Multi Tilt Series

(Available in Midnight Black and Light Grey Frame)





tCentric Armrest Height & Lateral Adjustable			
			Midnight Black TCL \$509
Height & Swivel Adjustable			
Midnight Black TC360 \$509	Light Grey TC360G \$526		
Height, Lateral & Swivel Adjustable			
Midnight Black TCL360 \$549	Light Grey TCL360G \$565		

Light Grey and Midnight Black options cannot be mixed. Additional arm options: 103-109.

Extra Small XSS \$92

(17 ½"w x 15 ½"d)

Small SS N/C

(18 ½"w x 17"d)

Standard LS N/C (20"w x 19"d)

Plus Size PS \$92

(22"w x 19"d)

Extra Long XLS \$92

(20"w x 21"d)

For graded in upholstery choices see page 116.



56 lbs/11.7 cu.ft



		Midnight Black	Light Grey
щ	List Price	air2-MT	air2-MTG
PRICE	Air Knit	\$1,343	\$1,394
	Grade 1/COM (yd)	\$1,343 (1 1/2)	\$1,394 (1 1/2)
LIST	Grade 2	\$1,358	\$1,409
	Grade 3	\$1,373	\$1,424
	Grade 4	\$1,388	\$1,439
	Grade 5	\$1,403	\$1,454
	Leather	\$1,738	\$1,789
	Perforated Leather	\$1,883	\$1,934
	Perforated Leather/Fabric	\$1,648	\$1,699

Backrest		Midnight Black	Light Grey			
Front upholstered dual curve backrest Proprietary airflow molded polyurethane foam and structure 5" Patented back height adjustment system back cap with airflow vents		19" w x 24"h • •	19" w x 24"h • •			
Seat	Seat					
Dual density molded poEight ply hardwood seatTailored upholstery on so	sturcture seat pan	20"w x	19"d			
Multi Tilt Mechanism	Multi Tilt Mechanism					
Infinite lock free floatBack angle adjustmentAdjustable spring tension	Infinite forward tilt lock out 2 ½" Depth adjustable seat slider	:	:			
Pneumatic Lift (seat height)						
125 mmLT pneumatic lift	(16" - 20 ½")	•	•			
Base						
26" Glass reinforced nylo5 Dual wheel nylon casto		•	•			
Measurements						

PTIONS	Seat		Upcharge	Midnight Black	Light Grey
	Energy absorbant memory foam	EA	\$92	•	•
	Triple density foam (adds ¼" to seat width & depth)	TDF	\$76	•	•
ō	Non-tailored seat pan	NTS	N/C	•	•
	Base / Glides / Casters				
	26" Glass Reinforced Nylon Base	26NB	(\$12)	•	•
	26" Polished aluminum mid-profile base	PMB	\$198	•	•
	Silver accent casters	CAC	\$113	•	•
	Dual wheel urethane casters 2		\$54	UC2	GUC2
	Single wheel nylon casters	SW	\$74	•	•
	Single wheel urethane casters	SWU	\$82	•	•
	• 2 ¼" Glides	2G	N/C	•	•
	Lifts (seat height)				
	• 80 mm pneumatic lift (16 ¼" - 19 ¼") [†]		N/C	80MM	G80MM
	• 100 mm pneumatic lift (16 ¾" - 20 ½")		N/C	100MM	G100MM
	• 140 mm pneumatic lift (18" - 23 1/4")		N/C	140MM	G140MM
	Additional Options				
	Air lumbar		\$189	AL	ALG
	Air thoracic		\$222	AT	ATG
	Tailored adjustable headrest *		\$466	AHR	N/A
	Tailored adjustable headrest *		\$506	N/A	AHRG
	24 Hour Multi Tilt Mechanism **	24MT	\$387	•	N/A
		•			

^{† 80}mm lifts come with the 26" Glass reinforced nylon mid-profile base as standard.

• Boxed weight/size



^{*} Black framed chairs use the fabric Nytek in black. Grey framed chairs use Nytek in light grey. Vinyl upholstery is not permitted.

^{*} Standard on fabric upholstery. Only available on vinyl upholstery by request with a \$23 upcharge.

^{**} Warranted for 24 hour use up to a weight of 300 lbs.

Knee Tilt Series







RECOMMENDED ARMS



TC Armrest Height & Lateral Adjustable TCL \$509

TC Armrest Height & Swivel Adjustable TC360 \$509

TC Armrest Height, Lateral & Swivel TCL360 \$549

For specifications, illustrations and additional arm options, see pages 105-110.

SEAT OPTIONS

Extra Small XSS \$92

(17 ½"w x 15 ½"d)

Small SS N/C

(18 ½"w x 17"d)

Standard LS N/C

(20"w x 19"d)

Plus Size PS \$92

(22"w x 19"d)

Extra Long XLS \$92 (20"w x 21"d)

For graded in upholstery choices see page 116.

		Midnight Black
PRICE	List Price	air2-KT
	Air Knit	\$1,455
	Grade 1/COM (yd)	\$1,455 (1 1/2)
LIST	Grade 2	\$1,470
	• Grade 3	\$1,485
	Grade 4	\$1,500
	Grade 5	\$1,515
	Leather	\$1,850
	Perforated Leather	\$1,995
	Perforated Leather/Fabric	\$1,760

Backrest	air2-KT			
Front upholstered dual curve backrest	19" w x 24"h			
 Proprietary airflow molded polyurethane foam and structure 	•			
5" Patented back height adjustment system	•			
back cap with airflow vents	•			
Seat				
Dual density molded polyurethane foam	•			
Eight ply hardwood seat sturcture seat pan	20"w x 19"d			
 Tailored upholstery on seat pan 	•			
Knee Tilt Mechanism				
Infinite lock free float	•			
Back angle adjustment	•			
Adjustable spring tension	•			
• 2 ½" Depth adjustable seat slider	•			
Pneumatic Lift (seat height)				
• 125 mmLT pneumatic lift (16 ½"-21")	•			
Base				
26" Glass reinforced nylon mid-profile base	•			
• 5 Dual wheel nylon casters 2	•			
Measurements				
Boxed weight/size	56 lbs/11.7 cu.ft			

Seat		Upcharge		
Energy absorbant memory foam	EA	\$92		
Triple density foam (adds ¼" to seat width & depth)	TDF	\$76		
Non-tailored seat pan	NTS	N/C		
Base / Glides / Casters				
26" Glass Reinforced Nylon Base	26NB	(\$12)		
26" Polished aluminum mid-profile base	PMB	\$198		
Silver accent casters	CAC	\$113		
Dual wheel urethane casters 2	UC2	\$54		
Single wheel nylon casters	SW	\$74		
Single wheel urethane casters	SWU	\$82		
• 2 ¼" Glides	2G	N/C		
Lifts (seat height)				
• 100 mm pneumatic lift (17 ¼" - 21 ¼")	100MM	N/C		
• 140 mm pneumatic lift (18 ¾" - 23 ¾")	140MM	N/C		
Additional Options				
Air lumbar	AL	\$189		
Air thoracic	AT	\$222		
Tailored adjustable headrest*	AHR	\$466		

[•] Standard on fabric upholstery. Only available on vinyl upholstery by request with a \$23 upcharge.

^{*} Black framed chairs use the fabric Nytek in black. Grey framed chairs use Nytek in light grey. Vinyl upholstery is not permitted.



Boardroom Series

(Available in Midnight Black and Light Grey Frame)







RECOMMENDED ARMS



tCentric Armrest				
Height & Lateral Adjustable				
Midnight Black Light Grey TCL \$509 TCLG \$524				
Height & Swivel Adjustable				
Midnight Black TC360 \$509				
Height, Lateral & Swivel				

Adjustable				
Midnight Black	Light Grey			
TCL360 \$549	TCL360G \$565			

Light Grey and Midnight Black options cannot be mixed. Additional arm options: 103-109.

		Midnight Black	Light Grey
LIST PRICE	List Price	air2-BR	air2-BRG
	Air Knit	\$1,081	\$1,122
	Grade 1/COM (yd)	\$1,081(1 1/2)	\$1,122 (1 1/2)
	Grade 2	\$1,096	\$1,137
	Grade 3	\$1,111	\$1,152
	Grade 4	\$1,126	\$1,167
	Grade 5	\$1,141	\$1,182
	Leather	\$1,476	\$1,517
	Perforated Leather	\$1,621	\$1,662
	Perforated Leather/Fabric	\$1,386	\$1,427

Backrest	Midnight Black	Light Grey		
Front upholstered dual curve backrest	19" w x 24"h	19" w x 24"h		
Proprietary airflow molded polyurethane foam and structure	•	•		
5" Patented back height adjustment system	•	•		
back cap with airflow vents	•	•		
Seat				
Dual density molded polyurethane foam	•			
Eight ply hardwood seat sturcture seat pan	20"w x 19"d			
Tailored upholstery on seat pan	•			
Boardroom Mechanism				
Single lock free float	•	•		
Seat height	•	•		
Adjustable spring tension	•	•		
Pneumatic Lift (seat height)				
• 125 mm pneumatic lift (16 ¼" - 20 ¾")	•	•		
Base				
26" Glass reinforced nylon mid-profile base	•	•		
5 Dual wheel nylon casters 2	•	•		
Measurements				
Boxed weight/size	56 lbs/1°	1.7 cu.ft		

Seat		Upcharge	Midnight Black	Light Grey		
Triple density foam (adds ¼" to seat width & depth)	TDF	\$76	•	•		
Non-tailored seat pan	NTS	N/C	•	•		
Base / Glides / Casters	Base / Glides / Casters					
26" Glass Reinforced Nylon Base	26NB	(\$12)	•	•		
26" Polished aluminum mid-profile base	PMB	\$198	•	•		
Silver accent casters	CAC	\$114	•	•		
Dual wheel urethane casters 2		\$54	UC2	GUC2		
Lifts (seat height)						
• 80 mm pneumatic lift (15 ¼"-18 ¼")		N/C	80MM	G80MM		
• 100 mm pneumatic lift (15 ¾"-19 ¾")		N/C	100MM	G100MM		
• 140 mm pneumatic lift (17"-22 ¼")		N/C	140MM	G140MM		

[•] Standard on fabric upholstery. Only available on vinyl upholstery by request with a \$23 upcharge.

SEAT OPTIONS

Extra Small XSS \$92 (17 ½"w x 15 ½"d)

Small SS N/C

(18 ½"w x 17"d)

Standard LS $\,\text{N/C}$

(20"w x 19"d) **Plus Size PS** \$92

(22"w x 19"d)

Extra Long XLS \$92 (20"w x 21"d)

For graded in upholstery choices see page 116.



^{*} Black framed chairs use the fabric Nytek in black. Grey framed chairs use Nytek in light grey. Vinyl upholstery is not permitted.

Counter Height Series





RECOMMENDED ARMS



tCentric Armrest				
Height & Lateral Adjustable				
Midnight Light Grey				
Black TCLG \$524				
TCL \$509				
Height & Swivel Adjustable				

Midnight Light Grey
Black
TC360 \$509

Height, Lateral & Swivel
Adjustable
Midnight Light Grey

Black TCL360G \$565

Light Grey and Midnight Black options cannot be mixed. Additional arm options: 103-109.

SEAT OPTIONS

Extra Small XSS \$92 (17 ½"w x 15 ½"d)

Small SS N/C (18 ½"w x 17"d)

Standard LS N/C

(20"w x 19"d) **Plus Size PS** \$92

(22"w x 19"d)

Extra Long XLS \$92 (20"w x 21"d)

For graded in upholstery choices see page 116.

		Midnight Black	Light Grey
щ	List Price	air2-CH	air2-CHG
LIST PRICE	Air Knit	\$1,366	\$1,417
	Grade 1/COM (yd)	\$1,366 (1 1/2)	\$1,417 (1 1/2)
	Grade 2	\$1,381	\$1,432
	Grade 3	\$1,396	\$1,447
	Grade 4	\$1,411	\$1,462
	Grade 5	\$1,426	\$1,477
	Leather	\$1,761	\$1,812
	Perforated Leather	\$1,906	\$1,957
	Perforated Leather/Fabric	\$1,671	\$1,722

Backrest	Midnight Black	Light Grey			
Front upholstered dual curve backrest Proprietary airflow molded polyurethane foam and structure	19" w x 24"h	19" w x 24"h •			
5" Patented back height adjustment systemback cap with airflow vents	•	•			
Seat					
 Dual density molded polyurethane foam Eight ply hardwood seat sturcture seat pan Tailored upholstery on seat pan 	• 20"w x 19"d •				
Counter Height Mechanism					
Independent back angle adjustmentFixed seatSeat height	•	•			
Pneumatic Lift (seat height)					
• 200 mm pneumatic lift (23" - 29 ½")	•	•			
ase					
 26" Glass reinforced nylon mid-profile base 20" diameter aluminum, height adjustable footring; 1.75" foot platform 2 ¼" Glides 	:	:			
Measurements					
Boxed weight/size	56 lbs/11.7	cuft			

Seat		Upcharge	Midnight Black	Light Grey
Triple Density Foam (adds ¼" to seat width & depth)	TDF	\$76	•	•
Non-tailored seat pan	NTS	N/C	•	•
Base/Glides/Casters				
Lock-on urethane casters	LON	\$188	•	•
Lock-off urethane casters	LOF	\$89	•	•
Dual wheel nylon casters		N/C	NC2	GNC2
Dual wheel urethane casters 2		\$54	UC2	GUC2
Single wheel nylon casters	SW	\$74	•	•
Single wheel urethane casters	SWU	\$82	•	•
Lifts (seat height)				
• 157 mm pneumatic lift (18 ¼" - 23 ¾")		N/C	157MM	G157MM
• 267 mm pneumatic lift (24 ¼" - 34 ¼")		\$8	267MM	G267MM
Additional Options				
Modified Multi Tilt Mechanism (Seat slider, height and back angle adjustment only)	MT	\$171	•	•
Dedicated Task 2 Mechanism	DT2	N/C	•	•

Standard on fabric upholstery. Only available on vinyl upholstery by request with a \$23 upcharge.

* Black framed chairs use the fabric Nytek in black. Grey framed chairs use Nytek in light grey. Vinyl upholstery is not permitted.



$airCentric^{\text{\tiny{M}}}$

Stacker

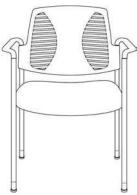
The airCentric[™] stacker chair provides a modern aesthetic with a unique airflow backrest complementing the design of the airCentric 2 ergonomic task chair.

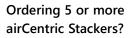


$airCentric^{\text{\tiny{M}}}$

Stacker

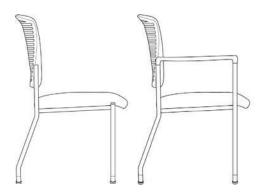






Take 15% off list price in addition to regular dealer discount.

Stackers must be shipped in increments of 5 (e.g. 5, 10, 25)



щ		Midnight Black	Midnight Black	Light Grey	Light Grey
PRIC	List Price	air2-STACKER (without arms)	air2-STACKER-A (with arms)	air2G-STACKER (without arms)	air2G-STACKER-A (with arms)
E	Grade 1/COM (yd)	\$533	\$597	\$583	\$647
LI S	Grade 2	\$548	\$612	\$598	\$662
	Grade 3	\$563	\$627	\$613	\$677
	Grade 4	\$578	\$642	\$628	\$692
	Grade 5	\$593	\$657	\$643	\$707
	Leather	\$928	\$992	\$978	\$1,042

Backrest		
Dual curve backrest	•	•
Back height from seat: 16 ½ inches	18 ¼"w x 14 ½"h	18 ¼"w x 14 ½"h
Seat		
Dual curve waterfall seat	•	•
Tailored upholstery on seat pan	18 ½"w x 19 ½"d	18 ½"w x 19 ½"d
Seat Height: 17"	•	•
Armrest		
Distance between arms: 20 ¾"	N/A	2"w x 11 ½"d
Armrest height from seat: 8 ½"		
Frame		
Welded steel tubular frame	•	•
• 14 Gauge, %" steel tube frame	•	•
Kick back legs for stability with durable custom glides	•	•
Black textured semi-gloss powder coat paint	•	•
Glass filled nylon arms	N/A	•
Measurements		
Overall dimensions	20"w x 19"d x 31"h	23 ½"w x 19"d x 31"h
Boxed weight/size	21 lbs/13 cu.ft	24 lbs/13 cu.ft
Shipped 2 per carton	42 lbs	48 lbs

OPTION	Base/Glides/Casters			Stacker with Arms	Stacker without Arms	
	Nylon stacker casters	NSC	\$69	•	•	
	Urethane stacker casters	USC	\$104	•	•	
	Additional Options					
	 Cart (23"w x 29 ¾"l x 14 ¾"h) Stackable 6 units high without cart and 10 units high with cart 	CART	\$495	•	•	
	Ganging clips (set of 2) chair with no arms	GCNA	\$50	N/A	•	



$geoCentric^{\scriptscriptstyle{\top}}$

Ultimate adjustability.

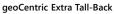
The most versatile, functional and adaptable seating system on the market. The geoCentric series provides the ideal seating solution for all office requirements including multi task, multi user, dedicated tasks and general office work.



geoCentric™

Dedicated Task Series









Black **Back Cap PBCMBF**

Standard on vinyl and PVC Free (vinyl like) upholsteries. Ideal for extra durability and cleanability.



4" Adjustable T-Arm 4ATAOT \$317



3" Adjustable T-Arm 3ATAOT \$208

For specifications, illustrations and additional arm options, see pages 105-110.

SEAT SIZE OPTIONS

Extra Small XSS \$92 (17 ½"w x 15 ½"d)

Small SS N/C

(18 ½"w x 17"d)

Plus Size PS \$92 (22"w x 19"d)

Extra Long XLS \$92 (20"w x 21"d)

Extra Deep XPS \$92 (22"w x 21"d)

* Black framed chairs use the fabric Nytek in black. Vinyl upholstery is not permitted.

		Ŭ,	й	ä ä
щ	List Price	geo-MB-DT2	geo-TB-DT2	geo-XTB-DT2
PRICE	Grade 1/COM (yd)	\$1,060 (1 ½)	\$1,092 (2)	\$1,217 (2)
<u>a</u>	Grade 2	\$1,085	\$1,122	\$1,252
LIST	Grade 3	\$1,110	\$1,152	\$1,287
	Grade 4	\$1,135	\$1,182	\$1,322
	Grade 5	\$1,160	\$1,212	\$1,357
	Leather Match	\$1,405	\$1,467	\$1,627
	Leather	\$1,630	\$1,697	\$1,867
	Black back cap standard with vinyl, PVC-free (vinyl-like) upholsteries	(\$17)	N/A	N/A

S	Backrest	geo-MB-DT2	geo-TB-DT2	geo-XTB-DT2			
Z	5" Patented back height adjustment system	•	•	•			
Ĕ	Fully upholstered dual curve backrest	17"w x 19"h	17"w x 21"h	19"w x 25"h			
S	Seat						
SPECIFI	Dual density molded polyurethane foam	•	•	•			
	Eight ply hardwood seat structure seat pan	•	•	•			
	 Tailored upholstery on seat pan* 	20"w x 19"d	20"w x 19"d	20"w x 19"d			
ARD	Dedicated Task 2 Mechanism						
A	Independent back angle adjustment	•	•	•			
	Seat angle adjustment	•	•	•			
Æ	Seat height	•	•	•			
S	Pneumatic Lift (seat height)						
	• 125 mmLT pneumatic lift (14" - 18 ½")	•	•	•			
	Base						
	26" Glass reinforced nylon mid-profile base	•	•	•			
	5 Dual wheel nylon casters 2	•	•	•			
	Measurements						
	Boxed weight/size	42 lbs/6.7 cu.ft	45 lbs/10 ¾ cu.ft	52 lbs/11.7 cu.ft			

S	Seat		Upcharge	geo-MB-DT2	geo-TB-DT2	geo-XTB-DT2
ONS	Energy absorbant memory foam	EA	\$92	•	•	•
OPTI(Triple density foam (adds ¼" to seat width & depth)	TDF	\$76	•	•	•
0	• 2 ½" Seat slider (adds 1 ½" to seat height)‡	SSLF	\$123	•	•	•
	Tailored upholstery on seat pan	TS	N/C	•	•	•
	Non-tailored seat pan	NTS	N/C	•	•	•
	Base/Glides/Casters					
	Silver accent casters	CAC	\$113	•	•	•
	Dual wheel urethane casters	UC	\$54	•	•	•
	Single wheel nylon casters	SW	\$74	•	•	•
	Single wheel urethane casters	SWU	\$82	•	•	•
	• 2 ¼" Glides	2G	N/C	•	•	•
	Lifts (seat height)					
	• 70 mm pneumatic lift (13 ½" - 16 ¼")	70MM	N/C	•	•	•
	• 80 mm pneumatic lift (14 ¼"-17 ¼")	80MM	N/C	•	•	•
	• 100 mm pneumatic lift (14 ¾"-18 ¾")	100MM	N/C	•	•	•
	• 140 mm pneumatic lift (16" - 21 1/4")	140MM	N/C	•	•	•
	• 157 mm pneumatic lift (18 ¼" - 23 ¾")	157MM	\$50	•	•	•
	• 200 mm pneumatic lift (23" - 29 ½") ▲	200MM	\$50	•	•	•
	• 267 mm pneumatic lift (24 ¼" - 34 ¼") ▲	267MM	\$54	•	•	N/A
	Additional Options					
	Air lumbar	AL	\$189	•	•	•
	Air thoracic	AT	\$222	•	•	•
	Air thoracic and air lumbar (Not available on Mid-Back)	ATL	\$370	N/A	N/A	•
	Adjustable headrest *	AHR	\$466	•	•	•
	Thoracic back support	THB	\$92	•	•	•
	Back cap - fabric upholstery	PBCMBF	N/C	•	N/A	N/A
	20" diameter height adjustable footring. (For use as a Foot Rest on 200mm and 267mm lifts only)	20FR	\$198	•	•	•
	20" diameter ergoCentric height adjustable footring. (For use as a Foot Rest on 157mm lifts or higher)	ERGOFR	\$257	•	•	•

Not available with seat slider option

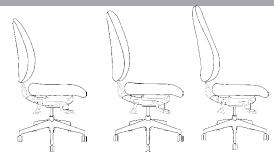
¹½" Seat Slider when used with an Extra Small Seat XSS

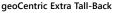
[▲] Glides recommended with these lift options

[•] Standard on fabric upholstery. Only available on vinyl upholstery by request with a \$23 upcharge.

geoCentric[™]

Synchro Glide Series









Black Back Cap PBCMBF

Standard on vinyl and PVC Free (vinyl like) upholsteries. Ideal for extra durability and cleanability.

RECOMMENDED ARMS



4" Adjustable T-Arm 4ATAOT \$317



3" Adjustable T-Arm 3ATAOT \$208



4" Adjustable Swivel Arm SWV \$476

For specifications, illustrations and additional arm options, see pages 105-110.

SEAT SIZE OPTIONS

Extra Small XSS \$92 (17 ½"w x 15 ½"d)

Small SS N/C

(18 ½"w x 17"d)

Plus Size PS \$92 (22"w x 19"d)

Extra Long XLS \$92 (20"w x 21"d)

Extra Deep XPS \$92 (22"w x 21"d)

щ	List Price	geo-MB-SG	geo-TB-SG	geo-XTB-SG
PRICE	Grade 1/COM (yd)	\$1,323 (1 1/2)	\$1,407 (2)	\$1,532 (2)
	Grade 2	\$1,348	\$1,437	\$1,567
LIST	Grade 3	\$1,373	\$1,467	\$1,602
	Grade 4	\$1,398	\$1,497	\$1,637
	Grade 5	\$1,423	\$1,527	\$1,672
	Leather Match	\$1,668	\$1,782	\$1,942
	Leather	\$1,893	\$2,012	\$2,182
	Black Back Cap Standard with Vinyl, PVC-free (vinyl-like) Upholsteries	(\$17)	N/A	N/A

Backrest	geo-MB-SG	geo-TB-SG	geo-XTB-SG				
5" Patented back height							
adjustment system	•	•	•				
Fully upholstered dual curve backrest	17"w x 19"h	17"w x 21"h	19"w x 25"h				
Seat							
Dual density molded polyurethane foamEight ply hardwood seat structure	•	•	•				
 Tailored upholstery on seat pan⁴ 	20"w x 19"d	20"w x 19"d	20"w x 19"d				
Synchro Glide Mechanism							
Seat tilt lock out	•	•	•				
Free float	•	•	•				
 Independent back angle adjustment 	•	•	•				
Synchro 2:1 ratio	•	•	•				
Adjustable spring tension	•	•	•				
• 2 ½" Depth adjustable seat slider	•	•	•				
Pneumatic Lift (seat height)							
 125 mmLT pneumatic lift (17" - 21 ½") 	•	•	•				
Base							
26" Glass reinforced nylon mid-profile base	•	•	•				
5 Dual wheel nylon casters 2	•	•	•				
Measurements							
Boxed weight/size	52 lbs/6.7 cu.ft	55 lbs/10 ¾ cu.ft	59 lbs/11.7 cu.ft				

Seat		Upcharge	geo-MB-SG	geo-TB-SG	geo-XTB-SG		
Energy absorbant memory foam	EA	\$92	•	•	•		
 Triple density foam (adds ¼" to seat width & depth) 	TDF	\$76	•	•	•		
Non-tailored seat pan	NTS	N/C	•	•	•		
Base / Glides / Casters							
 26" Polished aluminum mid-profile base 	PMB	\$198	•	•	•		
Silver accent casters	CAC	\$113	•	•	•		
Dual wheel urethane casters	UC	\$54	•	•	•		
Single wheel nylon casters	SW	\$74	•	•	•		
Single wheel urethane casters	SWU	\$82	•	•	•		
• 2 ¼" Glides	2G	N/C	•	•	•		
Lifts (seat height)							
• 70 mm pneumatic lift (16 ½" - 19 ¼")	70MM	N/C	•	•	•		
• 80 mm pneumatic lift (17 ¼" - 20 ¼")	80MM	N/C	•	•	•		
• 100 mm pneumatic lift (17 ¾" - 21 ¾")	100MM	N/C	•	•	•		
• 140 mm pneumatic lift (19" - 24 ¼")	140MM	N/C	•	•	•		
Additional Options							
Air lumbar	AL	\$189	•	•	•		
Air thoracic	AT	\$222	•	•	•		
 Air thoracic and air lumbar ▲ 	ATL	\$370	N/A	N/A	•		
Thoracic back support	THB	\$92	•	•	•		
Adjustable headrest*	AHR	\$466	•	•	•		
Back cap - fabric upholstery	PBCMBF	N/C	•	N/A	N/A		
Neck support	NNS	\$92	N/A	N/A	N/A		

- ▲ Not available with the pull through design on the geoCentric Mid Back.
- * Standard on fabric upholstery. Only available on vinyl upholstery by request with a \$23 upcharge.
- * Uses the fabric Nytek in black. Vinyl upholstery is not permitted...



$geoCentric^{\text{\tiny{M}}}$

Multi Tilt Series









Black Back Cap PBCMBF

Standard on vinyl and PVC Free (vinyl like) upholsteries. Ideal for extra durability and cleanability.

RECOMMENDED ARMS



4" Adjustable T-Arm 4ATAOT \$317



3" Adjustable T-Arm 3ATAOT \$208



4" Adjustable Swivel Arm SWV \$476

For specifications, illustrations and additional arm options, see pages 105-110.

SEAT SIZE OPTIONS

Extra Small XSS \$92 (17 ½"w x 15 ½"d)

Small SS N/C (18 ½"w x 17"d)

Plus Size PS \$92 (22"w x 19"d)

Extra Long XLS \$92 (20"w x 21"d)

Extra Deep XPS \$92

(22"w x 21"d)

PRICE	List Price	geo-MB-MT	geo-TB-MT	geo-XTB-MT
	Grade 1/COM (yd)	\$1,264 (1 1/2)	\$1,295 (2)	\$1,422 (2)
	Grade 2	\$1,289	\$1,325	\$1,457
LIST	Grade 3	\$1,314	\$1,355	\$1,492
	Grade 4	\$1,339	\$1,385	\$1,527
	Grade 5	\$1,364	\$1,415	\$1,562
	Leather Match	\$1,609	\$1,670	\$1,832
	Leather	\$1,834	\$1,900	\$2,072
	Black Back Cap Standard with Vinyl, PVC-free (vinyl- like) Upholsteries	(\$17)	N/A	N/A

S	Backrest	geo-MB-MT	geo-TB-MT	geo-XTB-MT
O	5" Patented back height		•	•
Ĕ	adjustment system	4711 4011	17"w x 21"h	19"w x 25"h
STANDARD SPECIFICATION	Fully upholstered dual curve backrest	17"w x 19"h	17 W X Z I I I	19 W X 2.3 11
	Seat			
	Dual density molded	•	•	•
<u>P</u>	polyurethane foam			
	Eight ply hardwood seat structure	• 40"	• 40" !	• 40" !
N.	Tailored upholstery on seat pan	20"w x 19"d	20"w x 19"d	20"w x 19"d
_	Multi Tilt Mechanism			
Z	Infinite lock free float	•	•	•
15	Back angle adjustment	•	•	•
	Adjustable spring tension	•	•	•
	Infinite forward tilt lock out	•	•	•
	• 2 ½" Depth adjustable seat slider	•	•	•
	Pneumatic Lift (seat height)			
	• 125 mmLT pneumatic lift (16" - 20 ½")	•	•	•
	Base			
	26" Glass reinforced nylon mid-profile base	•	•	•
	5 Dual wheel nylon casters 2	•	•	•
	Measurements			
	Boxed weight/size	49 lbs/6.7 cu.ft	52 lbs/10 ¾ cu.ft	56 lbs/11.7 cu.ft

2	Seat		Upcharge	geo-MB-MT	geo-TB-MT	geo-XTB-MT
S	Energy absorbant memory foam	EA	\$92	•	•	•
OPTION	Triple density foam (adds ¼" to seat width & depth)	TDF	\$76	•	•	•
	Non-tailored seat pan	NTS	N/C	•	•	•
	Base / Glides / Casters					
	26" Polished aluminum mid-profile base	PMB	\$198	•	•	•
	Silver accent casters	CAC	\$113	•	•	•
	Dual wheel urethane casters	UC	\$54	•	•	•
	Single wheel nylon casters	SW	\$74	•	•	•
	Single wheel urethane casters	SWU	\$82	•	•	•
	• 2 ¼" Glides	2G	N/C	•	•	•
	Lifts (seat height)					
	• 70 mm pneumatic lift (15 ½" - 18 ¼")	70MM	N/C	•	•	•
	• 80 mm pneumatic lift (16 ¼" - 19 ¼")	MM08	N/C	•	•	•
	• 100 mm pneumatic lift (16 ¾" - 20 ¾")	100MM	N/C	•	•	•
	• 140 mm pneumatic lift (18" - 23 ¼")	140MM	N/C	•	•	•
	Additional Options					
	Air lumbar	AL	\$189	•	•	•
	Air thoracic	AT	\$222	•	•	•
	Air thoracic and air lumbar	ATL	\$370	N/A	N/A	•
	Adjustable headrest *	AHR	\$466	•	•	•
	Thoracic back support	THB	\$92	•	•	•
	Back cap - fabric upholstery	PBCMBF	N/C	•	N/A	N/A
	Neck support	NNS	\$92	N/A	N/A	N/A
	24 Hour Multi Tilt Mechanism **	24MT	\$387	•	•	•

- ▲ Not available with the pull through design on the geoCentric Mid Back.
- ** Warranted for 24 hour use up to a weight of 300 lbs.
- Standard on fabric upholstery. Only available on vinyl upholstery by request with a \$23 upcharge.



$geoCentric^{\scriptscriptstyle{\top}}$

Knee Tilt Series









Black Back Cap PBCMBF

Standard on vinyl and PVC Free (vinyl like) upholsteries. Ideal for extra durability and cleanability.

RECOMMENDED ARMS



4" Adjustable T-Arm 4ATAOT \$317



3" Adjustable T-Arm 3ATAOT \$208



4" Adjustable Swivel Arm SWV \$476

For specifications, illustrations and additional arm options, see pages 105-110.

SEAT SIZE OPTIONS

Extra Small XSS \$92 (17 ½"w x 15 ½"d)

Small SS N/C

(18 ½"w x 17"d) **Plus Size PS** \$92

(22"w x 19"d) **Extra Long XLS** \$92

(20"w x 21"d) **Extra Deep XPS** \$92

Extra Deep XPS \$9 (22"w x 21"d)

щ	List Price	geo-MB-KT	geo-TB-KT	geo-XTB-KT
PRICE	Grade 1/COM (yd)	\$1,376 (1 ½)	\$1,407 (2)	\$1,532 (2)
	Grade 2	\$1,401	\$1,437	\$1,567
LIST	Grade 3	\$1,426	\$1,467	\$1,602
	Grade 4	\$1,451	\$1,497	\$1,637
	Grade 5	\$1,476	\$1,527	\$1,672
	Leather Match	\$1,721	\$1,782	\$1,942
	Leather	\$1,946	\$2,012	\$2,182
	Black Back Cap (Standard with Vinyl, PVC-free (vinyl-like) Upholsteries)	(\$17)	N/A	N/A

Backrest	geo-MB-KT	geo-TB-KT	geo-XTB-KT
5" Patented back height	_	_	
adjustment system	4711 4011	471 2411	1011 2511
 Fully upholstered dual curve backrest 	17"w x 19"h	17"w x 21"h	19"w x 25"h
Seat			·
Dual density molded	•	•	•
polyurethane foam			
Eight ply hardwood seat structure	•	•	•
Tailored upholstery on seat pan	20"w x 19"d	20"w x 19"d	20"w x 19"d
Knee Tilt Mechanism	·		
Infinite lock free float	•	•	•
Back angle adjustment	•	•	•
Adjustable spring tension	•	•	•
• 2 ½" Depth adjustable seat slider	•	•	
Pneumatic Lift (seat height)			,
• 125 mmLT pneumatic lift (16 ½" - 21")	•	•	•
Base			
26" Glass reinforced nylon mid-profile base	•	•	•
5 Dual wheel nylon casters 2	•	•	•
Measurements		·	
Boxed weight/size	52 lbs/6.7 cu.ft	55 lbs/10 ¾ cu.ft	59 lbs/11.7 cu

Seat		Upcharge	geo-MB-KT	geo-TB-KT	geo-XTB-KT
Seat Energy absorbant memory foam	EA	\$92	•	•	•
Triple density foam (adds ¼" to seat width & depth)	TDF	\$76	•	•	•
Non-tailored seat pan	NTS	N/C	•	•	•
Base / Glides / Casters					
26" Polished aluminum mid-profile base	PMB	\$198	•	•	•
Silver accent casters	CAC	\$113	•	•	•
Dual wheel urethane casters	UC	\$54	•	•	•
Single wheel nylon casters	SW	\$74	•	•	•
Single wheel urethane casters	SWU	\$82	•	•	•
• 2 ¼" Glides	2G	N/C	•	•	•
ifts (seat height)					
• 80 mm pneumatic lift (16 ¾" - 19 ¾")	80MM	N/C	•	•	•
• 100 mm pneumatic lift (17 ¼" - 21 ¼")	100MM	N/C	•	•	•
• 140 mm pneumatic lift (18 ¾" - 23 ¾")	140MM	N/C	•	•	•
Additional Options					
Air lumbar	AL	\$189	•	•	•
Air thoracic	AT	\$222	N/A	•	•
Air thoracic and air lumbar ▲	ATL	\$370	N/A	N/A	•
Adjustable headrest *	AHR	\$466	•	•	•
Thoracic back support	THB	\$92	•	•	•
Back cap - fabric upholstery	PBCMBF	N/C	•	N/A	N/A
Neck support	NNS	\$92	N/A	N/A	N/A

- Not available with the pull through design on the geoCentric Mid Back.
- Standard on fabric upholstery. Only available on vinyl upholstery by request with a \$23 upcharge.
- * Uses the fabric Nytek in black. Vinyl upholstery is not permitted.



geoCentric™

Counter Height Series









Black Back Cap **PBCMBF**

Standard on vinyl and PVC Free (vinyl like) upholsteries. Ideal for extra durability and cleanability.



4" Adjustable T-Arm 4ATAOT \$317



3" Adjustable T-Arm 3ATAOT \$208



4" Adjustable Swivel Arm SWV \$476

For specifications, illustrations and additional arm options, see pages 105-110.

SEAT SIZE OPTIONS

Extra Small XSS \$92

(17 ½"w x 15 ½"d)

Small SS N/C

(18 ½"w x 17"d)

Plus Size PS \$92

(22"w x 19"d)

Extra Long XLS \$92 (20"w x 21"d)

Extra Deep XPS \$92

(22"w x 21"d)



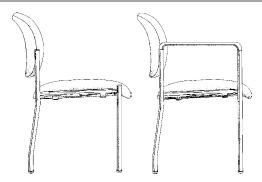
Backrest	geo-MB-CH	geo-TB-CH	geo-XTB-CH	
5" Patented back height				
adjustment system	17"w x 19"h	17"w x 21"h	19"w x 25"h	
 Fully upholstered dual curve backrest 	17 W X 19 11	17 W X Z I II	19 W X Z J 11	
Seat				
Dual density molded	•	•	•	
polyurethane foam				
Eight ply hardwood seat structure	•	•	•	
 Tailored upholstery on seat pan[◆] 	20"w x 19"d	20"w x 19"d	20"w x 19"d	
Counter Height Mechanism				
Independent back angle adjustment	•	•	•	
Fixed seat	•	•	•	
Seat height	•	•	•	
Pneumatic Lift (seat height)				
• 200 mm pneumatic lift (23" - 29 ½")	•	•	•	
Base				
26" Glass reinforced nylon mid-profile base	_	_	_	
• 20" diameter aluminum, height adjustable footring; 1.75" foot				
platform	•	•	•	
• 2 ¼" Glides	•	•	•	
Measurements				
Boxed weight/size	52 lbs/6.7 cu.ft	55 lbs/10 ¾ cu.ft	59 lbs/11.7 cu	

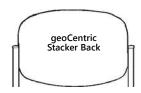
Seat		Upcharge	geo-MB-CH	geo-TB-CH	geo-XTB-CH
Energy absorbant memory foam	EA	\$92	•	•	•
Triple density foam (adds ¼" to seat width & depth)	TDF	\$76	•	•	•
Non-tailored seat pan	NTS	N/C	•	•	•
Base/Glides/Casters					
Lock-on urethane casters	LON	\$188	•	•	•
Lock-off urethane casters	LOF	\$89	•	•	•
Dual wheel nylon casters	NC	N/C	•	•	•
Dual wheel urethane casters	UC	\$54	•	•	•
Single wheel nylon casters	SW	\$74	•	•	•
Single wheel urethane casters	SWU	\$82	•	•	•
Lifts (seat height)					
• 157 mm pneumatic lift (18 ¼" - 23 ¾")	157MM	N/C	•	•	•
• 267 mm pneumatic lift (24 ¼" - 34 ¼")	267MM	\$8	•	•	•
Additional Options					
Air lumbar	AL	\$189	•	•	•
Air thoracic	AT	\$222	•	•	•
Air thoracic and air lumbar ▲	ATL	\$370	N/A	N/A	•
Adjustable headrest *	AHR	\$466	•	•	•
Thoracic back support	THB	\$92	•	•	•
Back cap - fabric upholstery	PBCMBF	N/C	•	N/A	N/A
Dedicated Task Mechanism	DT2	N/C	•	•	•

- Not available with the pull through design on the geoCentric Mid Back.
- Standard on fabric upholstery. Only available on vinyl upholstery by request with a \$23 upcharge.
- Uses the fabric Nytek in black. Vinyl upholstery is not permitted.



geoCentric™ Stacker Series





Ordering 5 or more geoCentric Stackers?

Take 15% off list price in addition to regular dealer discount.

Stackers must be shipped in increments of 5 (e.g. 5, 10, 25)

Stackable 6 units high without cart and 10 units high with cart

* Caster options should not be stacked.

List Price	geo-STACKER	geo-STACKER-A
Grade 1/COM (yd)	\$576 (1 1/4)	\$642 (1 1 / ₄)
Grade 2	\$601	\$667
Grade 3	\$626	\$692
Grade 4	\$651	\$717
Grade 5	\$676	\$742
Leather	\$901	\$967

Backrest	geo-STACKER	geo-STACKER-A		
Dual curve backrest	•	•		
Concealed back brackets	18 ¼"w x12 ½"h	18 ¼"w x12 ½"h		
(except when upholstered in vinyl or leather)				
Seat				
Dual curve waterfall seat	•	•		
Seat pan	18 ½"w x 19 ½"d	18 ½"w x 19 ½"d		
Seat height	17"h	17"h		
Frame				
• 14 Gauge, 7/8" steel tube frame	•	•		
Kick back legs for stability with durable custom glides	•	•		
Black textured semi-gloss powder coat paint	•	•		
Glass-filled nylon arms (black)	N/A	•		
Measurements				
Overall dimensions	20"w x 19"d x 31"h	23 ½"w x 19"d x 31"h		
Boxed weight/size	21 lbs/13 cu.ft	24 lbs/13 cu.ft		
Shipped 2 per carton	42 lbs	48 lbs		

SNC	Base/Glides/Casters		Upcharge	geo-STACKER	geo STACKER-A
읃	Nylon stacker casters *	NSC	\$80	•	•
9	Urethane stacker casters *	USC	\$100	•	•
	Additional Options				
	Ganging brackets	GB	\$50	•	•
	• Cart (23"w x 29 ¾"I x 14 ¾"h)	CART	\$481	•	•

The name says it all.

The eCentric Executive series is designed to provide exceptional cushioned comfort with the ergonomic support required in a variety of office environments.

Versatile and adjustable, the eCentric Executive's durable design and pleasing aesthetic make the chair well suited for executive and management offices, boardrooms and conference rooms.



Synchro Glide Series





RECOMMENDED ARMS



TC Armrest Height & Lateral Adjustable TCL \$509

TC Armrest Height & Swivel Adjustable TC360 \$509

TC Armrest Height, Lateral & Swivel TCL360 \$549

For specifications, illustrations and additional arm options, see pages 105-110.

SEAT SIZE OPTIONS

Small 24CSS N/C (20"w x 17"d)

Small Heavy Duty SSHD \$129 (24"w x 19"d)

Large Heavy Duty LSHD \$129 (24"w x 21"d)

Plus Size 24CPS \$92 (22"w x 21"d)

Extra Wide 24CXW \$92 (22"w x 19"d)

For graded in upholstery choices see page 116.

CONSIDER ADDING

Leg Rest LR \$375 (Grade 1) For specifications, see page 113.

Щ	List Price	e-EXEC-SG		
PRICE	Grade 1/COM (yd)	\$1,877 (2 ½)		
	Grade 2	\$1,917		
LIST	Grade 3	\$1,957		
	Grade 4	\$1,997		
	Grade 5	\$2,037		
	Leather Match	\$2,462		
	Leather	\$2,787		

Backrest	e-EXEC-SG			
5" Patented back height adjustment system	•			
Fully upholstered dual curve backrest	21"w* x 26"h			
Seat				
Dual density polyurethane foam	•			
Eight ply hardwood seat structure	•			
Tailored upholstery on seat pan	20"w x 19"d			
Synchro Glide Mechanism				
Seat tilt lock out	•			
Free float	•			
Independent back angle adjustment	•			
Synchro 2:1 ratio	•			
Adjustable spring tension	•			
• 2 ½" Depth adjustable seat slider	•			
Pneumatic Lift (seat height)				
125 mm pneumatic lift (19"-24")	•			
Base				
27" Hercules glass reinforced nylon base	•			
5 Dual wheel nylon casters	•			
Measurements				
Boxed weight/size	63 lbs/11.7 cu.ft			

Seat		Upcharge			
Triple density foam (adds ¼" to seat width & depth)	TDF	\$76			
Non-tailored seat pan	NTS	N/C			
Base / Glides / Casters	Base / Glides / Casters				
26" Polished aluminum base	26PB	\$198			
Silver accent casters	CAC	\$113			
Dual wheel urethane casters	UC	\$54			
Single wheel nylon casters	SW	\$74			
Single wheel urethane casters	SWU	\$82			
• 2 ¼" Glides	2G	N/C			
Lifts (seat height)					
• 80 mm pneumatic lift (18 ¼" - 21 ¼")	80MM	N/C			
• 100 mm pneumatic lift (18 ¾" - 22 ¼")	100MM	N/C			
• 140 mm pneumatic lift (20" - 25 ½")	140MM	N/C			
Additional Options					
Air lumbar	AL	\$189			
Air thoracic	AT	\$222			
Air thoracic and air lumbar	ATL	\$370			
eCentric Executive adjustable headrest *	24AHR	\$466			

^{*} Uses the fabric Nytek in black. Vinyl upholstery is not permitted.



Multi Tilt Series





RECOMMENDED ARMS



TC Armrest Height & Lateral Adjustable TCL \$509

TC Armrest Height & Swivel Adjustable TC360 \$509

TC Armrest Height, Lateral & Swivel TCL360 \$549 For specifications, illustrations and additional arm options, see pages 105-110.

SEAT SIZE OPTIONS

Small 24CSS N/C (20"w x 17"d)

Small Heavy Duty SSHD \$129 (24"w x 19"d)

Large Heavy Duty LSHD

\$129 (24"w x 21"d) Plus Size 24CPS

\$92 (22"w x 21"d)

Extra Wide 24CXW

\$92 (22"w x 19"d)

For graded in upholstery choices see page 116.

CONSIDER ADDING

Leg Rest LR \$375 (Grade 1) For specifications, see page 113.

щ	List Price	e-EXEC-MT
PRICE	Grade 1/COM (yd)	\$1,767 (2 ½)
	Grade 2	\$1,807
LIST	Grade 3	\$1,847
	Grade 4	\$1,887
	Grade 5	\$1,927
	Leather Match	\$2,352
	Leather	\$2,677

Backrest	e-EXEC-MT	
5" Patented back height adjustment system	•	
Fully upholstered dual curve backrest	21"w* x 26"h	
Seat		
Dual density polyurethane foam	•	
Eight ply hardwood seat structure	•	
Tailored upholstery on seat pan	20"w x 19"d	
Multi Tilt Mechanism		
Infinite lock free float	•	
Back angle adjustment	•	
Adjustable spring tension	•	
Infinite forward tilt lock out	•	
• 2 ½" Depth adjustable seat slider	•	
Pneumatic Lift (seat height)		
• 125 mm pneumatic lift (17 ½"-22 ½")	•	
Base		
27" Hercules glass reinforced nylon base	•	
5 Dual wheel nylon casters	•	
Measurements		
Boxed weight/size	60 lbs/11.7 cu.ft	

Seat		Upcharge		
Triple density foam (adds ¼" to seat width & depth)	TDF	\$76		
Non-tailored seat pan	NTS	N/C		
Base / Glides / Casters	ase/Glides/Casters			
26" Polished aluminum base	26PB	\$198		
Silver accent casters	CAC	\$113		
Dual wheel urethane casters	UC	\$54		
Single wheel nylon casters	SW	\$74		
Single wheel urethane casters	SWU	\$82		
• 2 ¼" Glides	2G	N/C		
Lifts (seat height)				
• 80 mm pneumatic lift (16 ½" - 19 ½")	80MM	N/C		
• 100 mm pneumatic lift (17" - 20 ½")	100MM	N/C		
• 140 mm pneumatic lift (18 ¾" - 24 ¼")	140MM	N/C		
Additional Options				
Air lumbar	AL	\$189		
Air thoracic	AT	\$222		
Air thoracic and air lumbar	ATL	\$370		
eCentric Executive adjustable headrest *	24AHR	\$466		
24 Hour Multi Tilt Mechanism **	24MT	\$387		

^{*} Uses the fabric Nytek in black. Vinyl upholstery is not permitted.



^{**} Warranted for 24 hour use up to a weight of 300 lbs.

Plus Size Multi Tilt Series





RECOMMENDED ARMS



TC Armrest Height & Lateral Adjustable TCL \$509

TC Armrest Height & Swivel Adjustable TC360 \$509

TC Armrest Height, Lateral & Swivel TCL360 \$549

For specifications, illustrations and additional arm options, see pages 105-110.

SEAT SIZE OPTIONS

Small 24CSS N/C (20"w x 17"d)

Small Heavy Duty SSHD \$129 (24"w x 19"d)

Large Heavy Duty LSHD \$129 (24"w x 21"d)

Extra Wide 24CXW

\$92 (22"w x 19"d)

For graded in upholstery choices see page 116.

CONSIDER ADDING

Leg Rest LR \$375 (Grade 1) For specifications, see page 113.

Warranted for users weighing up to 350 lbs

PRICE	List Price	e-EXEC-PLUS-350MT
	Grade 1/COM (yd)	\$2,250 (2 1/2)
<u> </u>	Grade 2	\$2,290
ST	Grade 3	\$2,330
	Grade 4	\$2,370
	Grade 5	\$2,410
	Leather Match	\$2,835
	• Leather	\$3,160

Backrest	e-EXEC-PLUS-350MT	
5" Patented back height adjustment system	•	
Heavy duty back bar support	•	
Molded polyurethane foam	•	
Fully upholstered dual curved backrest tapered width	21"w x 26"h	
Seat		
Dual density polyurethane foam	•	
Eight ply hardwood seat structure	•	
Tailored upholstery on seat pan	22"w x 21"d	
Plus Size Multi Tilt Mechanism		
Back angle adjustment	•	
Adjustable spring tension	•	
Forward tilt lock out	•	
Infinite lock free float	•	
• 2 ½" Depth adjustable seat slider	•	
Pneumatic Lift (seat height)		
• 125 mm heavy duty pneumatic lift (18 ½"-23 ½")	•	
Base		
27" Hercules glass reinforced nylon base	•	
5 Dual wheel nylon casters	•	
Measurements		
Boxed weight/size	73 lbs/12.7 cu.ft	

Seat		Upcharge		
Triple density foam (adds ¼" to seat width & depth)	TDF	\$118		
Base/Glides/Casters				
Base/Glides/Casters • Silver accent casters	CAC	\$113		
Dual wheel urethane casters	UC	\$54		
Single wheel casters	SW	\$74		
Single wheel urethane casters	SWU	\$82		
• 2 1/4" Glides	2G	N/C		
Lifts (seat height)				
80 mm heavy duty pneumatic lift (18" - 21")	80MMHD	N/C		
• 100 mm heavy duty pneumatic lift (18 ¼" - 20 ¾")	100MMHD	N/C		
• 140 mm heavy duty pneumatic lift (19" - 24 ½")	140MMHD	N/C		
Additional Options				
Air lumbar	AL	\$189		
Air thoracic	AT	\$222		
Air thoracic and air lumbar	ATL	\$370		
eCentric Executive adjustable headrest *	24AHR	\$466		
Heavy Duty Task Intensive Mechanism	TI	N/C		
Non-tailored seat pan	NTS	N/C		

^{*} Uses the fabric Nytek in black. Vinyl upholstery is not permitted.



Heavy Duty Series







For specifications, illustrations and additional arm options, see pages 105-110.

SEAT SIZE OPTIONS

Small 24CSS N/C (20"w x 17"d)

Small Heavy Duty SSHD

\$129 (24"w x 19"d)

Plus Size 24CPS

\$92 (22"w x 21"d)

Extra Wide 24CXW

\$92 (22"w x 19"d)

For graded in upholstery choices see page 116.

CONSIDER ADDING

Leg Rest LR \$375 (Grade 1) For specifications, see page 113.

Warranted for users weighing up to 400 lbs

Щ	List Price	e-EXEC-HD
R	Grade 1/COM (yd)	\$2,704 (3)
ם	Grade 2	\$2,744
ST	• Grade 3	\$2,784
	Grade 4	\$2,824
	Grade 5	\$2,864
	Leather Match	\$3,289
	• Leather	\$3,614

Sackrest Backrest	e-EXEC-HD		
5" Patented back height adjustment system	•		
Heavy duty back bar support	•		
Molded polyurethane foam	•		
• Fully upholstered dual curved backrest	21"w x 26"h		
Seat			
Heavy duty polyurethane foam	•		
Tailored upholstery on seat pan	24"w x 21"d		
Plus Size Multi Tilt Mechanism	Plus Size Multi Tilt Mechanism		
Back angle adjustment	•		
• Adjustable spring tension	•		
Forward tilt lock out	•		
Infinite lock free float	•		
• 2 ½" Depth adjustable seat slider	•		
Pneumatic Lift (seat height)			
• 100mm high pressure, high capacity cylinder (18 ¾"-22 ¼")	•		
Base			
26" Steel base	•		
Bariatric heavy duty casters	•		
Measurements			
Boxed weight/size (ships in two boxes)	106 lbs/17 cu.ft		

Additional Options		Upcharge	
Additional Options • Air lumbar	AL	\$189	
Air thoracic	AT	\$222	
Air thoracic and air lumbar	ATL	\$370	
eCentric Executive adjustable headrest *	24AHR	\$466	
Heavy Duty Task Intensive Mechanism	TI	N/C	
30" Steel base	30SB	\$46	
Dual wheel bariatric casters	DWBC	\$38	
Non-tailored seat pan	NTS	N/C	

^{*} Uses the fabric Nytek in black. Vinyl upholstery is not permitted.



Boardroom Series







4ATAOTNDD

For specifications, illustrations and additional arm options, see pages 105-110.

Small 24CSS N/C (20"w x 17"d)

Small Heavy Duty SSHD \$129 (24"w x 19"d)

Large Heavy Duty LSHD \$129 (24"w x 21"d)

Plus Size 24CPS \$92 (22"w x 21"d)

Extra Wide 24CXW \$92 (22"w x 19"d)

For graded in upholstery choices see page 116.

Leg Rest LR \$375 (Grade 1) For specifications, see page 113.

щ	List Price	e-EXEC-BR
RICI	Grade 1/COM (yd)	\$1,487 (3)
교	Grade 2	\$1,527
ST	Grade 3	\$1,567
	Grade 4	\$1,607
	Grade 5	\$1,647
	Leather Match	\$2,072
	Leather	\$2,397

Backrest • 5" Patented back height adjustment system • Fully upholstered dual curve backrest Seat • Dual density polyurethane foam • Eight ply hardwood seat structure • Tailored upholstery on seat pan	e-EXEC-BR
5" Patented back height adjustment system	•
Fully upholstered dual curve backrest	21"w* x 26"h
Seat	
Dual density polyurethane foam	•
Eight ply hardwood seat structure	•
Tailored upholstery on seat pan	20"w x 19"d
Boardroom Mechanism	
Single lock free float	•
Seat height	•
Adjustable spring tension	•
Pneumatic Lift (seat height)	
• 125 mm pneumatic lift (17 ½"-22 ½")	•
Base	·
26" Glass reinforced nylon base	•
5 Dual wheel nylon casters	•
Measurements	
Boxed weight/size	60 lbs/11.7 cu.ft

Seat		Upcharge
Triple density foam (adds ¼" to seat width & depth)	TDF	\$76
Non-tailored seat pan	NTS	N/C
Base / Glides / Casters		
26" Polished aluminum base	26PB	\$198
Silver accent casters	CAC	\$113
Dual wheel urethane casters	UC	\$54
Single wheel nylon casters	SW	\$74
Single wheel urethane casters	SWU	\$82
• 2 ¼" Glides	2G	N/C
Lifts (seat height)		
• 80 mm pneumatic lift (18 ¼" - 21 ¼")	80MM	N/C
• 100 mm pneumatic lift (18 ¾" - 22 ¼")	100MM	N/C
• 140 mm pneumatic lift (20" - 25 ½")	140MM	N/C
Additional Options		
Air lumbar	AL	\$189
Air thoracic	AT	\$222
Air thoracic and air lumbar	ATL	\$370
eCentric Executive adjustable headrest *	24AHR	\$466

* Uses the fabric Nytek in black. Vinyl upholstery is not permitted.



Saffron

A high quality, cost-effective solution

Built using the same high quality materials used in all ergoCentric chair lines, the Saffron series offers a cost-effective and comfortable solution for ergonomic task seating.

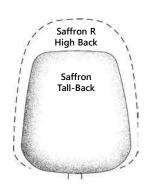
The Saffron series is designed with all the features ergonomists demand: quality materials, quality workmanship and ergonomic function. In combination, these features are designed to maximize both health and productivity.





Dedicated Task Series





RECOMMENDED ARMS



3" Adjustable Swivel Arm 3SWVOT \$335



3" Adjustable T-Arm 3ATAOT \$208

For specifications, illustrations and additional arm options, see pages 105-110.

SEAT SIZE OPTIONS

Extra Small XSS \$92 (17 ½"w x 15 ½"d)

Small SS N/C

(18 ½"w x 17"d)

Plus Size PS \$92

(22"w x 19"d)

Extra Long XLS \$92 (20"w x 21"d)

Extra Deep XPS \$92 (22"w x 21"d)

		8-0		
LIST PRICE	List Price	SAF-MBR-DT2	SAF-TBR-DT2	SAF-HBR-DT2
	Grade 1/COM (yd)	\$893 (1 ½)	\$925 (2)	\$1,059 (2)
	Grade 2	\$918	\$955	\$1,094
	Grade 3	\$943	\$985	\$1,129
	Grade 4	\$968	\$1,015	\$1,164
	Grade 5	\$993	\$1,045	\$1,199
	Back Cap Standard with Vinyl, PVC-free (vinyl-like) Upholsteries	(\$17)	N/A	N/A

Backrest	SAF-MBR-DT2	SAF-TBR-DT2	SAF-HBR-DT2
Fully upholstered dual curve backrest	17"w x 19"h	17"w x 21"h	19" w x 25"h
5" back height adjustment system	•	•	•
Seat			
Dual density molded polyurethane foam	_		
Eight ply hardwood seat structure seat pan	20"w x 19"d	20"w x 19"d	20"w x 19"d
 Tailored upholstery on seat pan[♦] 	20 W X 19 U	20 W X 19 U	20 W X 19 U
Dedicated Task 2 Mechanism			
Independent back angle adjustment	•	•	•
Seat angle adjustment	•	•	•
Seat height	•	•	•
Pneumatic Lift (seat height)			
• 125 mmLT pneumatic lift (14" - 18 ½")	•	•	•
Base			
26" Glass reinforced nylon mid-profile base	•	•	•
• 5 Dual wheel nylon casters 2	•	•	•
Measurements	·		
Boxed weight/size	41 lbs/6.7 cu.ft	44 lbs/10 ¾ cu.ft	50 lbs/11.7 cu.

Seat		Upcharge	SAF-MBR- DT2	SAF-TBR- DT2	SAF-HBR- DT2
Energy absorbant memory foam	EA	\$92	•	•	•
Triple density foam (adds ¼" to seat width & depth)	TDF	\$76	•	•	•
• 2 ½" Seat slider (adds 1 ½" to seat height) •	SSLF	\$123	•	•	•
Non-tailored seat pan	NTS	N/C	•	•	•
Base / Glides / Casters					
Dual wheel urethane casters	UC	\$54	•	•	•
Single wheel nylon casters	SW	\$74	•	•	•
Single wheel urethane casters	SWU	\$82	•	•	•
• 2 ¼" Glides	2G	N/C	•	•	•
Lifts (seat height)					
• 80 mm pneumatic lift (14 ¼" - 17 ¼")	80MM	N/C	•	•	•
• 100 mm pneumatic lift (14 ¾" - 18 ¾")	100MM	N/C	•	•	•
• 140 mm pneumatic lift (16" - 21 ¼")	140MM	N/C	•	•	•
• 157 mm pneumatic lift (18 ¼" - 23 ¾")	157MM	\$50	•	•	•
• 200 mm pneumatic lift (23" - 29 ½")	200MM	\$50	•	•	•
• 267 mm pneumatic lift (24 ¼" - 34 ¼")	267MM	\$54	•	•	N/A
Additional Options					
Adjustable headrest *	AHR	\$466	•	•	•
Air lumbar	AL	\$189	•	•	•
Air thoracic	AT	\$222	•	•	•
Air thoracic and air lumbar	ATL	\$370	N/A	N/A	•
Thoracic back support	THB	\$92	•	•	•
20" diameter height adjustable footring. (For use as a Foot Rest on 200mm and 267mm lifts only)	20FR	\$198	•	•	•
20" diameter ergoCentric height adjustable footring. (For use as a Foot Rest on 157mm lifts or higher)	ERGOFR	\$257	•	•	•

- " 1 ½" Seat Slider when used with an Extra Small Seat XSS
- Standard on fabric upholstery. Only available on vinyl upholstery by request with a \$23 upcharge.
- * Uses the fabric Nytek in black. Vinyl upholstery is not permitted.



Multi Tilt Series

List Price

• Grade 2

• Grade 3

• Grade 4

Grade 5

Grade 1/COM (yd)

Back Cap Standard with Vinyl,

PVC-free (vinyl-like) Upholsteries

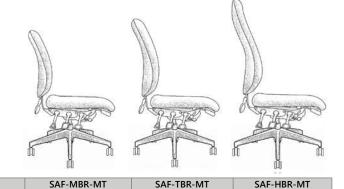
• 125 mmLT pneumatic lift (16" - 20 1/2")

· 5 Dual wheel nylon casters 2

Measurements

Boxed weight/size

• 26" Glass reinforced nylon mid-profile base



\$1,128 (2)

\$1,158

\$1,188

\$1,218

\$1,248

N/A

51 lbs/10 ¾ cu.ft

\$1,263 (2)

\$1,298

\$1,333

\$1,368

\$1,403

N/A

55 lbs/11.7 cu.ft

SAF-MBR- SAF-TBR- SAF-HBR-



RECOMMENDED ARMS



3" Adjustable Swivel Arm 3SWVOT \$335



3" Adjustable T-Arm 3ATAOT \$208

For specifications, illustrations and additional arm options, see pages 105-110.

Backrest	SAF-MBR-MT	SAF-TBR-MT	SAF-HBR-MT		
Fully upholstered dual curve backrest	17"w x 19"h	17"w x 21"h	19" w x 25"h		
5" back height adjustment system	•	•	•		
Seat					
Dual density molded polyurethane foam	•	•	•		
Eight ply hardwood seat structure seat pan	20"w x 19"d	20"w x 19"d	20"w x 19"d		
 Tailored upholstery on seat pan* 					
Multi Tilt Mechanism					
Infinite lock free float	•	•	•		
Back angle adjustment	•	•	•		
Adjustable spring tension	•	•	•		
Infinite forward tilt lock out	•	•	•		
• 2 ½" Depth adjustable seat slider	•	•	•		
Pneumatic Lift (seat height)					

\$1,096 (1 1/2)

\$1,121

\$1,146

\$1,171

\$1,196

(\$17)

48 lbs/6.7 cu.ft

Seat		Upcharge	MT	MT	MT
Energy absorbant memory foam	EA	\$92	•	•	•
Triple density foam (adds ¼" to seat width & depth)	TDF	\$76	•	•	•
Non-tailored seat pan	NTS	N/C	•	•	•
Base / Glides / Casters					
26" Polished aluminum base	26PB	\$198	•	•	•
Dual wheel urethane casters	UC	\$54	•	•	•
Single wheel nylon casters	SW	\$74	•	•	•
Single wheel urethane casters	SWU	\$82	•	•	•
• 2 ¼" Glides	2G	N/C	•	•	•
Lifts (seat height)					
• 80 mm pneumatic lift (16 ¼" - 19 ¼")	80MM	N/C	•	•	•
• 100 mm pneumatic lift (16 ¾" - 20 ¾")	100MM	N/C	•	•	•
• 140 mm pneumatic lift (18" - 23 ¼")	140MM	N/C	•	•	•
Additional Options	<u> </u>				
Adjustable headrest *	AHR	\$466	•	•	•
Air lumbar	AL	\$189	•	•	•
Air thoracic	AT	\$222	•	•	•
Air thoracic and air lumbar	ATL	\$370	N/A	N/A	•
Thoracic back support	THB	\$92	•	•	•

[•] Standard on fabric upholstery. Only available on vinyl upholstery by request with a \$23 upcharge.

SEAT SIZE OPTIONS

Extra Small XSS \$92 (17 ½"w x 15 ½"d)

Small SS N/C

(18 ½"w x 17"d)

Plus Size PS \$92 (22"w x 19"d)

Extra Long XLS \$92

(20"w x 21"d)

Extra Deep XPS \$92 (22"w x 21"d)



^{*} Uses the fabric Nytek in black. Vinyl upholstery is not permitted.

Synchro Tilt Series









For specifications, illustrations and additional arm options, see pages 105-110.

SEAT		
SEAL	SILE	CINO

Small SS N/C (18 ½"w x 17"d)

Extra Long XLS \$92 (20"w x 21"d)

щ	List Price	SAF-MBR-ST	SAF-TBR-ST	SAF-HBR-ST
RIC	Grade 1/COM (yd)	\$1,010 (1 ½)	\$1,042 (2)	\$1,177 (2)
۵	Grade 2	\$1,035	\$1,072	\$1,212
ST	Grade 3	\$1,060	\$1,102	\$1,247
	Grade 4	\$1,085	\$1,132	\$1,282
	Grade 5	\$1,110	\$1,162	\$1,317
	Back Cap Standard with Vinyl, PVC-free (vinyl-like) Upholsteries	(\$17)	N/A	N/A

Backrest	SAF-MBR-ST	SAF-TBR-ST	SAF-HBR-ST				
Fully upholstered dual curve backrest	17"w x 19"h	17"w x 21"h	19" w x 25"h				
5" back height adjustment system	•	•	•				
Seat							
Dual density molded polyurethane foam	•	•	•				
Eight ply hardwood seat structure seat pan	20"w x 19"d	20"w x 19"d	20"w x 19"d				
Tailored upholstery on seat pan							
Synchro Tilt Mechanism							
Seat tilt lock out	•	•	•				
Free float	•	•	•				
Synchro 2:1 ratio	•	•	•				
Adjustable spring tension	•	•	•				
2" Depth adjustable seat slider	•	•	•				
Pneumatic Lift (seat height)							
• 125 mm pneumatic lift (16" - 20 ½")	•	•	•				
Base							
26" Glass reinforced nylon mid-profile base	•	•	•				
5 Dual wheel nylon casters 2	•	•	•				
Measurements							
Boxed weight/size	48 lbs/6.7 cu.ft	51 lbs/10 ¾ cu.ft	55 lbs/11.7 cu.f				

Seat • Energy absorbant memory foam • Triple density foam (adds ¼" to seat width & depth)		Upcharge	SAF-MBR- ST	SAF-TBR- ST	SAF-HBR- ST
Energy absorbant memory foam	EA	\$92	•	•	•
Triple density foam (adds ¼" to seat width & depth)	TDF	\$76	•	•	•
Non-tailored seat pan	NTS	N/C	•	•	•
Base / Glides / Casters					
26" Polished aluminum mid-profile base	PMB	\$198	•	•	•
Dual wheel urethane casters	UC	\$54	•	•	•
• 2 ¼" Glides	2G	N/C	•	•	•
Lifts (seat height)					
• 80 mm pneumatic lift (14 ¾" - 18")	80MM	N/C	•	•	•
• 100 mm pneumatic lift (15 1/4" - 19")	100MM	N/C	•	•	•
 125 mmLT pneumatic lift (14 ¾" - 19") 	125MMLT	N/C	•	•	•
• 140 mm pneumatic lift (17" - 22 ¼")	140MM	N/C	•	•	•
Additional Options					
Adjustable headrest *	AHR	\$466	•	•	•
Air lumbar	AL	\$189	•	•	•
Air thoracic	AT	\$222	•	•	•
Air thoracic and air lumbar	ATL	\$370	N/A	N/A	•
Thoracic back support	THB	\$92	•	•	

[•] Standard on fabric upholstery. Only available on vinyl upholstery by request with a \$23 upcharge. * Uses the fabric Nytek in black. Vinyl upholstery is not permitted.



Counter Height Series



RECOMMENDED ARMS



3" Adjustable Swivel Arm 3SWVOT \$335



3" Adjustable T-Arm 3ATAOT \$208

For specifications, illustrations and additional arm options, see pages 105-110.

SEAT SIZE OPTIONS

Extra Small XSS \$92

(17 ½"w x 15 ½"d) **Small SS** N/C

(18 ½"w x 17"d)

Plus Size PS \$92

(22"w x 19"d)

Extra Long XLS \$92

(20"w x 21"d)

Extra Deep XPS \$92

(22"w x 21"d)

ущ	List Price	SAF-MBR-CH
PRICE	Grade 1/COM (yd)	\$1,138 (1 ½)
	Grade 2	\$1,163
ST	Grade 3	\$1,188
	Grade 4	\$1,213
	• Grade 5	\$1,238
	Back Cap Standard with Vinyl, PVC-free (vinyl-like) Upholsteries	(\$17)

Backrest	SAF-MBR-CH
Fully upholstered dual curve backrest	17"w x 19"h
5" back height adjustment system	•
Seat	
Dual density molded polyurethane foam	•
Eight ply hardwood seat structure seat pan	20"w x 19"d
Tailored upholstery on seat pan	•
Counter Height Mechanism	
Independent back angle adjustment	•
Fixed seat	•
Seat height	•
Pneumatic Lift (seat height)	
• 200 mm pneumatic lift (23" - 29 ½")	•
Base	
26" Glass reinforced nylon mid-profile base	•
20" diameter aluminum, height adjustable footring; 1 ¾" foot platform	•
• 2 ¼" Glides	•
Measurements	
Boxed weight/size	55 lbs/11.7 cu.ft

NS	Seat		Upcharge							
SNOITAC	Energy absorbant memory foam	EA	\$92							
П	Triple density foam (adds ¼" to seat width & depth)	TDF	\$76							
0	Non-tailored seat pan	NTS	N/C							
	Base / Glides / Casters	Base/Glides/Casters								
	Lock-on urethane casters	LON	\$188							
	Lock-off urethane casters	LOF	\$89							
	Dual wheel nylon casters	NC	N/C							
	Dual wheel urethane casters	UC	\$54							
	Single wheel nylon casters	SW	\$74							
	Single wheel urethane casters	SWU	\$82							
	Lifts (seat height)									
	• 157 mm pneumatic lift (18 ¼" - 23 ¾")	157MM	N/C							
	• 267 mm pneumatic lift (24 ¼" - 34 ¼")	267MM	\$8							
	Mechanisms									
	Modified Multi Tilt Mechanism	МТ	\$171							
	(Seat slider, height and back angle adjustment only)		·							
	Dedicated Task 2 Mechanism	DT2	N/C							
	Additional Options									
	Adjustable headrest *	AHR	\$466							
	Air lumbar	AL	\$189							
	Air thoracic	AT	\$222							
	Air thoracic and air lumbar	ATL	\$370							
	Thoracic back support	THB	\$92							

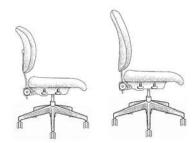
[•] Standard on fabric upholstery. Only available on vinyl upholstery by request with a \$23 upcharge.



^{*} Uses the fabric Nytek in black. Vinyl upholstery is not permitted.

Saffron

Dedicated Task Series



RECOMMENDED ARMS



4" Adjustable T-Arm 4ATAOT \$317



3" Oval Tube Adjustable T-Arm 3ATAOT \$208

For specifications, illustrations and additional arm options, see pages 105-110.

SEAT SIZE OPTIONS

Extra Small XSS \$92 (17 ½"w x 15 ½"d)

Large LS N/C (20"w x 19"d)

Plus Size PS \$92 (22"w x 19"d)

Extra Long XLS \$92 (20"w x 21"d)

Extra Deep XPS \$92 (22"w x 21"d)

* Requires upgrade to 26" base for stability. Glides recommended with these lift options (Upgrade applies to SAFFRON APT only)

щ	List Price	SAF-I-TILT2	SAF-MB-TILT2
PRIC	Grade 1/COM (yd)	\$811 (1 1/4)	\$893 (1 ½)
	Grade 2	\$836	\$918
LIST	• Grade 3	\$861	\$943
	Grade 4	\$886	\$968
	• Grade 5	\$911	\$993
	Back Cap Standard with Vinyl.PVC-free (vinyl-like) Upholsteries	(\$17)	(\$17)

Backrest	SAF-I-TILT	SAF-MB-TILT
Fully upholstered dual curve backrest	15 ½"w x 13 ½"h	17"w x 19"h
Seat		
Dual density molded polyurethane foam	_	_
Eight ply hardwood seat structure seat pan	10.1/ 17 -	20"10" 4
• Tailored upholstery on seat pan•	18 ½"w x 17"d	20"w x 19"d
Tilt 2 Mechanism		
Back height adjustment	•	•
Independent back angle adjustment		•
Seat angle adjustment		•
Back pivot		N/A
Seat height		•
Pneumatic Lift (seat height)		
• 125 mmLT pneumatic lift (14" - 18 ½")	•	•
Base		
26" Glass reinforced nylon mid-profile base	•	•
• 5 Dual wheel nylon casters 2	•	•
Measurements		
Boxed weight/size	30 lbs/5.2 cu.ft	39 lbs/6.7 cu.ft

Seat		Upcharge	SAF-I- TILT2	SAF-MB- TILT2
Energy absorbant memory foam	EA	\$92	•	•
• Triple density foam (adds ¼" to seat width & depth)	TDF	\$76	•	•
• 2 ½" Seat slider (adds 1 ½" to seat height)‡	SSLF	\$123	•	•
Non-tailored seat pan	NTS	N/C	•	•
Base/Glides/Casters				
26" Glass reinforced nylon base	26NB	\$41	•	incl.
Dual wheel urethane casters	UC	\$54	•	•
Single wheel nylon casters	SW	\$74	•	•
Single wheel urethane casters	SWU	\$82	•	•
• 2 ¼" Glides	2G	N/C	•	•
Lifts (seat height)	·			
• 80 mm pneumatic lift (14 ¼" - 17 ¼")	80MM	N/C	•	•
• 100 mm pneumatic lift (14 ¾" - 18 ¾")	100MM	N/C	•	•
• 140 mm pneumatic lift (16" - 21 1/4")	140MM	N/C	•	•
• 157 mm pneumatic lift (18 ¼" - 23 ¾")	157MM	\$50	•	•
• 200 mm pneumatic lift (23" - 29 ½")*	200MM	\$50	•	•
• 267 mm pneumatic lift (24 ¼" - 34 ¼")*	267MM	\$54	•	•
Additional Options				
Adjustable headrest *	AHR	\$466	N/A	•
Back trim	ВТ	N/C	•	•
Standard control	STD	(\$33)	•	N/A
Thoracic back support	THB	\$92	N/A	•
20" diameter height adjustable footring. (For use as a Foot Rest on 200mm and 267mm lifts only)	20FR	\$198	•	•
20" diameter ergoCentric height adjustable footring. (For use as a Foot Rest on 157mm lifts or higher)	ERGOFR	\$257	•	•

Standard on fabric upholstery. Only available on vinyl upholstery by request with a \$23 upcharge.



Uses the fabric Nytek in black. Vinyl upholstery is not permitted.

$myCentric^{^{\mathsf{m}}}$

It's all about you.

The myCentric series provides a pleasing aesthetic in a variety of office environments.

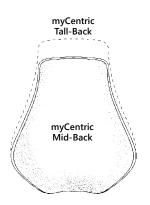
The chair is designed to hug the user's back; adding stability to the upper body while providing the same exceptional ergonomic support and comfort ergoCentric is known for.

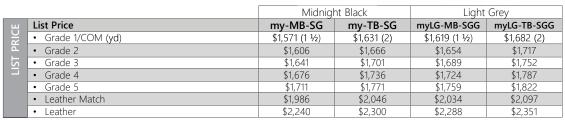


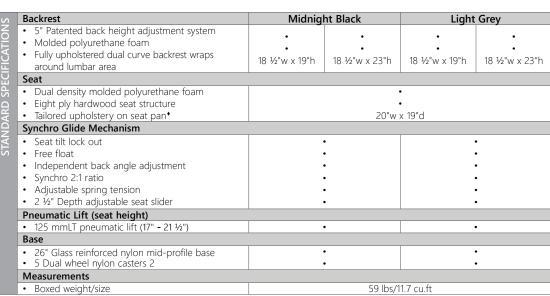


$myCentric^{\text{m}}$

Synchro Glide Series







Seat		Upcharge	Midnight Black	Light Grey
Energy absorbant memory foam	EA	\$92	•	•
Triple density foam (adds ¼" to seat width & depth)	TDF	\$76	•	•
Non-tailored seat pan	NTS	N/C	•	•
Base/Glides/Casters				
26" Polished aluminum base	26PB	\$198	•	•
Silver accent casters	CAC	\$113	•	•
Dual wheel urethane casters		\$54	UC2	GUC2
Single wheel nylon casters	SW	\$74	•	•
Single wheel urethane casters	SWU	\$82	•	•
• 2 ¼" Glides	2G	N/C	•	•
Lifts (seat height)				
• 80 mm pneumatic lift (17 ¼" - 20 ¼")		N/C	80MM	G80MM
• 100 mm pneumatic lift (17 ¾" - 21 ¾")		N/C	100MM	G100MM
• 140 mm pneumatic lift (19" - 24 ¼")		N/C	140MM	G140MM
Additional Options				
Air lumbar		\$189	AL	ALG
• Air thoracic ^µ		\$222	AT	ATG
Adjustable headrest (Midnight Black)*		\$466	AHR	N/A
Adjustable headrest (Light Grey)*		\$506	N/A	AHRG

Not Available with Midback

• Standard on fabric upholstery. Only available on vinyl upholstery by request with a \$23 upcharge.

* Uses the fabric Nytek. Vinyl upholstery is not permitted.

RECOMMENDED ARMS



tCentric Armrest Height & Lateral Adjustable Midnight Light Grey Black TCLG TCL \$509 \$524

Height & Swivel Adjustable

Midnight	Light Grey
Black	TC360G
TC360 \$509	\$526

Height, Lateral & Swivel Adjustable

_	
Midnight	Light Grey
Black	TCL360G
TCL360	\$565
\$549	

Light Grey and Midnight Black options cannot be mixed. Additional arm options: 103-109.

SEAT SIZE OPTIONS

Extra Small XSS \$92 (17 ½"w x 15 ½"d)

Small SS N/C (18 ½"w x 17"d)

Plus Size PS \$92 (22"w x 19"d)

Extra Long XLS \$92

(20"w x 21"d)

Extra Deep XPS \$9

Extra Deep XPS \$92 (22"w x 21"d)



$myCentric^{m}$

Multi Tilt Series

myCentric Tall-Back



RECOMMENDED ARMS



tCentric Armrest				
Height & Lateral Adjustable				
Midnight Light Grey				
Black TCLG				
TCL \$509 \$524				

,	7			
Height & Swivel Adjustable				
Midnight	Light Grey			
Black	TC360G			
TC360 \$509	\$526			

Height, Lateral & Swivel Adjustable				
Midnight	Light Grey			
Black	TCL360G			
TCL360	\$565			

Light Grey and Midnight Black options cannot be mixed. Additional arm options: 103-109.

SEAT SIZE OPTIONS

Extra Small XSS \$92 (17 ½"w x 15 ½"d)

Small SS N/C (18 ½"w x 17"d)

\$549

Plus Size PS \$92 (22"w x 19"d)

Extra Long XLS \$92 (20"w x 21"d)

Extra Deep XPS \$92 (22"w x 21"d)





		Midnight Black		Light	Grey
щ	List Price	my-MB-MT	my-TB-MT	myLG-MB-MTG	myLG-TB-MTG
\mathbb{R}	Grade 1/COM (yd)	\$1,460 (1 ½)	\$1,521 (2)	\$1,510 (1 ½)	\$1,569 (2)
<u></u>	Grade 2	\$1,495	\$1,556	\$1,545	\$1,604
ST	• Grade 3	\$1,530	\$1,591	\$1,580	\$1,639
	Grade 4	\$1,565	\$1,626	\$1,615	\$1,674
	Grade 5	\$1,600	\$1,661	\$1,650	\$1,709
	Leather Match	\$1,875	\$1,936	\$1,925	\$1,984
	Leather	\$2,129	\$2,190	\$2,179	\$2,238

Backrest	Midnig	ht Black	Light	Grey
5" Patented back height adjustment systemMolded polyurethane foam	•	•	•	•
 Fully upholstered dual curve backrest wraps around lumbar area 	18 ½"w x 19"h	18 ½"w x 23"h	18 ½"w x 19"h	18 ½"w x 23"h
Seat				
Dual density molded polyurethane foam			•	
Eight ply hardwood seat structure			•	
 Tailored upholstery on seat pan* 		20"w x 19"d		
Multi Tilt Mechanism				
Infinite lock free float		•	•	•
Back angle adjustment		•	•	•
Adjustable spring tension		•	•	•
 Infinite forward tilt lock out 		•		•
• 2 ½" Depth adjustable seat slider		•	•	•
Pneumatic Lift (seat height)				
• 125 mmLT pneumatic lift (16" - 20 ½")		•	•	•
Base				
26" Glass reinforced nylon mid-profile base5 Dual wheel nylon casters 2		•		•
Measurements				
Boxed weight/size	56 lbs/11.7 cu.ft			

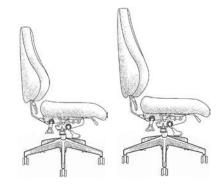
Seat		Upcharge	Midnight Black	Light Grey		
Energy absorbant memory foam	EA	\$92	•	•		
Triple density foam (adds ¼" to seat width & depth)	TDF	\$76	•	•		
Non-tailored seat pan	NTS	N/C	•	•		
Base/Glides/Casters	Base/Glides/Casters					
26" Polished aluminum base	26PB	\$198	•	•		
Silver accent casters	CAC	\$113	•	•		
Dual wheel urethane casters		\$54	UC2	GUC2		
Single wheel nylon casters	SW	\$74	•	•		
Single wheel urethane casters	SWU	\$82	•	•		
• 2 ¼" Glides	2G	N/C	•	•		
Lifts (seat height)						
• 80 mm pneumatic lift (16 ¼" - 19 ¼")		N/C	80MM	G80MM		
• 100 mm pneumatic lift (16 ¾" - 20 ¾")		N/C	100MM	G100MM		
• 140 mm pneumatic lift (18" - 23 ¼")		N/C	140MM	G140MM		
Additional Options						
Air lumbar		\$189	AL	ALG		
Air thoracic		\$222	AT	ATG		
Adjustable headrest (Midnight Black)*		\$466	AHR	N/A		
Adjustable headrest (Light Grey)*		\$506	N/A	AHRG		
24 Hour Multi Tilt Mechanism **	24MT	\$387	•	•		

- µ Not Available with Midback
- Standard on fabric upholstery. Only available on vinyl upholstery by request with a \$23 upcharge.
- * Uses the fabric Nytek in black.Vinyl upholstery is not permitted.
- ** Warranted for 24 hour use up to a weight of 300 lbs.



$myCentric^{\text{\tiny{M}}}$

Knee Tilt Series





RECOMMENDED ARMS



4" Adjustable T-Arm 4ATAOTSH \$332



3" Adjustable T-Arm 3ATAOTSH \$208

For specifications, illustrations and additional arm options, see pages 105-110.

SEAT SIZE OPTIONS

Extra Small XSS \$92 (17 ½"w x 15 ½"d)

Small SS N/C (18 ½"w x 17"d)

Plus Size PS \$92 (22"w x 19"d)

Extra Long XLS \$92 (20"w x 21"d)

Extra Deep XPS \$92

(22"w x 21"d)

щ	List Price	my-MB-KT	my-TB-KT
PRICI	Grade 1/COM (yd)	\$1,571 (1 1/2)	\$1,631 (2)
<u>-</u>	Grade 2	\$1,606	\$1,666
LIST	• Grade 3	\$1,641	\$1,701
	Grade 4	\$1,676	\$1,736
	Grade 5	\$1,711	\$1,771
	Leather Match	\$1,986	\$2,046
	Leather	\$2,240	\$2,300

Backrest	my-MB-KT	my-TB-KT
5" Patented back height adjustment system	•	•
Molded polyurethane foam	•	•
Fully upholstered dual curve backrest wraps around lumbar area	18 ½"w x 19"h	18 ½"w x 23"h
Seat		
Dual density molded polyurethane foam		•
Eight ply hardwood seat structure		•
Tailored upholstery on seat pan	20"w	x 19"d
Knee Tilt Mechanism		
Infinite lock free float		•
Back angle adjustment		•
Adjustable spring tension		•
• 2 ½" Depth adjustable seat slider		•
Pneumatic Lift (seat height)		
• 125 mmLT pneumatic lift (16 ½" - 21")		•
Base		
26" Glass reinforced nylon mid-profile base		•
5 Dual wheel nylon casters 2		•
Measurements		
Boxed weight/size	59 lbs/	1.7 cu.ft

Seat		Upcharge
Energy absorbant memory foam	EA	\$92
Triple density foam (adds ¼" to seat width & depth)	TDF	\$76
Non-tailored seat pan	NTS	N/C
Base/Glides/Casters		
26" Polished aluminum base	26PB	\$198
Silver accent casters	CAC	\$113
Dual wheel urethane casters	UC	\$54
Single wheel nylon casters	SW	\$74
Single wheel urethane casters	SWU	\$89
• 2 ¼" Glides	2G	N/C
Lifts (seat height)		
• 80 mm pneumatic lift (16 ¾" - 19 ¾")	80MM	N/C
• 100 mm pneumatic lift (17 ¼" - 21 ¼")	100MM	N/C
• 140 mm pneumatic lift (18 ¾" - 23 ¾")	140MM	N/C
Additional Options		
Air lumbar	AL	\$189
Air thoracic	AT	\$222
Adjustable headrest *	AHR	\$466

- Not Available with Midback
- Standard on fabric upholstery. Only available on vinyl upholstery by request with a \$23 upcharge.
- * Uses the fabric Nytek in black.Vinyl upholstery is not permitted.



ecoCentric[™] Mesh

Breathable and comfortable. The perfect combination.

ecoCentric Mesh chairs deliver a high quality mesh back with four inches of lumbar adjustment. With an airflow seat option unique to ergoCentric, the ecoCentric Mesh series delivers the benefits of airflow with the proven ergonomic comfort and support of foam and fabric.



Dedicated Task Series





RECOMMENDED ARMS



3" Adjustable T-Arm 3ATAOT \$208

For specifications, illustrations and additional arm options, see pages 105-110.

SEAT SIZE OPTIONS

Extra Small XSS \$92 (17 ½"w x 15 ½"d) Small SS N/C

(18 ½"w x 17"d)

Standard LS N/C (20"w x 19"d)

Plus Size PS \$92 (22"w x 19"d)

Extra Long XLS \$92 (20"w x 21"d)

щ	List Price	eco-MESH-DT
RIC	Grade 1/COM (yd) or Mesh Seat	\$915 (1)
급	Grade 2	\$930
ST	Grade 3	\$945
	Grade 4	\$960
	Grade 5	\$975
	Nymatrix (Nymatrix is for use on the seat only).**	\$1,020
	Leather	\$1,220

Backrest	eco-MESH-DT
Breathable double mesh backrest.	19 ¼"w x 23"h
4" of adjustable lumbar support	•
Seat	
Molded polyurethane high resilient foam	•
Eight ply hardwood seat structure	•
Tailored upholstery on seat pan	20"w x 19"d
Dedicated Task 2 Mechanism	
Independent back angle adjustment	•
Seat angle adjustment	•
Seat height	•
Pneumatic Lift (seat height)	
• 125 mmLT pneumatic lift (14" - 18 ½")	•
Base	
26" Glass reinforced nylon mid-profile base	•
• 5 Dual wheel nylon casters 2	•
Measurements	
Boxed weight/size	56 lbs/11.7 cu.ft

<u>∽</u> Seat			Upcharge
SeatEnergy absorbant m	emory foam	EA	\$92
• Triple density foam (adds ¼" to seat width & depth)	TDF	\$76
		SSLF	\$123
	tion mesh seat (20"w x 18 ½"d) 🕨	MS	N/C
 Non-tailored seat pa 	an	NTS	N/C
Base/Glides/Casters			
 26" Polished aluminu 	ım base	26PB	\$198
26" Glass reinforced	nylon base	26NB	(\$12)
 Silver accent casters 		CAC	\$113
Dual wheel urethane	e casters	UC	\$54
Single wheel nylon compared to the street of the stre	asters	SW	\$74
 Single wheel urethar 	ne casters	SWU	\$82
• 2 ¼" Glides		2G	N/C
Lifts (seat height)			
80 mm pneumatic li	ft (14 ¼"-17 ¼")	80MM	N/C
100 mm pneumatic I	ift (14 ¾"-18 ¾")	100MM	N/C
140 mm pneumatic I	ift (16" - 21 ¼")	140MM	N/C
Additional Options			
 Adjustable headrest 	*	AHR	\$466
Tilt 2 Mechanism (ac	lds 2 ½" of back height adjustment)	TILT2	\$50

Standard on fabric upholstery. Only available on vinyl upholstery by request with a \$23 upcharge.



 $^{^{\}rm ++}$ 1 ½" Seat Slider when used with an Extra Small Seat XSS

Comes standard with single layer high-friction mesh backrest.

Uses black Nytek upholstery. Vinyl upholstery is not permitted.

Multi Tilt Series





RECOMMENDED ARMS



3" Adjustable T-Arm 3ATAOT \$208

For specifications, illustrations and additional arm options, see pages 105-110.

SEAT SIZE OPTIONS

Extra Small XSS \$92 (17 ½"w x 15 ½"d)

Small SS N/C

(18 ½"w x 17"d)

Standard LS N/C (20"w x 19"d)

Plus Size PS \$92 (22"w x 19"d)

Extra Long XLS \$92

(20"w x 21"d)

щ	List Price	eco-MESH-MT
PRICI	Grade 1/COM (yd) or Mesh Seat	\$1,118 (1)
	Grade 2	\$1,133
IST	Grade 3	\$1,148
	Grade 4	\$1,163
	Grade 5	\$1,178
	Nymatrix (Nymatrix is for use on the seat only).**	\$1,223
	Leather	\$1,423

Backrest	eco-MESH-MT
Breathable double mesh backrest.	19 ¼"w x 23"h
• 4" of adjustable lumbar support	•
Seat	
Molded polyurethane high resilient foam	•
Eight ply hardwood seat structure	•
Tailored upholstery on seat pan	20"w x 19"d
Multi Tilt Mechanism	
Infinite lock free float	•
Back angle adjustment	•
Adjustable spring tension	•
Infinite forward tilt lock out	•
• 2 ½" Depth adjustable seat slider	•
Pneumatic Lift (seat height)	
• 125 mmLT pneumatic lift (16" - 20 ½")	•
Base	
26" Glass reinforced nylon mid-profile base	•
• 5 Dual wheel nylon casters 2	•
Measurements	·
Boxed weight/size	56 lbs/11.7 cu.f

<u>S</u>	Seat		Upcharge
OPTIONS	Energy absorbant memory foam	EA	\$92
Ĕ	 Triple density foam (adds ¼" to seat width & depth) 	TDF	\$76
Q	Non-tailored seat pan	NTS	N/C
	• Single layer high-friction mesh seat (20"w x 18 ½"d) •	MS	N/C
	Base / Glides / Casters		
	26" Polished aluminum base	26PB	\$198
	26" Glass reinforced nylon base	26NB	(\$12)
	Silver accent casters	CAC	\$113
	Dual wheel urethane casters	UC	\$54
	Single wheel nylon casters	SW	\$74
	Single wheel urethane casters	SWU	\$82
	• 2 ¼" Glides	2G	N/C
	Lifts (seat height)		
	• 80 mm pneumatic lift (16 ¼" - 19 ¼")	80MM	N/C
	• 100 mm pneumatic lift (16 ¾" - 20 ¾")	100MM	N/C
	• 140 mm pneumatic lift (18" - 23 ¼")	140MM	N/C
	Additional Options		
	Tilt 2 Mechanism (Turn knob back height adjustment add 2 ¼")	TILT2	\$50
	• Tilt 2 Mechanism 2 ½" seat slider (adds 1 ½" to seat height)**	SSLF	\$123
	Adjustable headrest*	AHR	\$466

- Standard on fabric upholstery. Only available on vinyl upholstery by request with a \$23 upcharge.
- ${\mbox{\tiny μ}}$ Comes standard with single layer high-friction mesh backrest.
- Uses black Nytek upholstery. Vinyl upholstery is not permitted.
- ** Only available with Tilt 2 option.



Synchro Tilt Series





RECOMMENDED ARMS



3" Adjustable T-Arm 3ATAOT \$208

For specifications, illustrations and additional arm options, see pages 105-110.

SEAT SIZE OPTIONS

Extra Small XSS \$92 (17 ½"w x 15 ½"d)

Small SS N/C

(18 ½"w x 17"d)

Standard LS N/C (20"w x 19"d)

Plus Size PS \$92 (22"w x 19"d)

Extra Long XLS \$92 (20"w x 21"d)

Ļ	List Price	eco-MESH-ST
ā	Grade 1/COM (yd) or Mesh Seat Grade 2	\$1,032 (1)
2	Grade 2	\$1,047
اَ	• Grade 2 • Grade 3	\$1,062
	Grade 4	\$1,077
	Grade 5	\$1,092
	Nymatrix (Nymatrix is for use on the seat only).**	\$1,137
	Leather	\$1,292

Backrest	eco-MESH-ST
Breathable double mesh backrest.	19 ¼"w x 23"h
4" of adjustable lumbar support	•
Seat	
Molded polyurethane high resilient foam	•
Eight ply hardwood seat structure	•
Tailored upholstery on seat pan	20"w x 19"d
Synchro Tilt Mechanism	
Seat tilt lock out	•
Free float	•
Synchro 2:1 ratio	•
Adjustable spring tension	•
2" Depth adjustable seat slider	•
Pneumatic Lift (seat height)	
• 125 mm pneumatic lift (16" - 20 ½")	•
Base	
26" Glass reinforced nylon mid-profile base	•
5 Dual wheel nylon casters 2	•
Measurements	·
Boxed weight/size	56 lbs/11.7 cu.ft

Seat		Upcharge
Energy absorbant memory foam	EA	\$92
Triple density foam (adds ¼" to seat width & depth)	TDF	\$76
Non-tailored seat pan	NTS	N/C
Base/Glides/Casters		
26" Polished aluminum mid-profile base	PMB	\$198
26" Glass reinforced nylon base	26NB	(\$12)
Dual wheel nylon casters	NC	N/C
Dual wheel urethane casters	UC	\$54
Silver accent casters	CAC	\$113
Dual wheel urethane casters 2	UC2	\$54
• 2 ¼" Glides	2G	N/C
Lifts (seat height)		
• 80 mm pneumatic lift (14 ¾" - 18")	80MM	N/C
• 100 mm pneumatic lift (15 1/4" - 19")	100MM	N/C
• 125 mmLT pneumatic lift (14 ¾" - 19")	125MMLT	N/C
• 140 mm pneumatic lift (17" - 22 ¼")	140MM	N/C
Additional Options		
Adjustable headrest*	AHR	\$466

- Standard on fabric upholstery. Only available on vinyl upholstery by request with a \$23 upcharge.
- ^µ Comes standard with single layer high-friction mesh backrest.
- * Uses black Nytek upholstery. Vinyl upholstery is not permitted.
- ** Specifying Nymatrix on a seat with a different backrest upholstery is considered Combination Upholstery. To calculate the price of the chair, add the price for a full chair in the grade of the backrest material and a full chair in Nymatrix and divide by 2.



Boardroom Series





RECOMMENDED ARMS



3" Adjustable T-Arm 3ATAOT \$208

For specifications, illustrations and additional arm options, see pages 105-110.

SEAT SIZE OPTIONS

Extra Small XSS \$92 (17 ½"w x 15 ½"d)

Small SS N/C

(18 ½"w x 17"d)

Standard LS

N/C (20"w x 19"d)

Plus Size PS \$92

(22"w x 19"d)

Extra Long XLS \$92

(20"w x 21"d)

List Price	eco-MESH-BR
Grade 1/COM (yd) or Mesh Seat Grade 2	\$985 (1)
Grade 2	\$1,000
• Grade 3	\$1,015
Grade 4	\$1,030
Grade 5	\$1,045
Nymatrix (Nymatrix is for use on the seat only).**	\$1,090
• Leather	\$1,290

Backrest	eco-MESH-BR
Breathable double mesh backrest.	19 ¼"w x 23"h
4" Of adjustable lumbar support	•
Seat	
Molded polyurethane high resilient foam	•
Eight ply hardwood seat structure	•
 Tailored upholstery on seat pan[◆] 	20"w x 19"d
Boardroom Mechanism	
Seat height	•
Single lock free float	•
Adjustable spring tension	•
Pneumatic Lift (seat height)	
• 125 mm pneumatic lift (16 ¼" - 20 ¾")	•
Base	
26" Glass reinforced nylon mid-profile base	•
• 5 Dual wheel nylon casters 2	•
Measurements	·
Boxed weight/size	56 lbs/11.7 cu.f

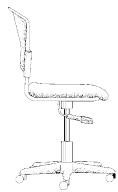
Seat		Upcharge
Triple density foam seat (adds ¼" to seat width & depth)	TDF	\$76
• Single layer high-friction mesh seat (20"w x 18 ½"d) ^µ	MS	N/C
Non-tailored seat pan	NTS	N/C
Base / Glides / Casters		
26" Polished aluminum base	26PB	\$198
26" Glass reinforced nylon base	26NB	(\$12)
Silver accent casters	CAC	\$113
Dual wheel urethane casters	UC	\$54
Single wheel nylon casters	SW	\$74
Single wheel urethane casters	SWU	\$82
• 2 ¼" Glides	2G	N/C
Lifts (seat height)		
• 80 mm pneumatic lift (15 ¼" - 18 ¼")	80MM	N/C
• 100 mm pneumatic lift (15 ¾" - 19 ¾")	100MM	N/C
• 140 mm pneumatic lift (17" - 22 1/4")	140MM	N/C
Additional Options		
Adjustable headrest *	AHR	\$466

- Standard on fabric upholstery. Only available on vinyl upholstery by request with a \$23 upcharge.
- Comes standard with single layer high-friction mesh backrest.
- * Uses black Nytek upholstery. Vinyl upholstery is not permitted.



$ecoCentric^{m}$

Student Series





빙	List Price	eco-STUDENT
PR	• (18"w x 18.5"d)/COM (yd)	\$429 (1)
IST.	• Upholstered Seat (18 ½"w x 19 ½"d)/COM (yd)	\$516 (1)
	• IC plus [†] Seat (18 ½"w x 19 ½"d)	\$607

Backrest	eco-STUDENT			
Dual curve back	20"w x12 ½"h			
Unique scalloped indentations for the spine	•			
Handle in back for easy movement	•			
Back and Seat frame				
• 14 Gauge, %" steel tube frame	•			
Black textured semi-gloss powder coat paint	•			
Seat				
Dual curve waterfall seat in black	18"w x 18 ½"d			
Unique scalloped indentations for the seat bones	•			
Seat Height Mechanism				
Seat height	•			
Pneumatic Lift (seat height)				
• 125 mm pneumatic lift (14 ½" - 19 ½")	•			
Base	·			
24" Glass reinforced nylon base	•			
5 Dual wheel nylon casters	•			
Measurements				
Boxed weight/size	55 lbs/10 ½ cu.ft			
Ships 2 per carton	110 lbs			

2	Base/glides/casters		Upcharge	
SNOITAC	26" Glass reinforced nylon base	26NB	\$41	
Ē	Dual wheel urethane casters	UC	\$54	
Ö	Single wheel nylon casters	SW	\$74	
	Single wheel urethane casters	SWU	\$82	
	• 2 ¼" Glides	2G	N/C	
	Lifts (seat height)			
	• 80 mm pneumatic lift (13 ½" - 16 ½")	80MM	N/C	
	• 100 mm pneumatic lift (14" - 17 ½")	100MM	N/C	
	• 140 mm pneumatic lift (15 ¼" - 20 ¾")	140MM	N/C	
	• 157 mm pneumatic lift (17 ¼" - 23 ¼")	157MM	\$50	
	• 200 mm pneumatic lift (20 ½" - 27 ½")*	200MM	\$50	
	• 267 mm pneumatic lift (23" - 33")*	267MM	\$54	
	Additional Options			
	 20" diameter height adjustable footring. (For use as a Foot Rest on 200mm and 267mm lifts only) 	20FR	\$198	
	 20" diameter ergoCentric height adjustable footring. (For use as a Foot Rest on 157mm lifts or higher) 	ERGOFR	\$257	

^{*} Requires upgrade to 26" base for stability. Glides recommended with these lift options.



ergoForce[™]

The only office chair designed specifically for law enforcement.

The unique design of the ergoForce backrest accommodates the uniform requirements of professionals wearing a work belt, while providing them the freedom of movement required for multiple tasks.

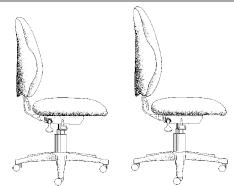
Ideal for duty belts, the ergoForce is available in Dedicated Task, Multi Tilt, Synchro Glide and Plus Size models.





ergoForce

Dedicated Task Series





ergoForce Mid-Back with Abrasion-Resistant Nytek Strip

RECOMMENDED ARMS



Swing away Adjustable T-Arm SATAOT \$399 Ideal for duty belts



4" Adjustable T-Arm 4ATAOT \$317

For specifications, illustrations and additional arm options, see pages 105-110.

SEAT SIZE OPTIONS

Extra Small XSS**** \$92

 $(17 \frac{1}{2}$ "w x 15 $\frac{1}{2}$ "d)

 $\textbf{Small SS} \ \text{N/C}$

(18 ½"w x 17"d)

Plus Size PS \$92 (22"w x 19"d)

Extra Long XLS*** \$92

(20"w x 21"d)

Extra Deep XPS \$92

(22"w x 21"d)

		=	
щ	List Price	eForce-MB-DT	eForce-HB-DT
8	Grade 1/COM (yd)	\$1,086 (1 ½)	\$1,306 (2)
<u> </u>	Grade 2	\$1,116	\$1,341
ISI	Grade 3	\$1,146	\$1,376
	Grade 4	\$1,176	\$1,411
	Grade 5	\$1,206	\$1,446
	Open House fabric with Abrasion-Resistant Nytek Strip on backrest and back of seat **	\$1,196	\$1,441

Backrest	eForce-MB-DT	eForce-HB-DT		
5" Patented back height adjustment system	•	•		
Fully upholstered dual curve backrest	15 ½"w x 19"h	19"w x 26"h		
Seat				
Dual density molded polyurethane foam	•	•		
• Eight ply hardwood seat structure	•	•		
Eight ply hardwood seat structure Tailored upholstery on seat pan	20"w x 19"d	20"w x 19"d		
Dedicated Task 2 Mechanism • Independent back angle adjustment	Dedicated Task 2 Mechanism			
	•	•		
Seat angle adjustment	•	•		
Seat angle adjustment Seat height Programatic Lift (cost beight)	•	•		
Pneumatic Lift (seat height)				
• 140 mm pneumatic lift (14 ¾" - 19 ¼")	•	•		
Base				
27" Hercules glass reinforced nylon base	•	•		
5 Dual wheel nylon casters	•	•		
Measurements				
Boxed weight/size	42 lbs/6.7 cu.ft	47 lbs/11.7 cu.ft		

Seat		Upcharge		
Energy absorbant memory foam	EA	\$92		
Triple density foam (adds ¼" To seat width & depth) 2 ½" Seat slider (adds 1 ½" to seat height)‡	TDF	\$76		
• 2 ½" Seat slider (adds 1 ½" to seat height)‡	SSLF	\$123		
Non-tailored seat pan	NTS	N/C		
Base/Glides/Casters				
Silver accent casters	CAC	\$113		
Dual wheel urethane casters	UC	\$54		
Single wheel nylon casters	SW	\$74		
Single wheel urethane casters	SWU	\$82		
• 2 ¼" Glides	2G	N/C		
Lifts (seat height)	ifts (seat height)			
• 125 mm pneumatic lift (14" - 18 ½")	125MM	N/C		
• 157 mm pneumatic lift (17" - 21 ½")	157MM	\$50		
Additional Options				
Air lumbar	AL	\$189		
Air thoracic	AT	\$222		
Air thoracic and air lumbar (High-Back only)	ATL	\$370		
Adjustable headrest *	AHR	\$466		
20" diameter ergoCentric height adjustable footring. (For use as a Foot Rest on 157mm lifts or higher)	ERGOFR	\$257		

^{**} Abrasion resistant Nytek Strip on bottom of backrest MB 5"h - HB 12"h **** 3" Adjustable T-Arms recommended with this option 3ATAOT



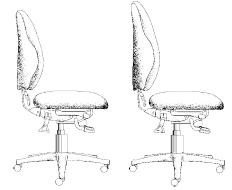
^{***} Not available with seat slider option

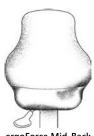
^{‡ 1}½" Seat Slider when used with an Extra Small Seat XSS

Standard on fabric upholstery. Only available on vinyl upholstery by request with a \$23 upcharge.

^{*} Uses the fabric Nytek in black. Vinyl upholstery is not permitted.

ergoForce[™] Synchro Glide Series





ergoForce Mid-Back with Abrasion-Resistant Nytek Strip

RECOMMENDED ARMS



Swing away Adjustable T-Arm SATAOT \$399 Ideal for duty

belts



4" Adjustable T-Arm 4ATAOT \$317

For specifications, illustrations and additional arm options, see pages 105-110.

SEAT SIZE OPTIONS

Extra Small XSS**** \$92 (17 ½"w x 15 ½"d)

Small SS N/C

(18 ½"w x 17"d)

Plus Size PS \$92

(22"w x 19"d)

Extra Long XLS*** \$92 (20"w x 21"d)

Extra Deep XPS \$92 (22"w x 21"d)

щ	List Price	eForce-MB-SG	eForce-HB-SG
PRIC	Grade 1/COM (yd)	\$1,401 (1 ½)	\$1,621 (2)
	Grade 2	\$1,431	\$1,656
12	• Grade 3	\$1,461	\$1,691
	Grade 4	\$1,491	\$1,726
	Grade 5	\$1,521	\$1,761
	 Open House fabric with Abrasion-Resistant Nytek Strip on backrest and back of seat.** 	\$1,511	\$1,756

Backrest	eForce-MB-SG	eForce-HB-SG	
5" Patented back height adjustment system	•	•	
Fully upholstered dual curve backrest	15 ½"w x 19"h	19"w x 26"h	
Seat			
Dual density molded polyurethane foam	•	•	
Eight ply hardwood seat structure	•	•	
 Tailored upholstery on seat pan* 	20"w x 19"d	20"w x 19"d	
Synchro Glide Mechanism			
Seat tilt lock out	•	•	
Free float	•	•	
Independent back angle adjustment	•	•	
Synchro 2:1 ratio	•	•	
Adjustable spring tension	•	•	
• 2 ½" Depth adjustable seat slider	•	•	
Pneumatic Lift (seat height)			
• 125 mm pneumatic lift (18" - 23")	•	•	
Base			
27" Hercules glass reinforced nylon base	•	•	
5 Dual wheel nylon casters	•	•	
Measurements			
Boxed weight/size	52 lbs/6.7 cu.ft	57 lbs/11.7 cu.ft	

ν Seat		Upcharge		
Energy absorbant memory foam	EA	\$92		
Triple density foam (adds ¼" To seat width & depth)	TDF	\$76		
Non-tailored seat pan	NTS	N/C		
Base/Glides/Casters	Base/Glides/Casters			
26" Polished aluminum base	26PB	\$198		
Silver accent casters	CAC	\$113		
Dual wheel urethane casters	UC	\$54		
Single wheel nylon casters	SW	\$74		
Single wheel urethane casters	SWU	\$82		
• 2 ¼" Glides	2G	N/C		
Lifts (seat height)	Lifts (seat height)			
• 80 mm pneumatic lift (17 ¼" - 20 ¼")	80MM	N/C		
• 100 mm pneumatic lift (17 ½" - 21")	100MM	N/C		
• 140 mm pneumatic lift (19" - 24 ½")	140MM	N/C		
Additional Options				
Air lumbar	AL	\$189		
Air thoracic	AT	\$222		
Air thoracic and air lumbar (High-Back only)	ATL	\$370		
Adjustable headrest *	AHR	\$466		

^{**} Abrasion resistant Nytek Strip on bottom of backrest MB 5"h - HB 12"h



^{**** 3&}quot; Adjustable T-Arms recommended with this option 3ATAOT


^{***} Not available with seat slider option

[•] Standard on fabric upholstery. Only available on vinyl upholstery by request with a \$23 upcharge.

Uses the fabric Nytek in black. Vinyl upholstery is not permitted.

ergoForce™ Multi Tilt Series





ergoForce Mid-Back with Abrasion-Resistant Nytek Strip

RECOMMENDED ARMS



Swing away Adjustable T-Arm SATAOT \$399 Ideal for duty belts



4" Adjustable T-Arm 4ATAOT \$317

For specifications, illustrations and additional arm options, see pages 105-110.

SEAT SIZE OPTIONS

Extra Small XSS**** \$92

(17 ½"w x 15 ½"d) **Small SS** N/C

Small SS N/C (18 ½"w x 17"d)

Plus Size PS \$92 (22"w x 19"d)

Extra Long XLS*** \$92 (20"w x 21"d)

Extra Deep XPS \$92 (22"w x 21"d)

щ	List Price	eForce-MB-MT	eForce-HB-MT
PRIC	Grade 1/COM (yd)	\$1,289 (1 ½)	\$1,509 (2)
	Grade 2	\$1,319	\$1,544
LIST	Grade 3	\$1,349	\$1,579
	Grade 4	\$1,379	\$1,614
	Grade 5	\$1,409	\$1,649
	Open House fabric with Abrasion-Resistant Nytek Strip on backrest and back of seat.**	\$1,399	\$1,644

Backrest	eForce-MB-MT	eForce-HB-MT	
5" Patented back height adjustment system	•	•	
Fully upholstered dual curve backrest	15 ⅓²"w x 19"h	19"w x 26"h	
Seat			
Dual density molded polyurethane foam	•	•	
Eight ply hardwood seat structure	•	•	
 Tailored upholstery on seat pan* 	20"w x 19"d	20"w x 19"d	
Multi Tilt Mechanism			
Infinite lock free float	•	•	
Back angle adjustment	•	•	
Adjustable spring tension	•	•	
Infinite forward tilt lock out	•	•	
• 2 ½" Depth adjustable seat slider	•	•	
Pneumatic Lift (seat height)			
• 125 mm pneumatic lift (16 ½" - 21 ½")	•	•	
Base			
27" Hercules glass reinforced nylon base	•	•	
5 Dual wheel nylon casters	•	•	
Measurements			
Boxed weight/size	49 lbs/6.7 cu.ft	54 lbs/11.7 cu.ft	

SNOILAO	Seat		Upcharge	
	Energy absorbant memory foam	EA	\$92	
	Triple density foam (adds ¼" To seat width & depth)	TDF	\$76	
	Non-tailored seat pan	NTS	N/C	
	Base/Glides/Casters			
	26" Polished aluminum base	26PB	\$198	
	Silver accent casters	CAC	\$113	
	Dual wheel urethane casters	UC	\$54	
	Single wheel nylon casters	SW	\$74	
	Single wheel urethane casters	SWU	\$82	
	• 2 ¼" Glides	2G	N/C	
	Lifts (seat height)			
	• 80 mm pneumatic lift (15 ¾" - 18 ¾")	80MM	N/C	
	• 100 mm pneumatic lift (16" - 19 ½")	100MM	N/C	
	• 140 mm pneumatic lift (17 ½" - 23")	140MM	N/C	
	Additional Options			
	Air lumbar	AL	\$189	
	Air thoracic	AT	\$222	
	Air thoracic and air lumbar (High-Back only)	ATL	\$370	
	Adjustable headrest *	AHR	\$466	

^{**} Abrasion resistant Nytek Strip on bottom of backrest MB 5"h - HB 12"h



^{**** 3&}quot; Adjustable T-Arms recommended with this option 3ATAOT

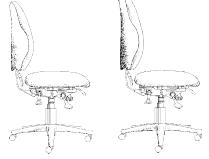
^{***} Not available with seat slider option


[•] Standard on fabric upholstery. Only available on vinyl upholstery by request with a \$23 upcharge.

^{*} Uses the fabric Nytek in black.Vinyl upholstery is not permitted.

ergoForce

24 Hour Multi Tilt Series





ergoForce Mid-Back with Abrasion-Resistant Nytek Strip

RECOMMENDED ARMS



4" Adjustable T-Arm 4ATAOT \$317

For specifications, illustrations and additional arm options, see pages 105-110.

SEAT SIZE OPTIONS

Extra Small XSS**** \$92

(17 ½"w x 15 ½"d)

Small SS N/C

(18 ½"w x 17"d)

Plus Size PS \$92 (22"w x 19"d)

Extra Long XLS*** \$92

(20"w x 21"d)

Extra Deep XPS \$92

(22"w x 21"d)

For graded in upholstery choices see page 116.

Warranted for 24 Hour multi shift applications of users weighing up to 300 lbs

or u	isers weigning up to 300 lbs	<i>o</i> "	<i>O</i> *
LIST PRICE	List Price	eForce-MB-24MT	eForce-HB-24MT
	Grade 1/COM (yd)	\$1,684 (1 ½)	\$1,830 (2)
	Grade 2	\$1,714	\$1,865
	Grade 3	\$1,744	\$1,900
	Grade 4	\$1,774	\$1,935
	Grade 5	\$1,804	\$1,970
	Open House fabric with Abrasion-Resistant Nytek Strip on backrest	\$1,794	\$1,965
	and back of seat.**	\$1,734	\$1,505
2	Backrest	eForce-MB-24MT	eForce-HB-24MT
CATIONS	5" Patented back height adjustment system	•	•
Ĕ	Heavy duty back bar support	•	•
S	Molded polyurethane foam	•	•
프	Fully upholstered dual curved backrest	15 ½"w x 19"h	19"w x 26"h
SPECIFIC	Seat		
	Dual density molded polyurethane foam	•	•
2	Eight ply hardwood seat structure	•	•
Ĭĕ	Tailored upholstery on seat pan	20"w x 19"d	20"w x 19"d
STANDARD	24 Hour Multi Tilt Mechanism		
₹	Back angle adjustment	•	•
is	Adjustable spring tension	•	•
	Forward tilt lock out	•	•
	Infinite lock free float	•	•
	• 2 ½" Depth adjustable seat slider	•	•
	Pneumatic Lift (seat height)		
	• 125 mm pneumatic lift (17 ½" - 22 ½")	•	•
	Base		
	27" Hercules glass reinforced nylon base	•	•
	5 Dual wheel nylon casters	•	•
	Measurements		
	Boxed weight/size	67 lbs/6.7 cu.ft	72 lbs/11.7 cu.ft

∨ Seat		Upcharge	
Energy absorbant memory foam	EA	\$92	
Triple density foam (adds ¼" to seat width & depth) Non-tailored seat pan	TDF	\$76	
Non-tailored seat pan	NTS	N/C	
Base/Glides/Casters			
Silver accent casters	CAC	\$113	
Dual wheel urethane casters	UC	\$54	
Single wheel nylon casters	SW	\$74	
Single wheel urethane casters	SWU	\$82	
• 2 1/4" Glides	2G	N/C	
Lifts (seat height)			
• 80 mm pneumatic lift (17" - 20")	80MM	N/C	
• 100 mm pneumatic lift (17 1/4" - 20 3/4")	100MM	N/C	
• 140 mm pneumatic lift (18" - 23 ½")	140MM	N/C	
Additional Options			
Air lumbar	AL	\$189	
Air thoracic	AT	\$222	
Air thoracic and air lumbar (High-Back only)	ATL	\$370	
Adjustable headrest *	AHR	\$466	
Heavy Duty Task Intensive Mechanism	TI	N/C	

^{**} Abrasion resistant Nytek Strip on bottom of backrest MB 5"h - HB 12"h



^{**** 3&}quot; Adjustable T-Arms recommended with this option 3ATAOT

^{***} Not available with seat slider option


Standard on fabric upholstery. Only available on vinyl upholstery by request with a \$23 upcharge.

^{*} Uses the fabric Nytek in black. Vinyl upholstery is not permitted.

ergoForce

Plus Size Multi Tilt Series





ergoForce Mid-Back with Abrasion-Resistant Nytek Strip

RECOMMENDED ARMS



4" Adjustable T-Arm 4ATAOT \$317

For specifications, illustrations and additional arm options, see pages 105-110.

SEAT SIZE OPTIONS

Extra Small XSS**** \$92 (17 ½"w x 15 ½"d)

Small SS N/C

(18 ½"w x 17"d)

Plus Size PS N/C (22"w x 19"d)

Extra Long XLS*** \$92 (20"w x 21"d)

Extra Deep XPS \$92 (22"w x 21"d)

For graded in upholstery choices see page 116.

Warranted for users weighing up to 350 lbs

ш	List Price	eForce-MB-PLUS-	eForce-HB-PLUS-
SICE.	List Price	350MT	350MT
품	Grade 1/COM (yd)	\$1,739 (2)	\$1,954 (2 ½)
LIST	Grade 2	\$1,769	\$1,989
	Grade 3	\$1,799	\$2,024
	Grade 4	\$1,829	\$2,059
	Grade 5	\$1,859	\$2,094
	Open House fabric with Abrasion-Resistant Nytek Strip on backrest and back of seat **	\$1,849	\$2,089

Backrest	eForce-MB-PLUS- 350MT	eForce-HB-PLUS- 350MT
5" Patented back height adjustment system	•	•
Heavy duty back bar support	•	•
Molded polyurethane foam	•	•
Fully upholstered dual curved backrest	15 ½"w x 19"h	19"w x 26"h
Seat		
Dual density molded polyurethane foam	•	•
Eight ply hardwood seat structure	•	•
Tailored upholstery on seat pan	22"w x 19"d	22"w x 19"d
Plus size Multi Tilt Mechanism		
Back angle adjustment	•	•
Adjustable spring tension	•	•
Forward tilt lock out	•	•
Infinite lock free float	•	•
• 2 ½" Depth adjustable seat slider	•	•
Pneumatic Lift (seat height)		
• 125 mm heavy duty pneumatic lift (17 ½" - 22 ½")	•	•
Base	·	
27" Hercules glass reinforced nylon base	•	•
5 Dual wheel nylon casters	•	•
Measurements		
Boxed weight/size	67 lbs/6.7 cu.ft	72 lbs/11.7 cu.ft

<u>∨</u> Seat		Upcharge
Seat • Energy absorbant memory foam	EA	\$92
• Triple density foam (adds ¼" to seat width & depth)	TDF	\$76
Non-tailored seat pan	NTS	N/C
Base/Glides/Casters		
Silver accent casters	CAC	\$113
Dual wheel urethane casters	UC	\$54
Single wheel nylon casters	SW	\$74
Single wheel urethane casters	SWU	\$82
• 2 ¼" Glides	2G	N/C
Lifts (seat height)		
80 mm heavy duty pneumatic lift (17" - 20")	80MMHD	N/C
• 100 mm heavy duty pneumatic lift (17 1/4" - 20 3/4")	100MMHD	N/C
• 140 mm heavy duty pneumatic lift (18" - 23 ½")	140MMHD	N/C
Additional Options		
Adjustable headrest *	AHR	\$466
Air lumbar	AL	\$189
Air thoracic	AT	\$222
Air thoracic and air lumbar (High-Back only)	ATL	\$370
Heavy Duty Task Intensive Mechanism	TI	N/C

^{**} Abrasion resistant Nytek Strip on bottom of backrest MB 5"h - HB 12"h



^{**** 3&}quot; Adjustable T-Arms recommended with this option 3ATAOT

^{***} Not available with seat slider option

[•] Standard on fabric upholstery. Only available on vinyl upholstery by request with a \$23 upcharge.

^{*} Uses the fabric Nytek in black. Vinyl upholstery is not permitted.

24Centric[™]

Warranted for continuous 24 hour use.

The 24Centric series is designed to provide exceptional cushioned comfort with the ergonomic support needed for a variety of office tasks. Versatile in its capabilities, the 24Centric's durable design and pleasing aesthetic make the chair well suited for control room use and other 24 hour environments.



24Centric[™]

24 Hour Multi Tilt Series





RECOMMENDED ARMS



4" Adjustable T-Arm

4ATAOT \$317

For specifications, illustrations and additional arm options, see pages 105-110.

SEAT SIZE OPTIONS

Small 24CSS N/C (20"w x 17"d)

Large Heavy Duty LSHD \$129 (24"w x 21"d)

Plus Size 24CPS \$92

(22"w x 21"d) **Extra Wide 24CXW** \$92

(22"w x 19"d)

For graded in upholstery choices see page 116.

CONSIDER ADDING

Leg Rest LR \$375 (Grade 1) For specifications, see page 113.

щ	List Price	24C-24MT
PRIC	Grade 1/COM (v)	\$2,161 (2 1/2)
	Grade 2	\$2,201
LIST	• Grade 3	\$2,241
	Grade 4	\$2,281
	Grade 5	\$2,321
	Leather Match	\$2,706
	Leather	\$3,031

Backrest	24C-24MT
5" Patented back height adjustment system	•
Bolstered fabricated polyurethane foam	•
Fully upholstered dual curved backrest	21"w* x 26"h
Seat	
Dual density polyurethane foam	•
Eight ply hardwood seat structure	•
Tailored upholstery on seat pan	20"w x 19"d
24 Hour Multi Tilt Mechanism	
Back angle adjustment	•
Adjustable spring tension	•
Forward tilt lock out	•
Infinite lock free float	•
• 2 ½" Depth adjustable seat slider	•
Pneumatic Lift (seat height)	
• 125 mm pneumatic lift (17 ½" - 23 ½")	•
Base	
27" Hercules glass reinforced nylon base	•
5 Dual wheel nylon casters	•
Measurements	
Boxed weight/size	71 lbs/11.7 cu.ft

Seat		Upcharge		
• Triple density foam (adds ½" to seat width & ¾" depth)	TDF	\$76		
Base / Glides / Casters				
Silver accent casters	CAC	\$113		
Dual wheel urethane casters	UC	\$54		
Single wheel nylon casters	SW	\$74		
Single wheel urethane casters	SWU	\$89		
• 2 ¼" Glides	2G	N/C		
Lifts (seat height)				
• 80 mm pneumatic lift (18" - 21")	80MM	N/C		
• 100 mm pneumatic lift (18 ¼" - 21 ¾")	100MM	N/C		
• 140 mm pneumatic lift (19" - 24 ½")	140MM	N/C		
Additional Options				
Air lumbar	AL	\$189		
Air thoracic	AT	\$222		
Air thoracic and air lumbar	ATL	\$370		
24Centric adjustable headrest *	24AHR	\$466		
Heavy Duty Task Intensive Mechanism	TI	N/C		
Non-tailored seat pan	NTS	N/C		

Warranted for 24 hour multi shift applications of users weighing up to 300 lbs

* Uses the fabric Nytek in black. Vinyl upholstery is not permitted.



Stackable & Guest Seating

Designed from top to bottom to be easily cleaned and to maximize space.













healtHcentric Stacker



healtHcentric Guest Chair



healtHcentric Hip Chair

51

STACKABLE/GUEST SEATING | FEATURES



healtHcentric stackable and guest seating offer superior infection control features and are backed by a 10 year warranty. The IC Plus PVC-free upholstered seat and under seat seal completely seal the seat pan, including the underside of the seat, to offer a seamless and impermeable solution against liquids and pathogens.

The Upholstered Stacker is designed to provide a comfortable solution for short term waiting areas and guest seating.



DURABLE & COMFORTABLE

Stacker Guest chair frames are made using 14 gauge, 7/8" steel tubing, making them ideal for areas where repetitive use and cleanability is a priority. The frames modular design allows arm options to be specified without any loss of structural integrity. Arms have been tested to greater than 400 lbs of pressure which means they will never loosen in use. Stackable and guest chairs are warranted up to 300 lbs.

healtHcentric stackable and guest chairs are highly durable and cleanable. The seamless IC Plus seat pan is completely sealed underneath. Despite the strength of IC Plus it is soft enough to be comfortable while sitting. Easy to clean, stackable plactic seating is also available. The chairs' design includes scalloped indentations for the spine and buttocks for improved comfort.



ABILITY TO MAXIMIZE SPACE

healtHcentric stackers can be configured to maximize space within waiting areas. Stackers can be ganged with or without arms to create rows or separated to form groupings and temporary seating areas should it be required.



HEALTHCENTRIC GUEST CHAIRS

The healtHcentric Guest Series offers the same durability, comfort and modular design as our regular guest and stackable seating and are designed to match these chair's aesthetics to form a coherent look.

Upholstered healtHcentric Guest chairs are warranted up to 350-500 lbs.



SUPERIOR CLEANABILITY

healtHcentric stackable chairs are designed from top to bottom to be easily cleanable and easily sterilized. The Solid Back Cap provides additional durability and cleanability.

CANADA 2023 healthcentric.com

STACKABLE | **GUEST SEATING***



Dimensions

Stacker Model	Overall Width (in)	Overall Depth (in)	Overall Height (in)	Seat Height (in)	Height of Arms from Floor (in)	Width Between Arms (in)	Seat Depth (in)	Chair Weight (lbs)	Chair Weight Capacity (lbs)
healtHcentric Eco Stacker, Plastic Seat and Back without Arms	20.25	21	33	17	Not applicable	Not applicable	18.5	17	280
healtHcentric Eco Stacker, Plastic Seat and Back with Arms	23.75	21	33	17	26.25	18	18.5	19	280
healtHcentric Eco Stacker, Plastic Back and Upholstered Seat without Arms	20.25	21	33	17	Not applicable	Not applicable	18.5	16	280
healtHcentric Eco Stacker, Plastic Back and Upholstered Seat with Arms	23.75	21	33	17	26.25	18	18.5	18	280
healtHcentric Stacker, Upholstered Back and Seat without Arms	20.25	19.5	33	17	Not applicable	Not applicable	19.5	18	280
healtHcentric Stacker, Upholstered Back and Seat with Arms	23.75	19.5	33	17	26.25	18	19.5	20	280
healtHcentric Guest, Upholstered Back and Seat with Arms 21"	26	27	36	17	26	23.75	20	41	350
healtHcentric Guest, Upholstered Back and Seat with Arms 24"	30	27	36	17	26	26.5	20	43	450
healtHcentric Guest, Upholstered Back and Seat with Arms 30"	36	27	36	17	26	32,25	21	47	500
healtHcentric Guest, Hip Chair, Upholstered Back and Seat with Arms	23.75	19.5	33	26	31.5	18	19.5	20	280

^{*}Please refer to our **Cross Reference Guide** on page 72 for product change notifications.

COM: Yardage Requirements

Stacker Model	Yardage Seat and Back	Yardage Seat	Yardage Back
healtHcentric Eco Stacker, Plastic Back and Upholstered Seat without Arms	Not applicable	1.0	Not applicable
healtHcentric Eco Stacker, Plastic Back and Upholstered Seat with Arms	Not applicable	1.0	Not applicable
healtHcentric Stacker, Upholstered Back and Seat without Arms	1.25	1.0	1.0
healtHcentric Stacker, Upholstered Back and Seat with Arms	1.25	1.0	1.0
healtHcentric Guest, Upholstered, Back and Seat with Arms 21"	3.0	1.5	1.5
healtHcentric Guest, Upholstered, Back and Seat with Arms 24"	3.5	2.0	2.0
healtHcentric Guest, Upholstered, Back and Seat with Arms 30"	4.0	2.5	2.0
healtHcentric Guest, Hip Chair, Upholstered Back and Seat with Arms	1.25	1.0	1.0



healtHcentric Eco Stacker with Cart Option Shown without arms. Stackable 6 units high without cart and 10 units high with cart

> healtHcentric Eco Stacker Shown with arms



53

STACKABLE SEATING | PLASTIC*



			COM											IC Plus
DESCRIPTION/MO	DEL	ARM TYPE	1	2	3	4	5	6	7	8	9	10	11	12
	Stacker, Plastic Back a	nd Seat												
	health-ECO-STACKER	Without Arms	395											
	Stacker with Arms, Pla	astic Back and Se	at											
	health-ECO-STACKER-A	With Arms	464											
	Stacker, Plastic Back and Upholstered Seat													
	health-ECO-STACKER- UPH	Without Arms	478	488	498	508	518	528	538	548	558	568	578	588
Co.	Stacker with Arms, Pl	astic Back and U	pholste	red Se	at									
	health-ECO-STACKER- UPH-A	With Arms	548	558	568	578	588	598	608	618	628	638	648	658

Ordering 5 or more **ECO-STACKERS?**

Take 15% off list price in addition to regular dealer discount.

Stackers must be shipped in increments of 5 (i.e. 5, 10, 15).

Specifications

health-ECO- STACKER	health-ECO- STACKER-A	Notes
20" w x 12.5" h	20" w x 12.5" h	Unique scalloped indentations for the spine. Handle in back for easy movement.
		Unique scalloped indentations
18" w x 18.5" d	18" w x 18.5" d	for the seat bones High Resilient (HR) foam ensures longer-term comfort and no bottoming.
18" w x 19.5" d	18" w x 19.5" d	Dual curve waterfall seat.
17"	17"	
Cart Option)		
•	•	Black
•	•	Offers additional stability. See page 67 for Glides information.
•	•	
N/A	•	
	20" w x 12.5" h 18" w x 18.5" d 18" w x 19.5" d 17" Cart Option) •	STACKER STACKER-A 20" w x 12.5" h 20" w x 12.5" h 18" w x 18.5" d 18" w x 19.5" d 17" 17" Cart Option) • • • • • •

CANADA 2023 healthcentric.com

^{*}Please refer to our **Cross Reference Guide** on page 72 for product change notifications.

STACKABLE SEATING | PLASTIC



Options

Description	health- ECO- STACKER	health- ECO- STACKER-A	Option Code	Upcharge	Notes
Backrest	STACKER	STACKER-A			
Gray Plastic Back	•	•	PLABG	No charge	Unique scalloped indentations for the spine. Handle in back for easy movement.
Seat					
Gray Dual Curve Waterfall Plastic Seat	٠	•	PLASG	No charge	18" w x 18.5" d Unique scalloped indentations for the seat bones. Available for Plastic back and seat stacker models only
Base/Glides/Casters					
Urethane Stacker Casters	•	•	USC	105	For multi surface use.
Frame					
Gray Stacker Arms	NA	•	GAC	No charge	
Silver Frame	•	•		No charge	See page 13 for more info.
Ganging Brackets (set of 2)	•	•	GB	53	
Cart	•	•	CART	495	23" w x 29.75" l x 14.75" h Stackable 6 units high without cart and 10 units high with cart.
Wall Saver Frame	•	•	WSF	76	Wallsaver frames require a minimum order quantity of 50 and have a 5-8 week lead time



healtHcentric Eco Stacker Gray package with Arms



healtHcentric Eco Stacker standard Black



healtHcentric Eco Stacker Upholstered seat

54 CANADA 2023 healthcentric.com

55

STACKABLE SEATING | UPHOLSTERED*



			COM											IC Plus**
DESCRIPTION/MC	DEL	ARM TYPE	1	2	3	4	5	6	7	8	9	10	11	12
	Stacker, Upholstered Back and Seat, Solid Back Cap													
	health-STACKER-PB	Without Arms	594	609	624	639	654	669	684	699	714	729	744	759
	Stacker with Arms, Up	holstered Back	and S	eat, Sol	id Bacl	‹ Сар								
	health-STACKER-PB-A	With Arms	663	678	693	708	723	738	753	768	783	798	813	828

CON 4

Specifications

Description	health-STACKER-PB	health-STACKER-PB-A	Notes
Backrest			
Dual Curve Backrest	19" w x 15.5" h	19" w x 15.5" h	Upholstered backrest. Back brackets are concealed except when upholstered in vinyl or PVC free fabrics.
Black Solid Back Cap	•	•	
Seat			
Upholstered Seat	18.5" w x 19.5" d	18.5" w x 19.5" d	High Resilient (HR) foam ensures longer- term comfort and no bottoming. Dual curve waterfall seat.
Seat Height	17"	17"	
Frame (Stackable 6 Units High or 10 Units High wi	th Cart Option)		
14 Gauge, 7/8" Steel Tube Frame	•	•	Black
Legs with Durable Custom Glides	•	•	Offers additional stability. See page 67 for Glides information.
Black Textured Semi-Gloss Powder Coat Paint	•	•	
Glass Filled Urethane Arms (Black)	N/A	•	



Ordering 5 or more health-STACKERS?

Take 15% off list price in addition to regular dealer discount.

healthcentric.com

Stackers must be shipped in increments of 5 (i.e. 5, 10, 15).

healtHcentric Stacker with Optional Casters

Chair can be stacked with casters

CANADA 2023

^{*}Please refer to our Cross Reference Guide on page 72 for product change notifications.

^{**}IC Plus Can only be specified on the seat and is not available for the backrest. Additional upholstery is required for the backrest when IC Plus is specified on the seat. In order to calculate the price of the unit, find the average price of the IC Plus and the backrest upholstery price.

STACKABLE SEATING | UPHOLSTERED





healtHcentric Stacker with Arms Shown with Silver Frame option

Options

Description	health- STACKER-PB	health- STACKER-PB-A	Option Code	Upcharge	Notes
Base/Glides/Casters					
Urethane Stacker Casters	•	•	USC	105	For multi surface use.
Frame					
Gray Stacker Arms	NA	•	GAC	No charge	
Silver Frame	•	•		No charge	See page 13 for more info.
Ganging Brackets (set of 2)	•	•	GB	53	
Cart	•	•	CART	495	23" w x 29.75" l x 14.75" h Stackable 6 units high without cart and 10 units high with cart.
Wall Saver Frame	•	•	WSF	76	Wallsaver frames require a minimum order quantity of 50 and have a 5-8 week lead time



Cart Option Stackable 6 units high without cart and 10 units high with cart



GUEST SEATING | **UPHOLSTERED***



		COM											IC Plus
DESCRIPTION/MC	DDEL	1	2	3	4	5	6	7	8	9	10	11	12
	21" healtHcentric Guest with Arms, Upholstered Back and Seat												
	health-GUEST-21	872	892	912	932	952	972	992	1,012	1,032	1,052	1,072	1,092
	24" healtHcentric Guest with Arms, Upholstered Back and Seat												
	health-GUEST-24	945	970	995	1,020	1,045	1,070	1,095	1,120	1,145	1,170	1,195	1,220
1 1	30" healtHcentric Guest with Arms	, Upholster	ed Back	c and S	eat								
	health-GUEST-30	1,020	1,050	1,080	1,110	1,140	1,170	1,200	1,230	1,260	1,290	1,320	1,350

^{*}Please refer to our Cross Reference Guide on page 72 for product change notifications.

Specifications

Description	health-GUEST	Notes
Backrest		
Dual Curve healtHcentric Backrest 21"	21" w x 17" h	
Dual Curve healtHcentric Backrest 24"	24" w x 17" h	Upholstered backrest. Back brackets are concealed except when upholstered in vinyl or PVC free fabrics.
Dual Curve healtHcentric Backrest 30"	30" w x 17" h	- men apholisioned in viry, or the need tablics.
healtHcentric Guest Seat		
Upholstered Seat 21"	21" w x 20" d	High Resilient (HR) foam ensures longer-term comfort and
Upholstered Seat 24"	24" w x 20" d	no bottoming.
Upholstered Seat 30"	30" w x 20" d	Dual curve waterfall seat.
Seat Height	17"	
Frame		
10 Gauge, 7/8" Steel Tube Frame	•	Black
Kick Back Wall Saver Legs with Durable Custom Glides	•	Offers additional stability. See page 67 for Glides information.
Black Textured Semi-Gloss Powder Coat Paint	•	
Glass Filled Urethane Arms (Black)	•	





^{**}IC Plus Can only be specified on the seat and is not available for the backrest. Additional upholstery is required for the backrest when IC Plus is specified on the seat. In order to calculate the price of the unit, find the average price of the IC Plus and the backrest upholstery price.

GUEST SEATING | **UPHOLSTERED**



Options

Description	Option Code	Upcharge	Notes
Frame			
Gray Stacker Arms	GAC	No charge	
Silver Frame		No charge	See page 13 for more info.
Ganging Brackets (set of 2)	GB	53	



healtHcentric Guest 21" Optional Silver Frame Weight Capacity 350 lbs



healtHcentric Guest 24" Optional Silver Frame Weight Capacity 450 lbs



healtHcentric Guest 30" Optional Silver Frame Weight Capacity 500 lbs

59

GUEST SEATING | HIP CHAIR*



			COM											IC Plus**
DESCRIPTION/MO	DEL	ARM TYPE	1	2	3	4	5	6	7	8	9	10	11	12
	Hip Chair with	Arms, Upholstered	Back an	d Seat,	Solid B	ack Ca	р							
	health-HIP	with Arms	1,182	1,207	1,232	1,257	1,282	1,307	1,332	1,357	1,382	1,407	1,432	1,457

^{*}Please refer to our Cross Reference Guide on page 72 for product change notifications.

Specifications

Description	health-HIP	Notes
Backrest		
Dual Curve Backrest	19" w x 15.5" h	Upholstered backrest. Back brackets are concealed except when upholstered in vinyl or PVC free fabrics.
Black Solid Back Cap	•	
Seat		
Upholstered Seat	18.5" w x 19.5" d	High Resilient (HR) foam ensures longer-term comfort and no bottoming. Dual curve waterfall seat.
Seat Height	26"	The foot rest is 9" from the floor.
Frame		
14 Gauge, 7/8" Steel Tube Frame	•	Black
Legs with Durable Custom Glides	•	Offers additional stability. See page 67 for Glides information.
Black Textured Semi-Gloss Powder Coat Paint	•	
Glass Filled Urethane Arms (Black)	•	



healtHcentric Hip Chair Standard Black



healtHcentric Hip Chair Optional Silver Frame and Gray Arms

CANADA 2023 healthcentric.com

^{**}IC Plus Can only be specified on the seat and is not available for the backrest. Additional upholstery is required for the backrest when IC Plus is specified on the seat. In order to calculate the price of the unit, find the average price of the IC Plus and the backrest upholstery price.


GUEST SEATING | HIP CHAIR



Options

Description	Option Code	Upcharge	Notes
Frame			
Gray Stacker Arms	GAC	No charge	
Silver Frame		No charge	See page 13 for more info.
Ganging Brackets (set of 2)	GB	53	

60 CANADA 2023 healthcentric.com



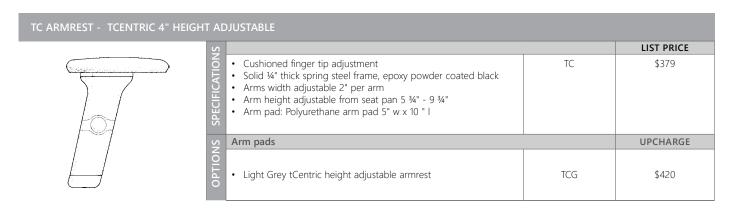
ARMS

Arms

Arm supports help stabilize the upper body thereby reducing the negative static muscle activity and assist in getting in and out of the chair. Arm supports that adjust in and out as well as up and down help ensure the weight of your arms is comfortably supported and reduce stress on your neck and shoulders.

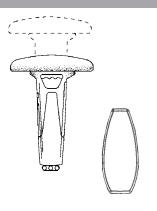
ARM TYPE	CODE	PAGE
Height Adjustable	TC 4ATC	105
	4ATAOT 3ATAOT SATAOT TATA	106
Height & Swivel Adjustable	TC360 4ATC360 SWV	107
	3SWVOT SATASWV	108
Height & Lateral	TCL	108
	4ATCL	109
Height, Lateral & Swivel	TCL360 4ATCL60	109
Non-Adjustable	E500 BRAR	110

Height Adjustable



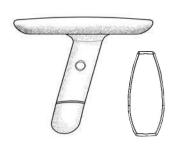
2			LIST PRICE
CIFICATI	 Finger trigger adjustment Solid ¼" thick spring steel frame, epoxy powder coated black Arms width adjustable 2" per arm Arm height adjustable from seat pan 7" - 11 ½" Arm pad: Polyurethane arm pad 5" w x 10 " I 	4ATC	\$400

4ATAOT ARMREST - 4" HEIGHT ADJUSTABLE



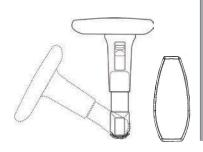
2			LIST PRICE
SPECIFICATIONS	Finger trigger adjustment Solid ¼" thick spring steel frame, epoxy powder coated black Arms width adjustable 2" per arm Arm height adjustable from seat pan 5 ¼"-9 ¼" Arm pad: Polyurethane oval tube arm cap 4 ¼"w x 10 %"	4ATAOT	\$317
IS	Arm pads		
ONS	Oval tube polyurethane short arm pad 4 ¼"w x 9"l	4ATAOTSH	\$332
OPTI	Bracket	UPCHARGE	
0	• 1" Lower arm	EDD	\$33
	• 2" Higher arm	NDD	\$33

3ATAOT ARMREST - 3" HEIGHT ADJUSTABLE



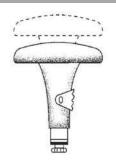
2			LIST PRICE
SPECIFICATIONS	 Finger tip adjustment Solid ¼" thick spring steel frame, epoxy powder coated black Arms width adjustable 2" per arm Arm height adjustable from seat pan 6" - 9" Oval tube polyurethane arm pad 4 ¾"w x 10 %"I 	ЗАТАОТ	\$208
2	Arm pads		
OPTIONS	Short polyurethane arm pad 4 ¼" w x 9"l	3ATAOTSH	\$208
g	• Oval upholstered arm pad 5 ¼" w x 10"l	3ATAOV	\$248

SATAOT ARMREST - SWING AWAY HEIGHT ADJUSTABLE



2			LIST PRICE	
	 Finger trigger adjustment Swing away, finger adjustment Solid ¼" thick steel frame, epoxy powder coated black Arms width adjustable 2" per arm Arm height adjustment from seat pan 7 ¾" – 10 ½" Arm pad: Polyurethane oval tube arm cap 4 ½"w x 10 %"I 	SATAOT	\$399	
	See pages 109-110 for optional upholstered arm pads			
	ESD (available for the Ergo F and 2F ESD)	SATAESD	\$425	

TATA ARMREST - HEIGHT ADJUSTABLE



1	

		LIST PRICE
 Finger trigger adjustment Solid ¼" thick spring steel frame, epoxy powder coated black Arms width adjustable 2" per arm Arm height adjustment from seat pan 5 ¾" – 8 ¾" Arm pad: Polyurethane oval tube arm cap 4 ½"w x 10 %"I Available for the Ergo F and 2F ESD 	TATAESD	\$300

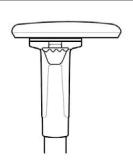
Height & Swivel Adjustable

TC360 ARMREST - TCENTRIC HEIGHT & SWIVEL ADJUSTABLE



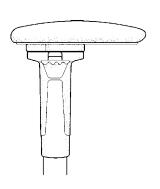
2			LIST PRICE
SPECIFICATIONS	 Cushioned finger tip adjustment Proprietary swivel adjustment rotates 360° > When rotated 180° the forearm pad moves 2" forward Solid ¼" thick spring steel frame, epoxy powder coated black Arms width adjustable 2" per arm Arm height adjustable from seat pan 5 ¾" - 9 ¾" Arm pad: Polyurethane arm pad 5" w x 10 " I 	TC360	\$509
S	Arm pad & colour		
OPTIONS	Light Grey tCentric height & swivel adjustable armrest	TC360G	\$526

4ATC360 ARMREST - HEIGHT & SWIVEL ADJUSTABLI



S			LIST PRICE
SPECIFICATIONS	 Finger trigger adjustment Proprietary swivel adjustment rotates 360° > When rotated 180° the forearm pad moves 2" forward Solid ¼" thick spring steel frame, epoxy powder coated black Arms width adjustable 2" per arm Arm height adjustable from seat pan 7 ¼" - 11 ¾" Arm pad: Polyurethane arm pad 5" w x 10 " l 	4ATC360	\$553

SWV ARMREST- HEIGHT & SWIVEL ADJUSTABLE



S			LIST PRICE
SPECIFICATIONS	 Finger trigger adjustment Proprietary swivel adjustment rotates 360° > When rotated 180° the forearm pad moves 2" forward Solid ¼" thick spring steel frame, epoxy powder coated black Arms width adjustable 2" per arm Arm height adjustable from seat pan 6 ¼" - 10 ¼" Arm pad: Oval Black Destiny upholstered padded arm pad 5 ¼" w x 10" 	SWV	\$476
S	Arm pads		
OPTIONS	Oval tube polyurethane 4 ¼" w x 10 %"I when rotated 180° the arm pad moves 3" forward	SWVOT	\$405
ОР	Oval tube polyurethane short arm pad 4 ¼"w x 9"l when rotated 180° the arm pad moves 1 ½" forward	SWVOTSH*	\$405
	Bracket		UPCHARGE
	• 1" Lower arm	EDD	\$33
	• 2" Higher arm	NDD	\$33

^{*}Recommended for use on myCentric Series

SWVOT ARMREST - 3" HEIGHT & SWIVEL ADJUSTABLE • Finger tip adjustment • Proprietary swivel adjustment rotates 360° • When rotated 180° the forearm pad moves 3" forward • Solid ¼" thick spring steel frame, epoxy powder coated black • Arms width adjustable 2" per arm • Arm height adjustable from seat pan 6 ¾" - 9 ¾" • Arm cap: Oval tube polyurethane arm pad 4 ¼ "w x 10 %"| Arm pads • Short polyurethane arm pad 4 ¼ "w x 9"|* • When rotated 180° the forearm pad moves 1 ½" forward 3SWVOT \$335

SATASWV ARMREST- SWING AV	AY HEIGHT & SWIVEL ADJUSTABLE		LIST PRICE
	Proprietary swivel adjustment The solid ¼" thick steel frame, epoxy powder coated black Arms width adjustable 2" per arm Arm height adjustment from seat pan 8 ½" - 11 ½" Arm pad: Oval upholstered arm pad 5 ¼" w x 10" I	SATASWV	\$515
	• See pages 109-110 for optional upholstered arm pads		

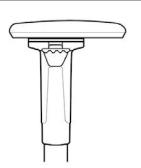
Height & Lateral

2			LIST PRICE
SPECIFICATION	 Cushioned finger tip adjustment Arm lateral adjustment 2 ½" inwards Solid ¼" thick spring steel frame, epoxy powder coated black Arms width adjustable 2" per arm Arm height adjustable from seat pan 5 ¾" - 9 ¾" Arm pad: Polyurethane arm pad 5"w x 10" 	TCL	\$509
S	Arm pad & colour		LIST PRICE
OPTION	Light Grey tCentric height & lateral adjustable armrest	TCLG	\$524



^{*}Recommended for use on myCentric Series

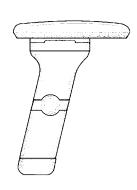
4ATCL ARMREST - HEIGHT & LATERAL ADJUSTABLE



-IVAI	RAL ADJUSTABLE					
2			LIST PRICE			
SPECIFICATIONS	 Finger trigger adjustment Arm lateral adjustment 2 ½" inwards Solid ¼" thick spring steel frame, epoxy powder coated black Arms width adjustable 2" per arm Arm height adjustable from seat pan 8 ¼" - 12 ¾" Arm pad: Polyurethane arm pad 5"w x 10" 	4ATCL	\$553			

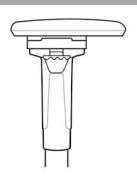
Height, Lateral & Swivel

TCL360 ARMREST – TCENTRIC HEIGHT, SWIVEL & LATERAL ADJUSTABLE



эпі	, SWIVEL & LATERAL ADJUSTABLE		
IS			LIST PRICE
SPECIFICATIONS	 Cushioned finger tip adjustment Proprietary swivel adjustment rotates 360° > When rotated 180° the forearm pad moves 2" forward Arm lateral adjustment 2 ½" inward Solid ¼" thick spring steel frame, epoxy powder coated black Arms width adjustable 2" per arm Arm height adjustable from seat pan 6 ½" - 10 ½" Arm pad: Polyurethane arm pad 4 ¾"w x 10 ¼" 	TCL360	\$549
IS	Arm pad & colour		LIST PRICE
OPTIONS	Light Grey tCentric height, swivel & lateral adjustable armrest	TCL360G	\$565
Ō	Midnight Black tCentric armrest with Nytek Black Upholstery	TCL360UPBL	\$549
	Light Grey tCentric armrest with Nytek Grey Upholstery	TCL360UPG	\$565

4ATCL360 ARMREST – HEIGHT, SWIVEL & LATERAL ADJUSTABLE



	E & EM EINE ROJOSTABLE		LIST PRICE
SPECIFICATIONS		4ATCL360	\$584

Fixed Arms



BRAR - FIXED ARM					
	<u>v</u>		LIST PRICE		
	 Fixed Arm with Polyurethane Pad Not width adjustable Arm height from seat pan 8 ½" Polyurethane arm pad 3 ½" wide by 10" long 	BRAR	\$131		
\ \	Arm pads				
	Arm bracket with chrome accent	BRARCH	\$162		

Arm Pad Options

OVAL - OVAL UPHOLSTERED	ARM PAD			UPCHARGE
	SPECIFICATIONS	5 ¼"w x 10"l Upholstered in Black Destiny, an engineered nytek leather match	OVAL	\$55
	S	Jpholstered in		UPCHARGE
	NOI .	Fabric	OVALF	\$55
	o l	Leather	OVALL	\$89

OT - OVAL TUBE ARM PAD				
	<u>S</u>			UPCHARGE
SPECIFICATION	ECIFICATION	• 4 ¼"w x 10 %"l • Polyurethane arm cap	ОТ	\$17
€# \\	S	Short Arm Pad		UPCHARGE
H	ION	• 4 ¼"w x 9"	OTSH*	\$18
\\ \ \ \ \ \ \ \ \ \ \ \ \ \ \ \ \ \ \	OP.	Oval Tube Upholstered Arm Pad*		
		4 ½ "w x 10 %" Upholstered in Black Destiny, an engineered nytek leather match	OTOVAL	\$55
		Upholstered in**		UPCHARGE
		Black Destiny	OTU	\$33
		Fabric	OTF	N/C
*Recommended for use		Leather	PTL	\$85
on myCentric Series				

Arm Brackets Styles

DROP DOWN ARM BRA	ACKET				
	F	2			LIST PRICE
		SPECIFICATION	 Drop-down arm bracket style allows for 4" of height adjustment and lower height options. 	4ABR	\$107

L-SHAPED ARM BRACKET (OVAL TUBE OPTION SHOWN)**				
	S		LIST PRICE	
	 Two L-shaped arm bracket styles offer 3" of height adjustment. A shorter bracket option is available (Trigger arm rest only) to accommodate smaller seat pan sizes. 	OTBR	\$97	
	**Cannot be used on a swivel arm bracket			



OPTIONS, UPHOLSTERY & PARTS

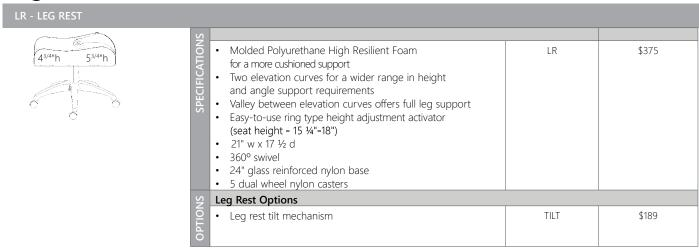
Adjustable Headrest

AHR - ADJUSTABLE HEADREST			
A	<u>s</u>		
7 ½"	 Side stitching offers cushioned support with a tailored look Durable headrest cap has a stylish line pattern Patented headrest bracket has 3 pivot points with 7" vertical and horizontal adjustments to provide the maximum range of adjustability Dampers in pivot mechanisms allow the headrest to be moved to the desired position without loosening 7 ½"h x 11 ¾"w Convex curve for additional support 	AHR	\$466
	Light grey option	AHRG	\$506

24Centric & eCentric Executive Series Adjustable Headrest

24AHR - 24CENTRIC AND ECE	NTRIC EXECUTIVE ADJUSTABLE HEADREST		
6 1/2" 13 1/2" ->	Side stitching of upholstered headrest cap offers cushioned support with a tailored look Patented headrest bracket has 3 pivot points with 7" vertical and horizontal adjustments to provide the maximum range of adjustability Dampers in pivot mechanisms allow the headrest to be moved to the desired position without loosening 6 ½"h x 13 ½"w	24AHR	\$466

Leg Rest



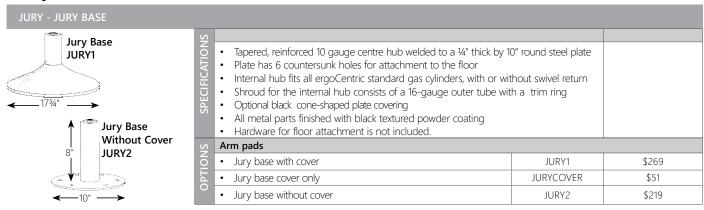
Footrest

\$182 • 1 ¾" Laminated MDF footplate FOOTFLEXOR • Foot plate height 3 ½" • Dimensions: 18"w x 11 ½"d • Inset vinyl non-slip tread, %" diameter chrome plated steel tube rubber non-slip feet Footplate and tubular frame are one part • 1¾" Laminated MDF footplate TALLFOOTFLEXOR \$207 Foot plate height 6" • Dimensions: 18"w x 11 1/2"d • Inset vinyl non-slip tread, %" diameter chrome plated steel tube rubber non-slip feet • Footplate and tubular frame are one part

Shelf

UTILITYSHELF - UTILITY SHELF				
SPECIFICATIONS	22" w x 15.5" d Hands free opening when your hands are full or contaminated. Weight capacity 120 lbs.	UTILITYSHELF	\$630	

Jury Base



Anti-fatigue Mats

AFM - ANTI-FATIGUE MAT			
	 Work well in conjuction with standing height, height adjustable work stand seating and stools Non-slip top and bottom with no-trip beveled edge Safe, non-toxic and latex-free (No PVC or BPAs) Flame resistant up to 200° C Dimensions: ¾" thick Convex curve for additional support 1 year warranty 	<stations, sit<="" td=""><td></td></stations,>	
	Size Options		
	Anti-Fatigue Mat 18" x 24" All All All All All All All A	AFM-18x24	\$117
	Anti-Fatigue Mat 36" x 24" All All All All All All All A	FM-36x24	\$194

Casters and Glides

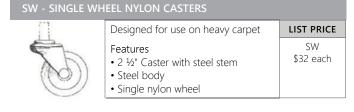
See chair specification pages for availability and pricing

Designed for use on carpeted surfaces. Features 2" diameter caster with steel stem Nylon body Dual nylon wheels Pesigned for use on carpeted surfaces NC \$11 each

UC - DUAL WHEE	EL URETHANE CASTERS	
m	Designed for use on hard floor, tile,	LIST PRICE
	concrete, marble floors.	UC
	Features	\$22 each
	• 2" diameter caster with steel stem	
	Nylon body	
	Dual polyurethane wheels	

	Provides the stability of a glide and	LIST PRICE
	mobility of a caster. When the user's weight is on the chair, the wheels lock. With no weight on the chair, the caster unlocks and moves freely.	LON \$53 each
West starts	Features • 2 ¼" caster with steel stem • Nylon body • Dual urethane wheels • Brakes	

LOF - LOCK OFF (JRETHANE CASTERS	
BRACE SEATE	Ideal for use on tile floors. When the user's weight is off the chair, a brake is applied to prevent the chair from rolling away. Features • 2 ¼" Caster with steel stem • Nylon body • Dual nylon wheels • Brakes	LOF \$34 each



USC - URETHANE STACKER CASTERS				
L.j	Designed for use on hard floors	LIST PRICE		
	including tile, concrete and marble	USC		
	Features	\$30 each		
	• 1 ½" diameter caster with nylon body			
	Dual polyurethane wheels			

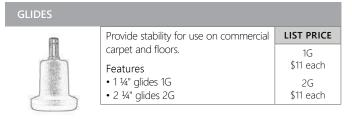
SWU - SINGLE W	HEEL URETHANE CASTERS	
277	Designed for use on rough floor	LIST PRICE
	surfaces.	SWU
1	Features	\$34 each
(1)	• 2 ½" Caster with steel stem	
	• Steel body	
	Single Urethane wheel	

OMU - SINGLE WHEEL NEOPRENE CASTER					
A	Designed for use on rough floor	LIST PRICE			
	surfaces. Adds 2 ½" to seat height	2" OMC			
7	Features	\$50 each			
\wedge	• Two options available, 3" or 2"	3" OMU			
	Steel body	\$66 each			
	Single urethane wheel				
	<u> </u>				

	Designed for commercial carpet use	LIST PRICE
	Features • 1 ½" diameter caster with nylon body • Dual nylon wheels	NSC \$26 each
CAC - SILVER AC	CENT CASTERS	

INDUSTRIAL GLII	DE	
Γ-1	Provide stability for use on commercial	LIST PRICE
	carpet and floors.	HG
6	Features	\$10 each
	• ½" (flat) glides HG	

CAC - SILVER ACCENT CASTERS					
7 7	Designed for use on carpet	LIST PRICE			
	Features • 2" diameter caster with steel stem • Silver Accent Middle body • Dual nylon wheels	CAC \$24 each			



Seat dimensions

Please see below for our range of seat sizes.

	SEAT SIZE					
Chair Series	Extra Small	Small	Large/ Standard	Plus Size	Extra Long	Extra Deep
tCentric Hybrid™ Mesh Seat	-	20"w x 16 ½ "d TMBMSS/TLGMSS	21"w x 18 ½"d TMBMS/TLGMS	-	21"w x 21 ½"d TMBMXLS/ TLGMXLS	-
tCentric Hybrid™	17 ½"w x 15 ½"d	18 ½"w x 17"d	20"w x 19"d	22"w x 19"d	20"w x 21"d	22"w x 21"d
	XSS	SS	LS	PS	XLS	XPS
airCentric™	17 ½"w x 15 ½"d	18 ½"w x 17"d	20"w x 19"d	22"w x 19"d	20"w x 21"d	22"w x 21"d
	XSS	SS	LS	PS	XLS	XPS
Saffron / Saffron R	17 ½"w x 15 ½"d	18 ½"w x 17"d	20"w x 19"d	22"w x 19"d	20"w x 21"d	22"w x 21"d
	XSS	SS	LS	PS	XLS	XPS
geoCentric™	17 ½"w x 15 ½"d	18 ½"w x 17"d	20"w x 19"d	22"w x 19"d	20"w x 21"d	22"w x 21"d
	XSS	SS	LS	PS	XLS	XPS
ecoCentric™	17 ½"w x 15 ½"d	18 ½"w x 17"d	20"w x 19"d	22"w x 19"d	20"w x 21"d	22"w x 21"d
	XSS	SS	LS	PS	XLS	XPS
eCentric™	17 ½"w x 15 ½"d	18 ½"w x 17"d	20"w x 19"d	22"w x 19"d	20"w x 21"d	22"w x 21"d
	XSS	SS	LS	PS	XLS	XPS
myCentric™	17 ½"w x 15 ½"d	18 ½"w x 17"d	20"w x 19"d	22"w x 19"d	20"w x 21"d	22"w x 21"d
	XSS	SS	LS	PS	XLS	XPS
ergoForce™	17 ½"w x 15 ½"d	18 ½"w x 17"d	20"w x 19"d	22"w x 19"d	20"w x 21"d	22"w x 21"d
	XSS	SS	LS	PS	XLS	XPS
Specialty Seating	17 ½"w x 15 ½"d	18 ½"w x 17"d	20"w x 19"d	22"w x 19"d	20"w x 21"d	22"w x 21"d
	XSS	SS	LS	PS	XLS	XPS
Chair Series	Small	Small Heavy Duty	Large/ Standard	Large Heavy Duty	Plus Size	Extra Wide
eCentric Executive™	20"w x 17"d	24"w x 19"d	20"w x 19"d	24"w x 21"d	22"w x 21"d	22"w x 19"d
	24CSS	SSHD	24CSTD	LSHD	24CPS	24CXW
24Centric™	20"w x 17"d	24"w x 19"d	20"w x 19"d	24"w x 21"d	22"w x 21"d	22"w x 19"d
	24CSS	SSHD	24CSTD	LSHD	24CPS	24CXW
Chair Series	Small	Small Heavy Duty	Large/ Standard	Large Heavy Duty	Plus Size	Extra Wide
e500™	-	-	22"w x 21"d 24CPS	24"w x 21"d E5LSHD	_	26"w x 21"d E5XW

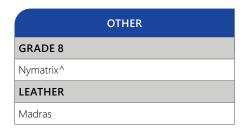
ergoCentric Approved Fabrics

ergoCentric Approved Fabrics include upholsteries that have undergone exhaustive review to determine top-selling fabrics, patterns and colours. From there we tested and re-tested the materials to ensure they accentuate the ergonomic function of our seating. It was only after this rigorous process that a fabric was included in the ergoCentric Approved carded program.

All ergoCentric Approved Fabrics:

- Have a 10 year performance warranty
- Allow seating systems to be available in 10 business days*^
- Ensure the optimal ergonomic seating experience is provided







Leather matches are available in the following colors: Poppy, Aspen, Crimson, Cobblestone, Brownie, Clay, Chocolate, Black, Ginger

- * Exclusive to ergoCentric
- ^ Nymatrix has a 15 day lead time

Note: For optimal cleanability, non-tailored seats are standard for vinyl upholstery. Tailored vinyl seats are available at an additional cost, but are not recommended. Please contact your sales representative for more information.

Other Upholstery Options

GRADE 12 IC plus Upholstery Solution

Fabrics listed were current at the time of printing. For an up-to-date list please visit the Fabrics and Finishes section of ergoCentric.com. Graded-in patterns and color sections are subject to change without notification.

Maintenance

Fabrics

Keep clean with regular vacuuming. For spills, absorb as much as possible with a damp cloth, but do not rub. For stains, we recommend professional cleaning.

Vinyl

Clean with soft cloth dampened with mild soap solution. For stains, a sponge or soft brush may be used with mild non-abrasive cleaner.

Leather

Occasional dusting/vacuuming for a more thorough cleaning.

tCentric Hybrid Mesh

To prevent overall soil, frequent vacuuming or light brushing to remove dust and grime is recommended. Spot clean with mild soap and water. The use of bleach is to be avoided; however, a 1:10 bleach solution may be used for infrequent disinfecting when necessitated. The accumulated wet contact time should be limited to a maximum of 2 hours over the life of the chair. Virex can also be used.

IC plus Upholstery Solution

IC plus can be cleaned with any healthcare detergent or disinfectant when used on the quantities and manners specified by the cleaning agents' labeled cleaning instructions.



Customer's own materials

COM Fabric Instructions

Please provide us with the required information listed below and we will confirm if there is the need for testing. Approved COM and samples for testing, if required, must be sent to your Customer Service Representative at 275 Superior Blvd. Mississauga, ON, Canada L5T 2L6 in accordance with the COM terms as described on page 5. Please contact Customer Service for special shipping instructions.

For both Hassle Free and Traditional COM orders, we require the following information with your purchase order to provide accurate customer service and order fulfillment:

Fabric supplier or mill

Fabric description

Name

Number

Colour Pattern

Any special application details

Pattern orientation

Fabric selection by application (inner or outer back for example)

Note: For all seating lines with separate seats and backs we offer the no-charge option of specifying different fabric colours for inner or outer backs and seats.

All COM orders are subject to the Terms and Conditions of Sale; CUSTOMERS OWN MATERIAL as appropriate.



Parts

BACKRESTS - GRADE ONE FABRIC • geoCentric Mid-Back with Back Cap - Dedicated Task • geoCentric Mid-Back with Back Cap - Synchro Glide • geoCentric Mid-Back with Back Cap - Synchro Glide • geoCentric Mid-Back with Back Cap - Multi Tilt • geoCentric Mid-Back with Back Cap - Multi Tilt • geoCentric Tall-Back - Dedicated Task GEOMBPBCKT1 • geoCentric Tall-Back - Synchro Glide • geoCentric Tall-Back - Synchro Glide • geoCentric Tall-Back - Synchro Glide • geoCentric Tall-Back - Multi Tilt • geoCentric Extra Tall-Back - Dedicated Task GEOTBMT1 • geoCentric Extra Tall-Back - Dedicated Task GEOTBMT1 • geoCentric Extra Tall-Back - Nee Tilt • geoCentric Extra Tall-Back - Multi Tilt • Saffron R Mid-Back • Saffron R High Back • Saffron 1 Back - Dedicated Task • Saffron 1 Back - Dedicated Task • Saffron Nid-Back • Saffron Mid-Back - Dedicated Task • Saffron Mid-Back - Multi Tilt • Saffron Mid-Ba	RICE		BACKRESTS - GRADE ONE FABRIC	CODE	LIST PRICE
• geOCentric Mid-Back with Back Cap - Synchro Glide • geoCentric Mid-Back with Back Cap - Multi Tilt • geoCentric Mid-Back with Back Cap - Multi Tilt • geoCentric Tall-Back - Dedicated Task GEOMBPBCKT1 • geoCentric Tall-Back - Synchro Glide GETOTBSG1 \$412 • geoCentric Tall-Back - Multi Tilt GEOTBMT1 \$412 • geoCentric Tall-Back - Multi Tilt GEOTBMT1 \$412 • geoCentric Tall-Back - Multi Tilt GEOTBMT1 \$412 • geoCentric Extra Tall-Back - Multi Tilt GEOTBMT1 \$412 • geoCentric Extra Tall-Back - Multi Tilt GEOTBMT1 \$412 • geoCentric Extra Tall-Back - Multi Tilt GEOTBMT1 \$721 • geoCentric Extra Tall-Back - Multi Tilt GEOXTBMT1 \$721 • geoCentric Extra Tall-Back - Multi Tilt GEOXTBMT1 \$721 • geoCentric Extra Tall-Back - Multi Tilt GEOXTBMT1 \$721 • Saffron R Mid-Back - Multi Tilt GEOXTBMT1 \$721 • Saffron R Mid-Back - Knee Tilt GEOXTBMT1 \$721 • Saffron R Mid-Back SAFRMB1 \$339 • Saffron R Tall-Back SAFRMB1 \$339 • Saffron R High Back SAFRB1 \$3669 • Saffron I Back - Dedicated Task SAFRB1 \$669 • Saffron Mid-Back - Dedicated Task SAFIBDT1 \$170 • Saffron Mid-Back - Dedicated Task SAFIBDT1 \$170 • Saffron Mid-Back - Dedicated Task SAFIBBDT1 \$371 • Saffron Mid-Back - Multi Tilt SAFMBPBCDT1 \$282 • Saffron Mid-Back - Multi Tilt SAFMBPBCDT1 \$282 • Saffron High Back - Dedicated Task SAFHBDT1 \$371 • Saffron High Back - Dedicated Task SAFHBDT1 \$470 • Saffron High Back - Multi Tilt SAFHBMT1 \$471 • iCentric Mid-Back - Multi Tilt ICMBMT1 \$471 • iCentric Mid-Back - Multi Tilt ICMBMT1 \$471 • iCentric Mid-Back - Multi Tilt ICMBMT1 \$471 • iCentric Mesh Back - Dedicated Task ICMESHBACKD121 \$532 • ecoCentric Mesh Back - Dedicated Task ICMESHBACKD121 \$532 • ecoCentric Mesh Back - Boardroom ECOMESHBACKB721 \$532 • ecoCentric Mesh Back - Boardroom ECOMESHBACKB721 \$532	ST PF	•	with Back Cap - Dedicated Task	GEOMBPBCDT1	\$305
with Back Cap - Multi Tilt • geoCentric Mid-Back with Back Cap - Knee Tilt • geoCentric Tall-Back - Dedicated Task • geoCentric Tall-Back - Dedicated Task • geoCentric Tall-Back - Synchro Glide • geoCentric Tall-Back - Multi Tilt • geoCentric Tall-Back - Multi Tilt • geoCentric Tall-Back - Multi Tilt • geoCentric Extra Tall-Back - Dedicated Task • geoCentric Extra Tall-Back - Synchro Glide • geoCentric Extra Tall-Back - Multi Tilt • Saffron R Mid-Back • Saffron R Tall-Back • Saffron R Tall-Back • Saffron R High Back • Saffron 1 Back with Back Cap - Dedicated Task • Saffron 1 Back with Back Cap - Dedicated Task • Saffron Mid-Back - Dedicated Task • Saffron Mid-Back with Back Cap - Dedicated Task • Saffron Mid-Back with Back Cap - Dedicated Task • Saffron Mid-Back - Multi Tilt • Saffron Mid-Back - Dedicated Task • Saffron Mid-Back - Multi Tilt • Saffron High Back - Dedicated Task • Saffron High Back - Multi Tilt • Centric Mid-Back - Multi Tilt • iCentric Mid-Back - Multi Tilt • iCentric Mid-Back - Multi Tilt • iCentric Mesh Back - Multi Tilt • ecoCentric Mesh Back - Boardroom ECOMESHBACKBR21 • s325		•		GEOMBPBCSG1	\$305
with Back Cap - Knee Tilt geoCentric Tall-Back - Dedicated Task geoCentric Tall-Back - Synchro Glide geoCentric Tall-Back - Multi Tilt geoCentric Tall-Back - Multi Tilt geoCentric Tall-Back - Multi Tilt geoCentric Extra Tall-Back - Dedicated Task geoCentric Extra Tall-Back - Multi Tilt geoCentric Extra Tall-Back - Multi Tilt geoCentric Extra Tall-Back - Multi Tilt geoCentric Extra Tall-Back - Knee Tilt geoCentric Extra Tall-Back - Knee Tilt Saffron R Mid-Back Saffron R Mid-Back Saffron R Tall-Back Saffron R Tall-Back Saffron R Dedicated Task Saffron 1 Back - Dedicated Task Saffron 1 Back with Back Cap - Dedicated Task Saffron Mid-Back - Multi Tilt Saffron Mid-Back with Back Cap - Dedicated Task Saffron Mid-Back with Back Cap - Multi Tilt Saffron Mid-Back with Back Cap - Multi Tilt Saffron High Back - Dedicated Task Saffron High Back - Multi Tilt Saffron High Back - Multi Tilt Saffron High Back - Multi Tilt Sicentric Mid-Back - Multi Tilt Sicentric Mesh Back - Dedicated Task Sicentric Mesh Back - Multi Tilt Sicentric Mesh Back - Mu		•	with Back Cap - Multi Tilt	GEOMBPBCMT1	\$305
• geoCentric Tall-Back - Synchro Glide • geoCentric Tall-Back - Multi Tilt • geoCentric Tall-Back - Knee Tilt • geoCentric Extra Tall-Back - Dedicated Task • geoCentric Extra Tall-Back - Synchro Glide • geoCentric Extra Tall-Back - Synchro Glide • geoCentric Extra Tall-Back - Synchro Glide • geoCentric Extra Tall-Back - Multi Tilt • geoCentric Extra Tall-Back - Multi Tilt • geoCentric Extra Tall-Back - Knee Tilt • geoCentric Extra Tall-Back - Knee Tilt • Saffron R Mid-Back • Saffron R Mid-Back • Saffron R Tall-Back • Saffron R Tall-Back • Saffron R High Back • Saffron 1 Back - Dedicated Task • Saffron 1 Back with Back Cap - Dedicated Task • Saffron Mid-Back - Multi Tilt • Saffron Mid-Back with Back Cap - Dedicated Task • Saffron Mid-Back with Back Cap - Dedicated Task • Saffron Mid-Back with Back Cap - Dedicated Task • Saffron Mid-Back with Back Cap - Dedicated Task • Saffron Mid-Back with Back Cap - Dedicated Task • Saffron Mid-Back with Back Cap - Dedicated Task • Saffron Mid-Back with Back Cap - Dedicated Task • Saffron Mid-Back with Back Cap - Multi Tilt • Saffron High Back - Dedicated Task • Saffron High Back - Multi Tilt • Saffron High Back - Multi Tilt • Saffron High Back - Multi Tilt • iCentric Mid-Back - Synchro Glide • iCentric Mid-Back - Multi Tilt • iCentric Mesh Back		•	with Back Cap - Knee Tilt	GEOMBPBCKT1	\$305
 geoCentric Tall-Back - Multi Tilt geoCentric Tall-Back - Knee Tilt geoCentric Extra Tall-Back - Dedicated Task geoCentric Extra Tall-Back - Synchro Glide geoCentric Extra Tall-Back - Synchro Glide geoCentric Extra Tall-Back - Multi Tilt geoCentric Extra Tall-Back - Multi Tilt geoCentric Extra Tall-Back - Multi Tilt geoCentric Extra Tall-Back - Knee Tilt GEOXTBMT1 \$721 geoCentric Extra Tall-Back - Knee Tilt GEOXTBKT1 \$721 \$3470 \$3471 \$		•	geoCentric Tall-Back - Dedicated Task	GEOTBDT1	\$412
 geoCentric Tall-Back - Multi Tilt geoCentric Tall-Back - Knee Tilt geoCentric Extra Tall-Back - Dedicated Task geoCentric Extra Tall-Back - Synchro Glide geoCentric Extra Tall-Back - Synchro Glide geoCentric Extra Tall-Back - Multi Tilt geoCentric Extra Tall-Back - Multi Tilt geoCentric Extra Tall-Back - Multi Tilt geoCentric Extra Tall-Back - Knee Tilt GEOXTBMT1 \$721 geoCentric Extra Tall-Back - Knee Tilt GEOXTBKT1 \$721 \$3470 \$3471 \$		•	geoCentric Tall-Back - Synchro Glide	GETOTBSG1	\$412
• geoCentric Extra Tall-Back - Dedicated Task • geoCentric Extra Tall-Back - Synchro Glide • geoCentric Extra Tall-Back - Synchro Glide • geoCentric Extra Tall-Back - Multi Tilt • geoCentric Extra Tall-Back - Multi Tilt • geoCentric Extra Tall-Back - Knee Tilt • Saffron R Mid-Back • Saffron R Tall-Back • Saffron R Tall-Back • Saffron R High Back • Saffron 1 Back - Dedicated Task • Saffron 1 Back with Back Cap - Dedicated Task • Saffron Mid-Back - Dedicated Task • Saffron Mid-Back - Dedicated Task • Saffron Mid-Back - Multi Tilt • Saffron Mid-Back with Back Cap - Dedicated Task • Saffron Mid-Back with Back Cap - Dedicated Task • Saffron Mid-Back - Multi Tilt • Saffron Mid-Back - Multi Tilt • Saffron High Back - Dedicated Task • Saffron High Back - Multi Tilt • Icentric Mid-Back - Multi Tilt • Icentric Mesh Back - Multi Tilt		•		GEOTBMT1	\$412
 geoCentric Extra Tall-Back - Synchro Glide geoCentric Extra Tall-Back - Multi Tilt geoCentric Extra Tall-Back - Multi Tilt GEOXTBMT1 \$721 geoCentric Extra Tall-Back - Knee Tilt Saffron R Mid-Back Saffron R Tall-Back Saffron R Tall-Back Saffron R High Back Saffron 1 Back - Dedicated Task Saffron 1 Back with Back Cap - Dedicated Task Saffron Mid-Back - Dedicated Task Saffron Mid-Back - Dedicated Task Saffron Mid-Back - Multi Tilt Saffron Mid-Back with Back Cap - Dedicated Task Saffron High Back - Dedicated Task Saffron High Back - Multi Tilt Saffron High Back - Multi Tilt Saffron High Back - Synchro Glide ICentric Mid-Back - Multi Tilt ICENBKT1 S471 ICENBKT1 ICHBMT1 S471 ICHBMT1 ICHBMT2 ICHBMT2 ICHBMT3 ICHBMT3 		•	geoCentric Tall-Back - Knee Tilt	GEOTBKT1	\$412
geoCentric Extra Tall-Back - Multi Tilt		•	geoCentric Extra Tall-Back - Dedicated Task	GEOXTBDT1	\$721
geoCentric Extra Tall-Back - Knee Tilt		•	geoCentric Extra Tall-Back - Synchro Glide	GETOXTBSG1	\$721
Saffron R Mid-Back SAFRMB1 \$371 Saffron R Tall-Back SAFRTB1 \$399 Saffron R High Back SAFRTB1 \$669 Saffron 1 Back - Dedicated Task SAFIDT1 \$198 Saffron 1 Back with Back Cap - Dedicated Task SAFIDT1 \$170 Task SAFRON Mid-Back - Dedicated Task SAFMBDT1 \$371 Saffron Mid-Back - Multi Tilt SAFMBMT1 \$371 Saffron Mid-Back with Back Cap - Dedicated Task SAFMBPBCDT1 \$282 Saffron Mid-Back with Back Cap - Dedicated Task SAFMBPBCDT1 \$282 Saffron Mid-Back with Back Cap - SAFMBPBCDT1 \$282 Saffron High Back - Dedicated Task SAFMBPBCDT1 \$282 Saffron High Back - Multi Tilt SAFHBDT1 \$669 Saffron High Back - Synchro Glide ICMBSG1 \$471 iCentric Mid-Back - Mult Tilt ICMBMT1 \$471 iCentric Mid-Back - Multi Tilt ICMBMT1 \$471 iCentric Mid-Back - Multi Tilt ICMBMT1 \$471 iCentric Mid-Back - Multi Tilt ICMBMT1 \$471 iCentric Mesh Back - Multi Tilt ICMESHBACKI \$678 ecoCentric Mesh Back - Dedicated Task ICMESHBACKIT1 \$532 ecoCentric Mesh Back - Boardroom ICCMESHBACKMT1 \$532		•	geoCentric Extra Tall-Back - Multi Tilt	GEOXTBMT1	\$721
Saffron R Tall-Back Safron R High Back Saffron 1 Back - Dedicated Task Saffron 1 Back with Back Cap - Dedicated Task Saffron Mid-Back - Dedicated Task Saffron Mid-Back - Dedicated Task Saffron Mid-Back - Multi Tilt Saffron Mid-Back with Back Cap - Dedicated Task Saffron Mid-Back with Back Cap - Saffron Mid-Back with Back Cap - Multi Tilt Saffron High Back - Dedicated Task Saffron High Back - Multi Tilt Saffron High Back - Multi Tilt Saffron High Back - Multi Tilt Saffron High Back - Synchro Glide Saffron High Back - Multi Tilt Saff		•	geoCentric Extra Tall-Back - Knee Tilt	GEOXTBKT1	\$721
Safron R High Back Saffron 1 Back - Dedicated Task Saffron 1 Back with Back Cap - Dedicated Task Saffron 1 Back with Back Cap - Dedicated Task Saffron Mid-Back - Dedicated Task Saffron Mid-Back - Multi Tilt Saffron Mid-Back with Back Cap - Dedicated Task Saffron Mid-Back with Back Cap - Dedicated Task Saffron Mid-Back with Back Cap - Dedicated Task Saffron Mid-Back with Back Cap - Multi Tilt Saffron High Back - Dedicated Task Saffron High Back - Dedicated Task Saffron High Back - Multi Tilt		•	Saffron R Mid-Back	SAFRMB1	\$371
Saffron 1 Back - Dedicated Task Saffron 1 Back with Back Cap - Dedicated Task Saffron Mid-Back - Dedicated Task Saffron Mid-Back - Dedicated Task Saffron Mid-Back - Multi Tilt Saffron Mid-Back with Back Cap - Dedicated Task Saffron Mid-Back with Back Cap - Dedicated Task Saffron Mid-Back with Back Cap - Multi Tilt Saffron Mid-Back with Back - Dedicated Task Saffron High Back - Dedicated Task Saffron High Back - Dedicated Task Saffron High Back - Multi Tilt Saffron High Back - Multi Tilt iCentric Mid-Back - Synchro Glide iCentric Mid-Back - Multi Tilt iCentric Mesh Back - Multi Tilt iCentric Mesh Back iCentric Mesh Back - Dedicated Task iCentric Mesh Back - Multi Tilt iCentric Mesh Back - Dedicated Task iCentric Mesh Back - Multi Tilt iCentric Mesh Back - Multi Tilt iCentric Mesh Back - Multi Tilt iCentric Mesh Back - Dedicated Task iCentric Mesh Back - Multi Tilt		•	Saffron R Tall-Back	SAFRTB1	\$399
Saffron 1 Back with Back Cap - Dedicated Task Saffron Mid-Back - Dedicated Task Saffron Mid-Back - Multi Tilt Saffron Mid-Back with Back Cap - Dedicated Task Saffron Mid-Back with Back Cap - Dedicated Task Saffron Mid-Back with Back Cap - Multi Tilt Saffron Mid-Back with Back Cap - Multi Tilt Saffron High Back - Dedicated Task Saffron High Back - Dedicated Task Saffron High Back - Multi Tilt Saffron High Back - Synchro Glide ICMBSG1 ICENTRIC Mid-Back - Multi Tilt ICHBMT1 ICHB		•	Safron R High Back	SAFRHB1	\$669
Task SAFIPBEDTT \$170 Saffron Mid-Back - Dedicated Task SAFMBDT1 \$371 Saffron Mid-Back - Multi Tilt SAFMBMT1 \$371 Saffron Mid-Back with Back Cap - Dedicated Task Saffron Mid-Back with Back Cap - Multi Tilt SAFMBPBCMT1 \$282 Saffron Mid-Back SAFMBPBCMT1 \$282 Saffron High Back - Dedicated Task SAFMBDT1 \$669 Saffron High Back - Multi Tilt SAFHBMT1 \$669 Saffron High Back - Synchro Glide ICMBSG1 \$471 iCentric Mid-Back - Multi Tilt ICMBMT1 \$471 iCentric Mid-Back - Knee Tilt ICMBMT1 \$471 iCentric Mid-Back - Multi Tilt ICMBMT1 \$471 iCentric Mesh Back - Multi Tilt ICMBMT1 \$497 iCentric Mesh Back - Multi Tilt ICMBSHBACK1 \$678 ecoCentric Mesh Back - Dedicated Task ECOMESHBACKDT21 \$532 ecoCentric Mesh Back - Boardroom ECOMESHBACKBR21 \$532		•		SAFIDT1	\$198
Saffron Mid-Back - Multi Tilt SaffmBMT1 Saffron Mid-Back with Back Cap - Dedicated Task Saffron Mid-Back with Back Cap - Dedicated Task Saffron Mid-Back with Back Cap - Multi Tilt SaffmBPBCMT1 SaffmBPBCMT1 SaffmBPBCMT1 SaffmBPBCMT1 SaffmBPBCMT1 SaffmBPBCMT1 SaffmBPBCMT1 SaffmBMT1 Saff		•		SAFIPBCDT1	\$170
Saffron Mid-Back with Back Cap - Dedicated Task Saffron Mid-Back with Back Cap - Saffron Mid-Back with Back Cap - Multi Tilt Saffron High Back - Dedicated Task Saffron High Back - Multi Tilt Saffron High Back - Multi Tilt iCentric Mid-Back - Synchro Glide iCentric Mid-Back - Multi Tilt iCentric Mid-Back - Multi Tilt iCentric Mid-Back - Multi Tilt iCentric High Back - Multi Tilt iCentric Mesh Back iCentric Mesh Back - Dedicated Task iCentric Mesh Back - Boardroom		•		SAFMBDT1	
Dedicated Task Saffron Mid-Back with Back Cap - Multi Tilt Saffron High Back - Dedicated Task Saffron High Back - Dedicated Task Saffron High Back - Multi Tilt iCentric Mid-Back - Synchro Glide iCentric Mid-Back - Multi Tilt iCentric Mid-Back - Multi Tilt iCentric Mid-Back - Multi Tilt iCentric High Back - Multi Tilt iCentric Mesh Back iCentric Mesh Back ceoCentric Mesh Back - Dedicated Task ecoCentric Mesh Back - Multi Tilt ecoMESHBACKDT21 S32 ecoCentric Mesh Back - Boardroom ECOMESHBACKBR21 S332				SAFMBMT1	\$371
with Back Cap - Multi Tilt \$282 • Saffron High Back - Dedicated Task \$AFHBDT1 \$669 • Saffron High Back - Multi Tilt \$AFHBMT1 \$669 • iCentric Mid-Back - Synchro Glide ICMBSG1 \$471 • iCentric Mid-Back - Mult Tilt ICMBMT1 \$471 • iCentric Mid-Back - Knee Tilt ICMBKT1 \$471 • iCentric High Back - Multi Tilt ICMBMT1 \$471 • iCentric High Back - Multi Tilt ICMBMT1 \$497 • iCentric Mesh Back ICMESHBACK1 \$678 • ecoCentric Mesh Back - Dedicated Task ECOMESHBACKDT21 \$532 • ecoCentric Mesh Back - Boardroom ECOMESHBACKBR21 \$532		•	Dedicated Task	SAFMBPBCDT1	\$282
Saffron High Back - Multi Tilt SAFHBMT1 \$669 iCentric Mid-Back - Synchro Glide ICMBSG1 \$471 iCentric Mid-Back - Mult Tilt ICMBMT1 \$471 iCentric Mid-Back - Knee Tilt ICMBKT1 \$471 iCentric High Back - Multi Tilt ICHBMT1 \$497 iCentric Mesh Back ICMESHBACK1 \$678 ecoCentric Mesh Back - Dedicated Task ICMESHBACKDT21 \$532 ecoCentric Mesh Back - Multi Tilt ICMBSHBACKMT1 \$532 ecoCentric Mesh Back - Boardroom ICMESHBACKBR21 \$532		•	with Back Cap - Multi Tilt		
iCentric Mid-Back - Synchro Glide ICMBSG1 \$471 iCentric Mid-Back - Mult Tilt ICMBMT1 \$471 iCentric Mid-Back - Knee Tilt ICMBKT1 \$471 iCentric High Back - Multi Tilt ICHBMT1 \$497 iCentric Mesh Back ICMESHBACK1 \$678 ecoCentric Mesh Back - Dedicated Task ICMESHBACKDT21 \$532 ecoCentric Mesh Back - Multi Tilt ICMESHBACKMT1 \$532 ecoCentric Mesh Back - Boardroom ICMESHBACKBR21 \$532		٠			1
iCentric Mid-Back - Mult Tilt ICMBMT1 \$471 iCentric Mid-Back - Knee Tilt ICMBKT1 \$471 iCentric High Back - Multi Tilt ICHBMT1 \$497 iCentric Mesh Back ICMESHBACK1 \$678 ecoCentric Mesh Back - Dedicated Task ICMESHBACKDT21 \$532 ecoCentric Mesh Back - Multi Tilt ICMESHBACKMT1 \$532 ecoCentric Mesh Back - Boardroom ICMESHBACKBR21 \$532		•		4	
iCentric Mid-Back - Knee Tilt ICMBKT1 \$471 iCentric High Back - Multi Tilt ICHBMT1 \$497 iCentric Mesh Back ICMESHBACK1 \$678 ecoCentric Mesh Back - Dedicated Task ICMESHBACKDT21 \$532 ecoCentric Mesh Back - Multi Tilt ICMESHBACKMT1 \$532 ecoCentric Mesh Back - Boardroom ICMESHBACKBR21 \$532					T
iCentric High Back - Multi Tilt ICHBMT1 \$497 iCentric Mesh Back ICMESHBACK1 \$678 ecoCentric Mesh Back - Dedicated Task ECOMESHBACKDT21 \$532 ecoCentric Mesh Back - Multi Tilt ECOMESHBACKMT1 \$532 ecoCentric Mesh Back - Boardroom ECOMESHBACKBR21 \$532		•		-	
 iCentric Mesh Back ecoCentric Mesh Back - Dedicated Task ecoCentric Mesh Back - Dedicated Task ecoCentric Mesh Back - Multi Tilt ecoCentric Mesh Back - Boardroom ECOMESHBACKBR21 \$532 		٠		_	
ecoCentric Mesh Back - Dedicated Task		•			
 ecoCentric Mesh Back - Multi Tilt ecoCentric Mesh Back - Boardroom ECOMESHBACKMT1 \$532 \$532 					
ecoCentric Mesh Back - Boardroom					
		٠			
eCentric Executive Back - Synchro Glide		٠			1
		•	eCentric Executive Back - Synchro Glide	EEXECBACKSG1	\$985
eCentric Executive Back - Multi Tilt		•	eCentric Executive Back - Multi Tilt	EEXECBACKMT1	\$844

	BACKRESTS - GRADE ONE FABRIC	CODE	LIST PRICE
•	eCentric Executive Back - Multi Tilt /350	EEXECBACKMT1	\$844
•	eCentric Executive Back - Heavy Duty	EECECBACKHD1	\$844
•	airCentric Back - Synchro Glide	AIRBACKSG1	\$511
•	airCentric Back - Multi Tilt	AIRBACKMT1	\$511
	airCentric Back - Knee Tilt	AIRBACKKT1	\$511
	airCentric Back - Boardroom	AIRBACCKBR1	\$511
	airCentric Back Controlled Motion	AIRBACKCM	\$511
	airCentric 2 Back - Synchro Glide	AIRBACK2SG1	\$511
	airCentric 2 Back - Multi Tilt	AIRBACK2MT1	\$511
•	airCentric 2 Back - Knee Tilt	AIRBACK2KT1	\$511
	airCentric 2 Back - Boardroom	AIRBACCK2BR1	\$511
	airCentric 2 Back Controlled Motion	AIRBACK2CM	\$511
•	airCentric 25 Back - Synchro Glide	AIRBACK2SSG1	\$511
•	airCentric 2S Back - Synchro Glide	AIRBACK2SMT1	\$511
•	airCentric 25 Back - Midit Tilt	AIRBACK2SKT1	\$511
•	airCentric 2S Back - Boardroom	AIRBACCK2SBR1	\$511
•	airCentric 25 Back Controlled Motion	AIRBACK2SCM	\$511
•	tCentric Hybrid Back - Accent	TBACKACCENT1	\$587
	tCentric Hybrid Back - Synchro Glide	TBACKSG1	\$587
•	tCentric Hybrid Back - Multi Tilt	TBACKMT1	\$587
	tCentric Hybrid Back - Boardroom	TBACKBR1	\$587
	tCentric Hybrid Back - Counter Height	TBACKCH1	\$587
	tCentric Light Grey Back – Synchro Glide	TBACKSG1LG	\$667
•	tCentric Light Grey Back - Controlled Motion	TBACKCMLG	\$667
•	tCentric Midnight Black Back - Controlled Motion	TBACKCM	\$587
•	myCentric Back - Synchro Glide	MYBACKSG1	\$756
•	myCentric Back - Multi Tilt	MYBACKMT1	\$756
•	myCentric Back - Knee Tilt	MYBACKKT1	\$756
•	myCentric Mid-Back - Synchro Glide	MYMBACKSG1	\$700
	myCentric Mid-Back - Multi Tilt	MYMBACKMT1	\$700
	mvCentric Mid-Back - Knee Tilt	MYMBACKKT1	\$700
•	ergoForce Mid-Back - Dedicated Task	EFMBACKDT1	\$385
•	ergoForce Mid-Back - Synchro Glide	EFMBACKSG1	\$385
•	ergoForce Mid-Back - Multi Tilt	EFMBACKMT1	\$385
	ergoForce Mid-Back - Multi Tilt/24	EFMBACKMT1	\$385
•	ergoForce Mid-Back - Multi Tilt/350	EFMBACKMT1	\$385
	ergoForce High Back - Dedicated Task	EFHBACKDT1	\$721
•	ergoForce High Back - Synchro Glide	EFHBACKSG1	\$721
	ergoForce High Back - Multi Tilt	EFHBACKMT1	\$721
	24Centric Back - Multi Tilt	24BACKMT1	\$844
	e500 Backrest	F500B	\$943
•	geoCentric Stacker Back	GEOSTACKBACK1	\$137
•	iCentric Stacker Back	ICSTACKBACK1	\$147
•	iCentric Stacker Back with Back Cap	ICSTACKBACKPBC1	\$146
•	iCentric Mesh Guest Back	ICMESHBACK1	\$665
•	ecoCentric Stacker Back	FACOBACK1	\$81
	CCOCCITITIC STACKET DACK	LACODACKI	\$384

LIST PRICE	BACKRESTS - GRADE ONE FABRIC	CODE	LIST PRICE
F.	3 in 1 Sit Stand Back	3IN1BACK1	\$85
<u> [</u>	3 in 1 Sit Stand High Back	3IN1HBACK1	\$166
	1000 Upholstered Back	1000B	\$198
	2000 Back with Bar (DT, MT)	2000B	\$371
	1000 Upholstered Back with Back Cap	1000PBC	\$198
	2000 Upholstered Back with Back Cap	2000PBC	\$371



Parts

LIST PRICE	BACK BARS/TUBES	CODE	LIST PRICE
Ē	APT Back Bar	ABB	\$137
<u> </u>	Standard Back Bar	SBB	\$62
	Chrome Tube Back Bar	СТВВ	\$92
	Back Height Adjustment Knob	BHK	\$11
	Back Bar Seat Wedge	BBSW	\$11
	2" longer back bar	2BB	\$136

PRICE	CONTROL MECHANISMS	CODE	LIST PRICE
	e500 Mechanism	E500MECH	\$985
IST	Controlled Motion Mechanism	CM	\$492
	24 Hour Multi Tilt Mechanism	24MT	\$748
	Plus Size Multi Tilt Mechanism	350MT	\$748
	Accent Mechanism	ACCENT	\$207
	APT Mechanism	APT	\$137
	Boardroom Mechanism	ICBR	\$235
	iCentric Mesh Executive Boardroom Mech	IMKTB	\$265
	KT Mechanism	ICKT	\$637
	KT Mechanism without seat slider	ergoKT	\$637
	Multi Tilt 2 Mechanism	MT	\$477
	Saffron Boardroom Mechanism	BR	\$207
	Grey Boardroom Mechanism	BRG	\$270
	Saffron KT Mechanism	SAFKT	\$637
	Tilt Mechanism,	TILT	\$303
	Tilt 2 Mechanism	TILT2	\$303
	Saffron MT Mechanism	SAFMT	\$418
	Standard Mechanism (tube)	STDTB	\$418
	Synchro Glide Mechanism	SG	\$520
	Light Grey Synchro Glide Mechanism	SGG	\$537
	Synchro Mechanism	ICSYN	\$624
	Task Intensive Mechanism	TI	\$748

PRICE	BACK, SEAT AND HEADREST COVERS	CODE	LIST PRICE
	Adjustable Headrest Cover	AHRC	\$82
IST	Extra High Back Cover (19"w x 25"h)	3000XTBBC	\$280
	Extra High Back Cover (19"w x 34"h)	4000BC	\$319
	Extra Large Seat Cover (22"w x 21"d)	XPSSC	\$243
	Extra Long Seat Cover (20"w x 21"d)	XLSSC	\$243
	Extra Small Seat Cover (17 ½"w x 15 ½"d)	XSSSC	\$160
	High Back Cover (19"w x 25"h)	3000BC	\$280
	Large (2000) Seat Cover (20"w x 19"d)	2000SC	\$160
	Low Back Cover (15 ½" x 13 ½"h)	1000BC	\$280
	Mid-Back Cover (17" x 19"h)	2000BC	\$199
	Plus Size Seat Cover (22"w x 19"d)	3000SC	\$243
	Small (1000) Seat Cover	1000SC	\$160
	Tall-Back Cover (17" x 21"h)	3000TBBC	\$280

LIST PRICE	ADJUSTABLE HEADRESTS	CODE	LIST PRICE
	Adjustable Headrest	AHR	\$466
	24Centric Adjustable Headrest	24AHR	\$466
	Light Grey Adjustable Headrest	AHRG	\$506

	SEATS - GRADE ONE FABRIC	CODE	LIST PRICE
	e500 Small Seat (20"w x 19"d)	E500SS	\$479
	e500 Seat (22"w x 19"d)	E500LS	\$525
	e500 Plus Seat (24"w x 21"d)	E500XPS	\$570
	16" Upholstered Stool Seat	16UPHSS	\$160
	24Centric Large Seat	24CPS	\$511
	24Centric Small Seat	24CSS	\$417
	24Centric Standard Seat	24CSTD	\$464
	24Centric Extra Wide Seat	24CXW	\$511
	Small Heavy Duty Seat (24"w x 19"d)	SSHD	\$600
	Plus Size Seat (24"w x 21"d)	LSHD	\$600
	Extra Large Seat (22"w x 21"d)	XPS	\$437
	Extra Long Seat (20"w x 21"d)	XLS	\$437
	Extra Small Seat (17 ½"w x 15 ½"d)	XSS	\$303
	geoCentric Bariatric Stacker	geoBSTAST	\$189
	geoCentric Stacker	STAST	\$148
	iCentric Mesh Guest Seat	IMGS	\$272
	Large (2000) Seat (20"w x 19"d)	2000/LS	\$370
	Plus Size (3000) Seat (22"w x 19"d)	3000	\$401
	Small (1000) Seat (18 ½"w x 17"d)	1000	\$303
	tCentric Midnight Black Mesh Seat	TMBMS	\$607
	tCentric Midnight Black Mesh Seat, Small	TMBMSS	\$607
	tCentric Midnight Black Mesh Seat, Extra Long	TMBMXLS	\$671
•	tCentric Light Grey Mesh Seat	TLGMS	\$686
	tCentric Light Grey Mesh Seat, Small	TLGMSS	\$647
	tCentric Light Grey Mesh Seat, Extra Long	TLGMXLS	\$712
	tCentric Midnight Black Airless Cushion Tech (Pair)	TMBACT	\$170
	tCentric Light Grey Airless Cushions Tech (Pair)	TLGACT	\$188
	Upholstered Sit Stand Seat	UPHSSST	\$257
	16" Upholstered Stool Seat	16UPHSS	\$160
	3-In-1 Stand Seat	3IN1SEAT	\$303
•	Large (2000) Upholstered Seat	2000	\$370
	Large PU Seat	LPUS	\$281
	Small (1000) Upholstered Seat	1000	\$303
	1000 Small Seat & Shroud	1000S	\$303
	1000 Small Seat with EA & Shroud	1000SEA	\$303
	2000 Large Seat & Shroud	2000\$	\$370
	2000 Large Seat with EA & Shroud	2000SEA	\$370
	3000 Plus Seat & Shroud	3000S	\$401
	3000 Plus Seat with EA & Shroud	3000SEA	\$401
•	Extra Long Seat(20W x 21D) & Shroud	XLSS	\$437
•	Extra Long Seat(20W x 21D) with EA & Shroud	XLSSEA	\$437
	Extra Deep Seat(22W x 21D) & Shroud	XPSS	\$437
•	Extra Deep Seat(22W x 21D) with EA & Shroud	XPSSEA	\$437
	1000 Small Seat & Cardboard Cover	1000C	\$303
	1000 Small Seat with EA & Cardboard Cover	1000CEA	\$303
	2000 Large Seat & Cardboard Cover	2000C	\$370
	2000 Large Seat with EA & Cardboard Cover	2000CEA	\$370
	3000 Plus Seat & Cardboard Cover	3000C	\$401
	3000 Plus Seat with EA & Cardboard Cover	3000CEA	\$401
•	Extra Long Seat(20W x 21D) & Cardboard Cover	XLSC	\$437
•	Extra Long Seat(20W x 21D) with EA & Cardboard Cover	XLSCEA	\$437
•	Extra Deep Seat(22W x 21D) & Cardboard Cover	XPSC	\$437
	Extra Deep Seat(22W x 21D) with EA &	XPSCEA	\$437

Parts

PRICE	BASES AND FOOTRESTS	CODE	LIST PRICE
4	• e500 Base	E500BASE	\$523
LIST	22" Chrome Base	22CHFR	\$280
	22" Black Base	22BLKFR	\$269
	24" Chrome Base	24CHFR	\$355
	24" Glass Reinforced Nylon Base	24NB	\$123
	25" Glass Reinforced Nylon High Profile Base	25HP	\$170
	26" Glass Reinforced Nylon Base	26NB	\$182
	26" Polished Aluminum Base	26PB	\$408
	26" Polished Aluminum Mid Profile Base	PMB	\$408
	27" Hercules Glass Reinforced Nylon Base	27HERB	\$418
	26" Glass Reinforced Nylon Mid-Profile Base	26MP	\$169
	Light Grey 26" Glass Reinforced Nylon High Profile Base	26HP2G	\$202
	27" BART Base	27BART	\$540
	Jury Base	JURY1	\$269
	Jury Base Without Cover	JURY2	\$219
	Jury Base Cover Only	JURYCOVER	\$51
	Scooter Base	SB	\$152
	20" diameter height adjustable footring.	20FR	\$198
	20" diameter ergoCentric height adjustable footring.	ERGOFR	\$257

LIST PRICE	GLIDES	CODE	LIST PRICE
	• 1 ¼" Glide (each)	1G	\$11
	1/2" (flat) Glide (each)	HG	\$10
	• 2 ¼" Glide (each)	2G	\$11
	Stacker Glide (each)	STACKGL	\$6

PRICE	ADDITIONAL OPTIONS	CODE	LIST PRICE
LIST PF	Leg Rest Cushion	LRCUSH	\$305
	Scotch Guarding	SGU	\$106
	Upholstered Sit Stand Seat	UPHSSST	\$278
	Class 100 clean room package	CRPACK	\$141

LIST PRICE	ARM PARTS	CODE	LIST PRICE
	Adjustable T-Arm (dial) Bracket (each)	ATBR	\$100
2	2" higher Arm Bracket (each)	2ABR	\$151
ы	4 " Adjustable T-Arm Bracket (each)	4ABR	\$107
	Width Bracket and Plate (each)	W	\$19
	Swing Away Adjustable T-Arm Bracket (each)	SWBR	\$138
	T-Arm Bracket (each)	TABR	\$57
	Tri Knob (each)	TK	\$6
	Adjustable Loop Arm PU (each)	ALPU	\$145
	Allan Key (each)	AK	\$4
	Oval Upholstered Arm Pad Black Destiny (each)	OVAL	\$55
	Oval Upholstered Arm Pad Fabric (each)	OVALF	\$55
	Oval Upholstered Arm Pad Leather (each)	OVALL	\$141
	Lateral Arm Assembly (each)	LT	\$246
	Loop Arm PU (each)	LOPU	\$112
	Oval Tube PU Arm Pad (each)	OTPU	\$97
	Oval Tube PU Short Arm Pad (each)	OTPUSH	\$97
	tCentric Arm Pad Small (each)	TCAPSL	\$97
	tCentric Arm Pad Standard (each)	TCAPST	\$97
	Swivel System with Pad (each)	SWSPD	\$198
	4ATA Bracket	4ABR	\$107

. PRICE	CASTERS	CODE	LIST PRICE
	e500 Caster	E500CASTER	\$76
IST	Silver Accent Caster (each)	CAC	\$23
	Dual Wheel Nylon Caster (each)	NC	\$11
	Dual Wheel Urethane Caster (each)	UC	\$21
	Heavy Duty Grey Single Wheel Caster (each)	FSW	\$32
	Lock-off Caster (each)	LOF	\$32
	Lock-on Caster (each)	LON	\$53
	Manual Lock Caster (each)	MAN	\$32
	Nylon Caster 2 (each)	NC2	\$11
	Nylon Caster 2 (each)	GNC2	\$11
	Single Wheel Nylon Caster (each)	SW	\$31
	Single Wheel Urethane Caster (each)	SWU	\$32
	Urethane Caster 2 (each)	UC2	\$21
	Urethane Casters 2 (each)	GUC2	\$20
	 Zero Dual Wheel Urethane Casters (each) 	ZC	\$60
	2" Neoprene Caster (each)	OMC	\$51
	3" Neoprene Caster (each)	OMU	\$66
	Nylon Stacker Caster (each)	NSC	\$24
	Urethane Stacker Caster (each)	USC	\$28

IST PRICE	PNEUMATIC LIFTS	CODE	LIST PRICE
	• e500 Lift	E500LIFT	\$307
2	3 Piece Pneumatic Cover	COVERCAN	\$16
ы	Lift Off	LIFTOFF	\$175
	80mm Pneumatic Lift	80mm	\$181
	100mm Pneumatic Lift	100mm	\$181
	125mm Pneumatic Lift	125mm	\$181
	140mm Pneumatic Lift	140mm	\$181
	157mm Pneumatic Lift	157mm	\$202
	200mm Pneumatic Lift	200mm	\$222
	267mm Pneumatic Lift	267mm	\$233
	80mm Heavy Duty Pneumatic Lift	80mmHD	\$264
	 100mm Heavy Duty Pneumatic Lift 	100mmHD	\$264
	125mm Heavy Duty Pneumatic Lift	125mmHD	\$264
	140mm Heavy Duty Pneumatic Lift	140mmHD	\$264
	 100mm Super Heavy Duty (500lb) 	100mmSHD	\$317
	80mm Pneumatic Lift Grey	G80mm	\$181
	100mm Pneumatic Lift Grey	G100mm	\$181
	125mm Pneumatic Lift Grey	G125mm	\$181
	140mm Pneumatic Lift Grey	G140mm	\$181
	157mm Pneumatic Lift Grey	G157mm	\$202
	200mm Pneumatic Lift Grey	G200mm	\$222
	125mmLT Pneumatic Lift Grey	G125mmLT	\$181
	 140mm Non-rotating Pneumatic Lift 	140mmNR	\$649
	100 mm Chrome Pneumatic Lift	100mmCH	\$218
	125 mm Chrome Pneumatic Lift	125mmCH	\$218
	125 mm Chrome Pneumatic Lite Lift	125MMCHLT	\$218
	140 mm Chrome Pneumatic Lift	140MMCH	\$218
	157 mm Chrome Pneumatic Lift	157MMCH	\$228
	200 mm Chrome Pneumatic Lift	200MMCH	\$249
	267 mm Chrome Pneumatic Lift	267MMCH	\$290
	200mm Pneumatic Knurled	200MMPK	\$251
	Knurled Lift Collar	KNCOLL	\$9
	140mm non-rotating pneumatic	140MMNR	\$649

LIST PRICE	FRAMES	CODE	LIST PRICE
	iCentric Mesh Guest Frame	IMGFRA	\$483
	iCentric Mesh Guest Frame without arms	IMGFRNA	\$412
	Weighted Frame 55 lbs	SCWF1	\$131
	Weighted Frame 65 lbs	SCWF2	\$212
	Weighted Frame 75 lbs	SCWF3	\$338

